Co-factor analysis of citation networks^{*}

Alex Hayes[†]

Department of Statistics, University of Wisconsin-Madison and Karl Rohe

Department of Statistics, University of Wisconsin-Madison

October 3, 2024

Abstract

One compelling use of citation networks is to characterize papers by their relationships to the surrounding literature. We propose a method to characterize papers by embedding them into two distinct "co-factor" spaces: one describing how papers send citations, and the other describing how papers receive citations. This approach presents several challenges. First, older documents cannot cite newer documents, and thus it is not clear that co-factors are even identifiable. We resolve this challenge by developing a co-factor model for asymmetric adjacency matrices with missing lower triangles and showing that identification is possible. We then frame estimation as a matrix completion problem and develop a specialized implementation of matrix completion because prior implementations are memory bound in our setting. Simulations show that our estimator has promising finite sample properties, and that naive approaches fail to recover latent co-factor structure. We leverage our estimator to investigate 255,780 papers published in statistics journals from 1898 to 2024, resulting in the most comprehensive topic model of the statistics literature to date. We find interpretable co-factors corresponding to many statistical subfields, including time series, variable selection, spatial methods, graphical models, GLM(M)s, causal inference, multiple testing, quantile regression, semiparametrics, dimension reduction, and several more.

Keywords: co-factor models, spectral network analysis, matrix completion, missing data, stochastic blockmodels

^{*}The Version of Record of this manuscript has been published and is available in the Journal of Computational Graphics and Statistics at http://www.tandfonline.com/10.1080/10618600.2024.2394464.

[†]This project was supported by the NSF under Grant DMS-1916378; NSF under Grant DMS-1612456; and the ARO under Grant W911NF-15-1-0423.

1 Introduction

Suppose we have a collection of written documents, and these documents cite each other. For example, the documents might be academic papers, judicial opinions, or patents, among other possibilities. One useful way to understand individual documents in the collection, and the collection as a whole, is to find documents that cite, and are cited, in similar ways. These documents are likely to be about the same subject, and can thus reveal information about important topics in the corpus.

We develop a network-based approach to understanding the structure in citation corpora, called CitationImpute. CitationImpute begins by representing a corpus as a network, where each document corresponds to a node, and citations between documents correspond to directed edges. Then, it uses a spectral factorization technique to embed each document into two distinct latent spaces, one characterizing how papers cite, and the other characterizing how papers get cited.

Unlike prior approaches to citation analysis, CitationImpute models citations from older documents to newer documents as structurally missing. As a consequence, our algorithm must estimate singular subspaces via matrix completion methods. Existing matrix completion methods are computationally prohibitive in this setting, so we develop a singular subspace estimator with reasonable time and space complexity.

After estimating singular subspaces, CitationImpute uses varimax rotation to identify latent factors in the network (as opposed to k-means, or k-medians clustering). This allows each document to have a weighted membership in each cluster. The overall procedure can be understood intuitively in the context of stochastic blockmodels, but is appropriate for a much broader class of low-rank network models.

We validate the new procedure with a simulation study, finding that the new estimator recovers latent factors under a partially observed stochastic blockmodel. Finally, we analyze 255,780 statistics papers and 2.2 million citations published in journals on statistics and probability, producing a comprehensive breakdown of topics in the statistics literature. We present the keywords most associated with these topics in Table 1 (factors describing how papers get cited) and Table 2 (factors describing how papers cite).

CitationImpute is related to several lines of extant work, most notably empirical investigations of the academic statistics literature. Selby (2020) and Stigler (1994) consider relationships between statistics papers and the larger academic literature, with Selby (2020) reviewing approaches to community detection in networks and suggesting a number of diagnostic techniques for assessing model fit. Ji et al. (2022), an expansion of Ji and Jin (2016), considers a dataset with about a third as many papers as our own, and investigates undirected (and dynamic) networks of academic authors based on co-authorship and co-citation. Ji et al. (2022) estimates researcher interests by embedding researchers into a three-dimensional latent space. In contrast, we model the topics of individual manuscripts, and co-embed manuscripts into much more detailed thirty-dimensional "sending" and "receiving" latent spaces. Rohe and Zeng (2023) co-factor a directed network of journal-journal citation counts using varimax factor analysis, but aggregates citations over time and thus avoids the chronological missingness we consider here.

Factor Name	Top words	ID
non-convex penalties	selection, variable, penalized, oracle, lasso, nonconcave	y01
feature screening	screening, dimensional, ultrahigh, feature, independence, high	y02
bayesian model selection	bayesian, models, complexity, disease, model, fit	y03
post-selection inference	high, dimensional, lasso, regression, confidence, dantzig	y04
survival analysis	survival, censored, hazards, proportional, cox, regression	y05
information criteria	model, clustering, mixture, selection, dimension, mixtures	y06
causal inference	propensity, causal, score, observational, treatment, effects	y07
multiple testing	false, discovery, multiple, rate, testing, controlling	y08
graphical models	graphical, covariance, estimation, sparse, lasso, high	y09
bayesian non-parametrics	dirichlet, bayesian, nonparametric, mixture, mixtures, priors	y10
supervised dimension reduction	dimension, reduction, regression, sliced, inverse, sufficient	y11
LASSO (optimization)	lasso, regularization, coordinate, descent, selection, via	y12
LASSO (classic)	lasso, selection, shrinkage, regression, via, longitudinal	y13
kriging	spatial, gaussian, datasets, covariance, large, temporal	y14
empirical likelihood	empirical, likelihood, confidence, ratio, intervals, regions	y15
GLM(M)s	longitudinal, data, generalized, models, estimating, binary	y16
functional data	functional, regression, principal, data, linear, longitudinal	y17
skew normals	skew, normal, distributions, multivariate, distribution, t	y18
quantile regression	quantile, regression, quantiles, censored, median, estimation	y19
bayesian model selection	bayesian, selection, variable, bayes, priors, prior	y20
missing data	missing, imputation, data, longitudinal, nonignorable, nonresponse	y21
adaptive clinical trials	trials, clinical, adaptive, sequential, group, multiple	y22
splines + random effects	models, mixed, splines, smoothing, longitudinal, regression	y23
multivariate analysis	covariance, matrices, high, dimensional, large, matrix	y24
MCMC	monte, carlo, markov, metropolis, chain, bayesian	y25
single index models	coefficient, varying, models, index, single, partially	y26
causal semiparametrics	missing, semiparametric, regression, sampling, data, estimation	y27
individual/optimal treatment	treatment, regimes, individualized, learning, optimal, estimating	y28
RIDGE	ridge, regression, biased, linear, estimators, estimator	y29
cure models	cure, survival, censored, rate, mixture, hazards	y30

Table 1: Keywords for Y (incoming citation) factors

Methodologically, CitationImpute is an extension of the varimax rotation technique studied in Rohe and Zeng (2023), and is closely related to co-clustering methods (Rohe et al., 2016; Choi and Wolfe, 2014; Choi, 2017), as well as clustering methods for bipartite networks (Larremore et al., 2014; Razaee et al., 2019; Yen and Larremore, 2020), some of which can be extended to handle missing data (Zhao et al., 2022; Peixoto, 2018). While there is a large literature on network clustering with missing data, these techniques cannot be used for co-factoring and co-clustering. Nonetheless, some techniques similarly leverage nuclear norm penalized singular subspace estimation to handle missing edges (Chen et al., 2014; Vinayak et al., 2014; Li et al., 2020). There have also been some efforts to incorporate topic structure into preferential attachment models (Pollner et al., 2006; Hajek and Sankagiri, 2019), bridging the gap between mixture modelling and more traditional bibliometric analysis (Price, 1976).

Finally, our work is related to the general matrix completion literature, in particular nuclear norm penalization approaches for estimating partially observed matrices (Kim and Choi, 2013; Gu et al., 2014; Klopp, 2014; Cui et al., 2015; Hosono et al., 2016; Gu et al., 2017; Zhang and Ng, 2019; Yang et al., 2022; Shamir and Shalev-Shwartz, 2014; Bhojanapalli and Jain, 2014; Cho et al., 2019; Mazumder et al., 2010). While this literature has recently made impressive inroads regarding the consistency of nuclear-norm regularization for spectral recovery in deterministic and non-uniform sampling settings (Foucart et al., 2021; Zhu et al.,

2022), we are unaware of consistency results for the upper triangular observation pattern present in citation data, and thus validate our approach with simulations.

Notation

Let $\mathbf{u}_i(A), \mathbf{\lambda}_i(A), \mathbf{v}_i(A)$ be functions that return the i^{th} left singular vector, singular value, and right singular vector of a matrix A, respectively. Similarly, define $\mathbf{\lambda}_i^2(A) = (\mathbf{\lambda}_i(A))^2$. We use $\langle \cdot, \cdot \rangle$ to denote the Frobenius inner product and $\|\cdot\|_F$ the Frobenius norm. Let A_i denote the i^{th} row of a matrix A and $A_{\cdot j}$ denote the j^{th} column. For a partially observed matrix A, let Ω_A be the set $\{(i, j) : A_{ij} \text{ is observed}\}$ and $\tilde{\Omega}_A$ be the set $\{(i, j) : A_{ij} \text{ is observed and non-zero}\}$; when A is clear from context we will omit the subscript A. By Y_A (Y when the context is clear) we denote the binary matrix such that Y_{ij} is one when $(i, j) \in \Omega_A$ and zero otherwise. \odot indicates elementwise multiplication between two matrices with the same dimensions. We use $P_{\Omega_A}(B) = B \odot Y_A$ to denote the projection of a matrix B onto observed support of another matrix A, and $P_{\Omega_A}^{\perp}(B) = B \odot (1 - Y_A)$. Let $P_\ell(A)$ denote the "clipping" projection that sets the first ℓ columns and the last ℓ rows of A all to zero. Finally, $g(n) = \mathcal{O}(f(n))$ means that $\lim_{n\to\infty} g(n)/f(n) \leq M$ for some constant M. All proofs are deferred to the Appendix.

2 Model

2.1 Co-factor model

We use the co-factor model of Rohe and Zeng (2023) as a model for latent similarities between documents. The co-factor model is a low-rank, distributionally agnostic generalization of the stochastic co-blockmodel (Holland et al., 1983; Rohe et al., 2016), and includes sub-models such as stochastic blockmodels, degree-corrected stochastic blockmodels (Karrer and Newman, 2011), (degree-corrected) mixed membership stochastic blockmodels (Airoldi et al., 2008; Jin et al., 2024), latent dirichlet allocation (Blei et al., 2003), and (generalized) random dot product graphs (Lyzinski et al., 2014), many of which are closely related to topic models (Gerlach et al., 2018).

In the co-factor model, each document *i* possesses two co-factors. One co-factor, $Z_i \in \mathbb{R}^k$, controls outgoing citations, or the topics that a paper is likely to cite, and the other co-factor, $Y_i \in \mathbb{R}^k$, controls incoming citations, or the topics that a paper is likely to be cited by. The co-factor structure of the model operationalizes the fundamental difference between citing and being cited. Mathematically, co-factor models are generalizations of factor models, and there are compelling reasons to model full co-factor structure: co-factor structure is theoretically necessary to capture key features of real world network data (Chanpuriya et al., 2020), an observation empirically verified by Rohe et al. (2016) and Qing and Wang (2022), among others.

Example 2.1. Consider Tibshirani (1996), which introduced LASSO regression. The LASSO paper builds upon a small body of statistical work on variable selection and resampling, but itself forms the basis for a large body of applied work, especially in genomics and biomedical settings. The directionality of citations is clear in the reference counts: Tibshirani (1996)

cites twenty papers, but is cited by tens of thousands of papers. If we do not distinguish between papers cited and citing papers, we might fail to distinguish between the genomics literature (incoming co-topic) and the variable selection literature (outgoing co-topic), as well as differing propensities to cite and to be cited.

In the co-factor model, conditional on the latent factors, each edge A_{ij} of the network is sampled independently from a distribution with expectation $\mathcal{A} \equiv \mathbb{E}(A \mid Z, B, Y) = ZBY^T \in \mathbb{R}$ where $B \in \mathbb{R}^{k \times k}$ is a mixing matrix that controls how the outgoing and incoming latent factors interact. In the citation setting, \mathcal{A} represents the similarities between documents in the latent topic space. B is a weighting matrix that describes how likely it is that a document i loading on outgoing factor $Z_{\cdot k}$ forms an edge to a document j loading on incoming factor $Y_{\cdot \ell}$. As the B-mediated similarity between the outgoing topic of document i and the incoming similarity of document j increases, (i.e. \mathcal{A}_{ij} gets larger), the probability of citation $i \to j$ goes up.

For the co-factor model to be identified, the co-factors Z and Y and the mixing matrix B must satisfy several assumptions: the mixing matrix B must be full rank, the rows of Z and Y must be independent and identically distributed (that is, $Z_1, Z_2, ..., Z_n$. must be i.i.d, and $Y_1, Y_2, ..., Y_n$. must be i.i.d.), and the distribution of the Z_i and Y_i . must be leptokurtic (i.e., skewed). Skewness is the key assumption for Z and Y to be identified. When Z and Y come from leptokurtic distributions, the co-factors Z and Y are identified up to sign-flips and permutations of the column order.

The co-factor model is similar in form to mixed membership stochastic blockmodels, and generalizes the mixed membership stochastic blockmodel (see the supplement of Rohe and Zeng (2023) for a precise characterization). Unlike mixed membership stochastic blockmodels, the rows of Z and Y do not need to normalized, and can take on negative values. In practice, the sign ambiguity of Z and Y can almost always be resolved by forcing the columns of Z and Y to be skew positive, in which case Z and Y typically consist of sparse, axis-aligned, positive values. The sparsity of Z and Y often enables substantive interpretations of the latent factors, as each node typically loads on a small number of factors.

2.2 Chronological observation mechanism

To specialize the co-factor model to the citation setting, we incorporate an observation mechanism.

Definition 2.1. Given a corpus of documents i = 1, ..., n published at times $T_1, ..., T_n$, the partially observed adjacency matrix is

$$A_{ij} = \begin{cases} 1 & \text{if } T_j \leq T_i \text{ and } i \text{ cites } j, \\ 0 & \text{if } T_j \leq T_i \text{ and } i \text{ does not cite } j, \text{ and} \\ \text{unobserved} & \text{if } T_j > T_i. \end{cases}$$
(2.1)

For convenience, we re-index the documents in order of publishing times, forcing $T_1 \ge ... \ge T_n$, such that T_1 is the most recent publishing time, and T_n is the earliest publishing time. Using this indexing scheme, the observed portion of the network is nearly upper triangular, but elements can occur in the lower triangle when $T_i = T_j$. Under the citation observation mechanism, citations from older papers to newer papers are missing. This is because the lack of citations from older papers to newer papers should be uninformative about the outgoing co-factor of the older paper and the incoming co-factor of the newer paper.

If we presume that the older paper definitively cites the newer paper, or definitively does not cite the newer paper, this will force the corresponding co-factors closer together or farther apart in the latent topic space. CitationImpute thus treats citations forward-in-time as missing rather than precisely observed zeroes or ones. This allows the estimation procedure to spectrally infer co-factors without introducing chronological artifacts.

Example 2.2. Consider Hoerl and Kennard (1970), which introduced RIDGE regression. Since the RIDGE paper was published long before the LASSO paper, Hoerl and Kennard (1970) does not cite Tibshirani (1996). But, since RIDGE regression and LASSO regression are closely related, it is plausible that the two papers are close to each other in outgoing topic space. The impossibility of citation forward-in-time is uninformative about the latent similarity between the two papers.

Remark 2.1. The chronological observation mechanism is only relevant if citations are directed relationships. If there is no semantic information contained in the direction of a citation, we can impute the lower triangle of A based on the upper triangle of A by setting $A_{ij} = A_{ji}$ for all missing edges.

Remark 2.2. In some settings, such as the scientific literature, documents might build on each other, with later documents iterating on past work. In a co-factor model, one could argue that this should be modeled as dependence amongst the latent factors. We are not aware of any approaches to handle such dependence, but believe they are an interesting topic for future work.

2.3 Statistical identification of latent co-factors

The chronological observation mechanism presents several challenges. First, it is unclear if the co-factors Z and Y are identified based on the information observed in the upper triangle of A.

In Proposition 2.1, we show that outgoing community memberships Z_i are identified for all but the very earliest documents, and that the incoming community memberships Y_i are identified for all but the most recent documents. Some co-factors are unidentified because the most recent documents have not been around long enough to possibly be cited by papers from all topics and because oldest documents were written too early to possibly cite papers from all topics.

More precisely, Proposition 2.1 states that if the conditional expectation of a citation network \mathcal{A} is rank k and the $\ell_z \times \ell_y$ submatrix in the top right of \mathcal{A} is rank k, it is possible to reconstruct all of \mathcal{A} except for the elements in the last ℓ_z rows and the elements in the first ℓ_y columns. Observing a full rank matrix M in the top right of \mathcal{A} ensures that no information is hidden in the lower triangle (see Figure 1).

The statement of Proposition 2.1 requires some additional notation. Let $\mathscr{R}_{n,k}$ be the set of rank k matrices contained in $\mathbb{R}^{n \times n}$. Imagine that $\mathcal{A}, \mathcal{B} \in \mathscr{R}_{n,k}$ are the conditional expectations

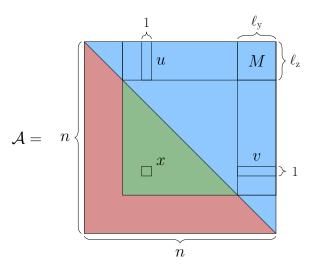


Figure 1: A decomposition of a conditional expectation matrix \mathcal{A} . Elements in the upper triangle are observed in the citation setting. We would like to recover elements of the lower triangle based on the information in the upper triangle. When rank $(\mathcal{A}) = \operatorname{rank}(\mathcal{M})$, a portion of the lower triangle is identified, but the left-most rows and bottom-most columns cannot be recovered.

of two semi-parametric factor models. $P_U(\mathcal{A})$ and $P_U(\mathcal{B})$ are projections of \mathcal{A} and \mathcal{B} onto the space of upper triangular matrices. $P_U(\mathcal{A})$ and $P_U(\mathcal{B})$ represent the conditional expectations of the observed portion of \mathcal{A} and \mathcal{B} , respectively.

Proposition 2.1. Let $\mathcal{A}, \mathcal{B} \in \mathscr{R}_{n,k}$. If $P_U(\mathcal{A}) = P_U(\mathcal{B})$ and there exist $\ell_z, \ell_y \in \{k, ..., n/2\}$ such that $M = \mathcal{A}_{[1:\ell_z,(n-\ell_y):n]}$ has rank k, then $\mathcal{A}_{ij} = \mathcal{B}_{ij}$ for all $i, j \in \mathbb{Z}$ satisfying $1 < i \leq (n-\ell_z)$ and $\ell_y < j \leq n$.

Remark 2.3. Proposition 2.1 can be understood constructively as approximating \mathcal{A} from $P_U(A)$ using the Nyström method (Drineas and Mahoney, 2005; Gittens and Mahoney, 2016). Because \mathcal{A} is rank k, the Nyström method has zero approximation error.

When the conditions of Proposition 2.1 are violated, it is possible that no elements in the lower triangle of \mathcal{A} are recoverable. That is, if M is rank k only for $\ell_z, \ell_y > n/2$, there is information hidden in the lower triangle of \mathcal{A} that is lost upon projecting onto the upper triangle. A concrete example where recovery is impossible is given by the following matrix \mathcal{A} , which has rank two. Let J_n denote an $n \times n$ matrix of ones and suppose

$$\mathcal{A} = \begin{bmatrix} a J_{n/2} & a J_{n/2} \\ b J_{n/2} & a J_{n/2} \end{bmatrix}.$$

Every element in the upper triangle of \mathcal{A} is a, and thus there is no way of estimating b when the lower triangle of \mathcal{A} is missing. \mathcal{A} corresponds to a two-block stochastic blockmodel where the first n/2 documents are in one block and the last n/2 documents are in a separate block. Because these blocks of documents do not overlap in time (here represented by node order) and they have asymmetric citation probabilities, all information about asymmetric citation probabilities is lost. However, if n is large and the rows and columns of \mathcal{A} are permuted according to the same random permutation, then there are $\ell_z, \ell_y \ll n/2$ that satisfies the conditions of Proposition 2.1 with high probability.

For balanced stochastic co-blockmodels, such as the one used in the simulation study, it is sufficient to take $\ell_z = \ell_y = 2k \log k$ to achieve identifiability with high probability. This demonstrates that identification with $\ell_z, \ell_y \ll n/2$ is reasonable in blockmodel-like settings.

Proposition 2.2. Suppose \mathcal{A} characterizes the expected adjacency matrix of the simulation test-bed model (Definition 4.2). Let $\ell_z = \ell_y = 2k \log k$ and let M be as defined in Proposition 2.1. Then $\mathbb{P}(\operatorname{rank}(M) = k) = 1 - 2n^{-1}$.

3 Spectral estimation

Spectral clustering typically proceeds in three steps. First, the network is represented as a matrix, often the adjacency matrix, but sometimes normalized or regularized versions of the graph Laplacian. Second, the leading singular vectors of this matrix are estimated, which associates each node in the graph with a point in Euclidean space. Lastly, these node embeddings are analyzed using standard methods for Euclidean data. While this estimation strategy may seem ad hoc, spectral estimators performs statistical inference under network models that are identified by their singular subspaces, a large class of models that includes stochastic blockmodels and many generalizations thereof (von Luxburg, 2007; Ji and Jin, 2016; Jin, 2015; Lei and Rinaldo, 2015; Rohe et al., 2016; Lyzinski et al., 2017; Athreya et al., 2015, 2018; Lyzinski et al., 2014; Priebe et al., 2019).

3.1 The algorithm

CitationImpute adapts the standard spectral estimation pipeline to the citation setting. The main difference is that we cannot estimate singular subspaces of the adjacency matrix using a singular value decomposition, due to missing data. Instead, CitationImpute uses the AdaptiveImpute algorithm of Cho et al. (2019), which is a self-tuning variant of the softImpute algorithm of Mazumder et al. (2010).

CitationImpute accepts as input a network adjacency matrix $A \in \mathbb{R}^{n \times n}$ where the lower triangle is assumed to be mostly missing, a desired number of co-factors $k \in \{2, ..., n\}$, and clipping parameters $\ell_z, \ell_y \in \{k, ..., n/2\}$. The algorithm then proceeds as follows.

- 1. Set all elements in the first ℓ_y columns of A and last ℓ_z rows of A to zero. This means that edges corresponding to the unidentified rows of Z and Y are ignored during estimation; see Proposition 2.1 for details.
- 2. Estimate the singular vectors and singular values of $A \approx \widehat{U}\widehat{D}\widehat{V}^T$ using AdaptiveImpute (Cho et al., 2019). In Section 3.2 we describe why a naive implementation is computationally infeasible, and in Section 3.3 we outline our computational contributions and a practical implementation of AdaptiveImpute for upper triangular data.
- 3. Compute the varimax rotations of \hat{U} and \hat{V} and construct rotated singular vector matrices \hat{Z}, \hat{B} and \hat{Y} , respectively. We briefly review varimax rotation in Section 3.4.

CitationImpute has several hyperparameters: the number of desired co-factors k, and the clipping parameters ℓ_z and ℓ_y . In simulations, we find that $\ell_z = \ell_y = n/10$ are good default values, but recommend applying domain knowledge as appropriate, and conducting a sensitivity analysis (see Section 5.2 for an example).

3.2 The computational problem

One contribution of this paper is a collection of algebraic identities (Propositions 3.1 and 3.2) that allow for an efficient implementation of AdaptiveImpute on citation matrices with hundreds of thousands of documents.

To understand why these identities are useful, we must disambiguate between two senses of sparsity. A matrix is *sparse* if most of its elements are zero. These matrices can be represented very efficiently on a computer by recording only the small number of non-zero elements and their indices. On the other hand, a matrix is *sparsely observed* if only a few of its entries are observed, regardless of the value of those entries. These two notations of sparsity are often conflated, and sparsely observed matrices are often represented as sparse matrices, where implicit zeroes are considered missing, and the observed zeroes must be explicitly tracked.

In the citation setting, the data matrix A, as defined in (2.1), is densely observed; at least half of the entries are defined by the data. However, in the portion of the network that is observed, the data is sparse, i.e., mostly zero-valued. Thus, the usual conflation of sparse and sparsely observed matrices leads to issues: there are n(n-1)/2 elements in the upper triangle of A that must be explicitly tracked even if they are zero. Using this representation, even moderately sized corpora cannot be held in memory on commodity hardware. Beyond memory considerations, adding approximately n(n-1)/2 explicit zeroes to a sparse matrix slows down matrix operations like matrix-vector multiplication.

This makes matrix completion algorithms infeasible in both time and space when using the naive sparse representation of A. Both AdaptiveImpute and softImpute rely on iterated singular value decompositions of a running low-rank approximation $\tilde{A}^{(t)}$ to A. In the typical setting where the number of nodes is n, the rank of the decomposition is k, and $n \gg k$, naively taking a singular value decomposition of $\tilde{A}^{(t)}$ has time complexity per iteration $\mathcal{O}(n^2 k)$. This high computational complexity constrains researchers to inference on networks with at most thousands of nodes.

We are able to reduce the both the time and space complexity of the matrix completion problem. The solution requires leveraging the fact that A is sparse, even if it is not sparsely observed. In particular, there is no need to explicitly track zeroes in the upper triangle of A, and A may be represented as a sparse matrix that records only non-zero elements of Aand zeroes in the lower triangle of A. Using this representation, with some algebraic tricks, all the operations necessary for AdaptiveImpute are computationally feasible. In brief, by representing $\tilde{A}^{(t)}$ as the sum of four carefully constructed matrices, we can reduce the naive time complexity from $\mathcal{O}(n^2 k)$ down to $\mathcal{O}(|\tilde{\Omega}| k + n k^2)$, where $|\tilde{\Omega}|$ is the number of observed non-zero elements of A. In real world datasets $|\tilde{\Omega}|$ represents the number of citations between documents, and empirical evidence suggests that each document in a citation network cites a fixed number of other documents, regardless of the overall size of the corpus. That is, $|\tilde{\Omega}|$ is $\mathcal{O}(n)$. Thus the effective per-iteration runtime reduces from $\mathcal{O}(n^2 k)$ to $\mathcal{O}(n k^2)$.

3.3 AdaptiveImpute

The AdaptiveImpute algorithm is similar to softImpute (Hastie et al., 2015), with two key differences. First, AdaptiveImpute initializes with a debiased singular value decomposition. Second, on each iteration, AdaptiveImpute adaptively varies the softImpute thresholding parameter. This procedure is defined in Algorithm 1, which is identical to the algorithm as defined in (Cho et al., 2019) but with some minor notation changes and the introduction of a maximum number of iterations T.

Algorithm 1: ADAPTIVEIMPUTE

Input: partially observed matrix $A \in \mathbb{R}^{n \times n}$, rank $k \in \{2, ..., n\}$, convergence tolerance $\varepsilon > 0$, and maximum allowable iterations $T \in \mathbb{Z}^+$. 1 $Z^{(1)} \leftarrow \text{AdaptiveInitialize}(A, k)$ 2 repeat 3 $\begin{vmatrix} \tilde{A}^{(t)} \leftarrow P_{\Omega}(A) + P_{\Omega}^{\perp}(Z^{(t)}) \\ \hat{V}_{i}^{(t)} \leftarrow \mathbf{v}_{i}(\tilde{A}^{(t)}) \text{ for } i = 1, ..., k$ 5 $\begin{vmatrix} \hat{U}_{i}^{(t)} \leftarrow \mathbf{u}_{i}(\tilde{A}^{(t)}) & \text{for } i = 1, ..., k \end{vmatrix}$ 6 $\begin{vmatrix} \tilde{\alpha}^{(t)} \leftarrow \frac{1}{n-k} \sum_{i=k+1}^{n} \lambda_{i}^{2}(\tilde{A}^{(t)}) \\ \hat{\lambda}_{i}^{(t)} \leftarrow \sqrt{\lambda_{i}^{2}(\tilde{A}^{(t)}) - \tilde{\alpha}^{(t)}} & \text{for } i = 1, ..., k \end{vmatrix}$ 8 $\begin{aligned} Z^{(t+1)} \leftarrow \sum_{i=1}^{k} \hat{\lambda}_{i}^{(t)} \hat{U}_{i}^{(t)} \hat{V}_{i}^{(t)T} \\ 9 & t \leftarrow t+1 \end{aligned}$ 10 until $\|Z^{(t+1)} - Z^{(t)}\|_{F}^{2}/\|Z^{(t+1)}\|_{F}^{2} < \varepsilon \text{ or } t \ge T$ 11 return $\hat{\lambda}_{i}^{(t)}, \hat{U}_{i}^{(t)}, \hat{V}_{i}^{(t)} \text{ for } i = 1, ..., k \end{aligned}$

The initializer is given by running Algorithm 3, which we defer to the appendix. If we compute $Z^{(1)}$ by taking a rank k singular value decomposition of $P_{\Omega}(A)$ and fix $\alpha^{(t)} = \lambda$ for all t (note that $\tilde{\alpha}^{(t)}$ is the data adaptive thresholding parameter), AdaptiveImpute reduces to softImpute. This implies that a naive implementation of AdaptiveImpute inherits the per-iteration time complexity of softImpute, which is $\mathcal{O}(|\Omega| k + n k^2)$, plus the cost of evaluating $\tilde{\alpha}^{(t)}$.

3.3.1 Feasible implementation

In practice, the runtime for each iteration of AdaptiveImpute and softImpute is dominated by the singular value decomposition, which is computed using an algorithm such as the implicitly restarted Lanczos bidiagonalization algorithm. The time complexity of this decomposition depends fundamentally on an underlying bidiagonalization subroutine (Algorithm 2), and the time complexity of the bidiagonalization subroutine in turn depends on cost of left and right matrix-multiplication of $\tilde{A}^{(t)}$ with an appropriately sized vector (Baglama and Reichel, 2005). When A is sparsely observed, $\tilde{A}^{(t)}$ can be expressed as a sparse matrix plus a low-rank matrix

$$\tilde{A}^{(t)} = \underbrace{P_{\Omega}(A - Z^{(t)})}_{\text{sparse}} + \underbrace{Z^{(t)}}_{\text{low-rank}}, \text{ sparsely observed setting}$$

and matrix-vector multiplication has time complexity $\mathcal{O}(|\Omega| k)$ for the sparse part and $\mathcal{O}(n k^2)$ for the low-rank part. In the citation setting, naively re-using this decomposition in the bidiagonalization subroutine is inefficient since $|\Omega| \approx n^2/2$.

However, a similar trick can improve the time complexity of multiplication with $\tilde{A}^{(t)}$: we can drop observed zeroes from consideration if we partition $\tilde{A}^{(t)}$ carefully. Since $P_{\tilde{\Omega}}(A) = P_{\Omega}(A)$, we can compute only on $\tilde{\Omega}$. Let $U = \{(i, j) : i < j\}$ denote the indices of the upper triangle of A and L denote the indices of the observed elements of A on the lower triangle, such that $\Omega = U \cup L$. Then

$$\begin{split} \tilde{A}^{(t)} &= P_{\Omega}(A) + P_{\Omega}^{\perp}(Z^{(t)}) & \text{citation setting} \\ &= P_{\Omega}(A) - P_{\Omega}(Z^{(t)}) + P_{\Omega}(Z^{(t)}) + P_{\Omega}^{\perp}(Z^{(t)}) \\ &= P_{\tilde{\Omega}}(A) - P_{\Omega}(Z^{(t)}) + Z^{(t)} \\ &= \underbrace{P_{\tilde{\Omega}}(A)}_{\text{sparse}} - \underbrace{P_{L}(Z^{(t)})}_{\text{sparse}} - \underbrace{P_{U}(Z^{(t)})}_{\text{low-rank until projection}} + \underbrace{Z^{(t)}}_{\text{low-rank}}. \end{split}$$

Efficient implementation strategies for matrix-vector multiplications with the sparse and low-rank terms are well known. This leaves the $P_U(Z^{(t)})$ term, which is low-rank until it is projected onto the upper triangle. There one can use the same implementation strategy as for the low-rank component, but summing over fewer indices.

Proposition 3.1. Let $Z^{(t)} \in \mathbb{R}^{n \times n}$ be a rank k matrix with singular value decomposition $Z^{(t)} = UDV^T$ and let $x \in \mathbb{R}^n$. Then

$$\left[P_U(Z^{(t)})\,x\right]_i = \langle U_{i\cdot}, \tilde{W}_i \rangle,$$

where $\tilde{W}_{ki} = \sum_{j=i+1}^{n} W_{kj}$ and $W_{j} = (DV^T)_{j} \cdot x_j$.

We defer the proof to the appendix. Proposition 3.1 is a straightforward result that suggests a computational scheme for evaluating the term $P_U(Z^{(t)}) x$. In particular, it suggests constructing W, then \tilde{W} , and then obtaining elements of $P_U(Z^{(t)}) x$ element by element. This procedure requires $\mathcal{O}(n k^2)$ flops as opposed to the $\mathcal{O}(n^2 k)$ flops of a naive implementation. The left-multiplication case is analogous.

The last requirement to implement AdaptiveImpute is a similarly efficient calculation of $\alpha^{(t)}$.

Proposition 3.2. Let $\tilde{A}^{(t)}, Z^{(t)}$ and $\alpha^{(t)}$ be as defined in Algorithm 1. Recall that $Z^{(t)}$ is a low-rank matrix of the form UDV^T with $U, V \in \mathbb{R}^{n \times k}$ orthonormal and $D \in \mathbb{R}^{k \times k}$ diagonal. Then

$$\alpha^{(t)} = \frac{1}{n-k} \left[\left\| P_{\tilde{\Omega}}(A) \right\|_{F}^{2} + \left\| Z^{(t)} \right\|_{F}^{2} - \left\| P_{L}\left(Z^{(t)} \right) \right\|_{F}^{2} - \left\| P_{U}\left(Z^{(t)} \right) \right\|_{F}^{2} - \sum_{i=1}^{k} \lambda_{i}^{2} \left(\tilde{A}^{(t)} \right) \right].$$

Additionally, define $U^{rq} \in \mathbb{R}^n$ and $V^{rq\Delta} \in \mathbb{R}^n$ such that

$$U_i^{rq} = U_{ir} U_{iq}, \quad and \quad V_i^{rq\triangle} = \sum_{j=i+1}^n (DV)_{rj}^T (DV)_{qj}^T \quad \forall i = 1, ..., n.$$

Then

$$\left\|P_U\left(Z^{(t)}\right)\right\|_F^2 = \sum_{r=1}^k \sum_{q=1}^k \left\langle U^{rq}, V^{rq\triangle} \right\rangle.$$

To understand the computational complexity of this expression we proceed term by term. First, consider the $\sum_{i=1}^{k} \lambda_i^2(\tilde{A}^{(t)})$ term. Each iteration of AdaptiveImpute computes a truncated singular value decomposition of $\tilde{A}^{(t)}$ of rank k before computing $\alpha^{(t)}$, so evaluating this term is a trivial $\mathcal{O}(k)$ summation since $\lambda_i(\tilde{A}^{(t)})$ is available for i = 1, ..., k. Next, observe that $\|P_{\tilde{\Omega}}(A)\|_F^2$ and $\|P_L(Z^{(t)})\|_F^2$ are collectively $\mathcal{O}(|\tilde{\Omega}| k)$. This leaves the terms $\|Z^{(t)}\|_F^2$ and $\|P_U(Z^{(t)})\|_F^2$, both of which can require $\mathcal{O}(n k^2)$ flops. As in Proposition 3.1, the idea is that evaluating $\|P_U(Z^{(t)})\|_F^2$ is essentially the same evaluating $\|Z^{(t)}\|_F^2$ case, modulo some care while indexing. The time complexity to compute $\alpha^{(t)}$ is then $\mathcal{O}(|\tilde{\Omega}| k + n k^2)$ flops. Using this scheme to evaluate $\alpha^{(t)}$, the overall time complexity of each iteration of AdaptiveImpute is $\mathcal{O}(|\tilde{\Omega}| k + n k^2)$.

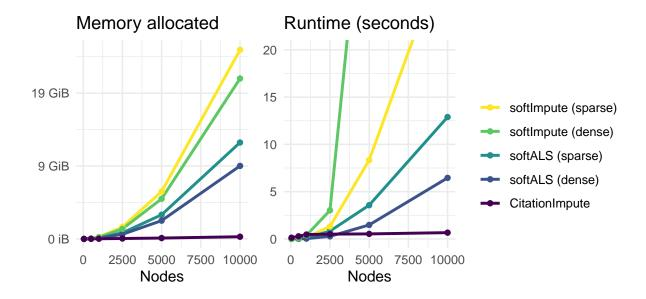


Figure 2: Comparison of memory and time complexity of CitationImpute with some existing options for low-rank matrix completion when applied our simulation test-bed model (Definition 4.2). Some run-times are truncated at 20 seconds in the right panel. Each estimator is iterative; we compare time and memory use for five iterations. Existing implementations for both sparse and dense data representations are memory bound and do not scale to networks with more than several thousand nodes. Our implementation, although un-optimized, uses less memory and is faster for large networks.

3.4 Varimax rotation

After obtaining an estimated singular value decomposition $A \approx \widehat{U}\widehat{D}\widehat{V}^T$ from AdaptiveImpute, CitationImpute varimax rotates the estimates to obtain latent factors for each node. Given an $n \times k$ matrix orthonormal matrix U, varimax rotation finds a $k \times k$ orthogonal matrix Rthat maximizes

$$v(R,U) = \sum_{\ell=1}^{k} \frac{1}{n} \sum_{i=1}^{n} \left([UR]_{i\ell}^{4} - \left(\frac{1}{n} \sum_{j=1}^{n} [UR]_{j\ell}^{2}\right)^{2} \right)$$

over the set of $k \times k$ orthonormal matrices. In particular, it compute \widehat{R}_U that maximizes $v(\cdot, \widehat{U})$ and \widehat{R}_V that maximizes $v(\cdot, \widehat{V})$ where \widehat{R}_U and \widehat{R}_V are $k \times k$ orthonormal matrices. Calculating these rotation matrices is a routine operation available in many statistical packages. After the rotation matrices \widehat{R}_U and \widehat{R}_V have been found, the latent factors are estimated as

$$\widehat{Z} = \sqrt{n}\widehat{U}R_{\widehat{U}}, \quad \widehat{Y} = \sqrt{n}\widehat{V}R_{\widehat{V}}, \quad \text{and} \quad \widehat{B} = R_{\widehat{U}}^T\widehat{D}R_{\widehat{V}}/n.$$
 (3.1)

Rohe and Zeng (2023) show that, for \widehat{U}, \widehat{V} obtained from the singular value decomposition in the fully observed case, varimax rotated estimates \widehat{Z}, \widehat{B} and \widehat{Y} are consistent for population terms Z, B and Y.

4 Simulation study

To assess the performance of CitationImpute, we perform a simulation study using a co-stochastic blockmodel, a sub-model of the co-factor model. In the simulation study, CitationImpute recovers singular subspaces of \mathcal{A} and the latent factors Z and Y at the same rate as an oracle estimator that has access to all of A. The simulations also show that naive imputation of missing data leads to inconsistent estimates.

For the simulations, we use a Poisson degree-corrected stochastic co-blockmodel subject to lower triangular missingness.

Definition 4.1 (Degree-corrected stochastic co-blockmodel). The *degree-corrected stochastic* co-blockmodel is random graph model on n nodes. Each node i is assigned an incoming community $z(i) \in \{1, ..., k\}$ and an outgoing community $y(i) \in \{1, ..., k\}$ according to parameters $\pi^{\text{in}} \in [0, 1]^k$ and $\pi^{\text{out}} \in [0, 1]^k$, such that $\mathbb{P}(z(i) = j) = \pi_j^{\text{in}}$ and $\mathbb{P}(y(i) = j) = \pi_j^{\text{out}}$ for $j \in \{1, ..., k\}$. Each node i is also assigned a propensity $\theta_i^{\text{out}} \in \mathbb{R}_+$ to send edges, and a propensity $\theta^{\text{in}} \in \mathbb{R}_+$ to receive edges. Conditional on community memberships and edge formation propensities, integer-valued edges occur independently according to a Poisson distribution with expectation.

$$\mathbb{E}(A_{ij} \mid z(i), y(j)) = \theta_i^{\text{out}} B_{z(i), y(j)} \theta_j^{\text{in}}.$$

where $B \in [0,1]^{k \times k}$ is a rank k mixing matrix denoting propensities of edge formation between communities. B can be rescaled by a constant to enforce that the expected density of edges in the network is ρ .

The idea behind the simulation model is to mimic the behavior we expect in citation networks, where papers in a given field will primarily cite papers from that same field (strong diagonal structure in B), but will intermittently cite papers from other fields (some active elements of B on the off-diagonal). This is motivated by the observation that the topics that Tibshirani (1996) cites and the topics that cite Tibshirani (1996) are distinct.

Definition 4.2 (simulation model). The simulation model is a degree-corrected stochastic co-blockmodel with *n* nodes, *k* co-communities, and expected density $\rho = 0.15$. Let $\pi_j^{\text{in}} = \pi_j^{\text{out}} = 1/k$ for j = 1, ..., k, such that the co-communities are balanced. Let be θ^{in} and θ^{out} be generated by sampling *n* independent realizations from an exponential distribution with mean eight, and then adding one to each realization, inducing some degree-heterogeneity. The diagonal elements of *B* are set to $B_{\text{within}} = 0.8$. *k* elements of the off-diagonal to $B_{\text{between}} = (B_{\text{within}}/3 - (k-2) B_{\text{inactive}})$ (in particular, the off-diagonal values in the first row of *B*, and the last element of the second column of *B*). The remaining elements of the off diagonal to $B_{\text{inactive}} = 0.01$. This ensures that *B* is rank *k* and that there is strong assortative structure in the network. In the simulations, we use $k \in \{3, 6, 9\}$, with corresponding values of $B_{\text{between}} = 0.257, 0.227, 0.197$.

We compare the CitationImpute to an oracle estimator with access to the full data A, and also two imputation estimators. In total, we compare four estimators:

- 1. CitationImpute, with $\ell_z = \ell_y = n/10$,
- 2. singular value decomposition applied after imputing all missing data as zeros (call this the *zero-imputed* estimator),
- 3. singular value decomposition applied after imputing all missing data by symmetrizing the observed data (call this the *symmetrized* estimator), and
- 4. oracle singular value decomposition applied to a fully observed similarity data (call this the *fully observed* estimator).

For the last three estimators, after estimating singular subspace, the singular vectors are varimax rotated according to (3.1) to obtain co-factor estimates.

To measure how well various estimators recover the singular subspaces of \mathcal{A} , we compute the sin Θ distance between the subspaces spanned by U and \hat{U} (Vu and Lei, 2013; Bhatia, 1997), for identified rows only. Given two orthonormal bases $U \in \mathbb{R}^{n \times k}$ and $\hat{U} \in \mathbb{R}^{n \times k}$, the singular values $\sigma_1, ..., \sigma_k$ of $U^T \hat{U}$ are the cosines of the principal angles $\cos \theta_1, ..., \cos \theta_k$ between the span of U and the span of \hat{U} . Define $\sin \Theta(U, \hat{U})$ to be a diagonal matrix containing the sine of the principle angles of $U^T \hat{U}$. Then the $\sin \Theta$ distance between the subspaces spanned by U and \hat{U} is given by

$$d(U,\widehat{U}) = \|\sin\Theta(U,\widehat{U})\|_F.$$

We aggregate error across identified rows of the estimates \widehat{U} and \widehat{V} and report a single metric

$$\mathcal{L}_{\text{subspace}}(U, U, V, V) = \|\sin \Theta(U, U)\|_F + \|\sin \Theta(V, V)\|_F.$$

To measure how well the estimators recover the latent factors Z and Y, we report root mean squared error on individual elements of identified rows \hat{Z} and \hat{Y} . Since varimax estimates \hat{Z} and \hat{Y} are only determined up to sign-flips and column reordering, this requires an alignment step to match \hat{Z} with Z, and \hat{Y} with Y. Let $\mathscr{P}(k)$ be the set of $k \times k$ orthogonal matrices whose entries P_{ij} are elements of $\{-1, 0, 1\}$. Define

$$P_Z = \arg\min_{P \in \mathscr{P}(k)} \|Z - \widehat{Z}P\|_F \tag{4.1}$$

$$P_Y = \arg\min_{P \in \mathscr{P}(k)} \|Y - YP\|_F.$$
(4.2)

We find P_Z and P_Y by using the Hungarian algorithm to match columns of the estimates \hat{Z}, \hat{Y} to the corresponding population values Z, Y. Then the elementwise factor root mean squared error is

$$\mathcal{L}_{\text{factor}}(Z,\widehat{Z},Y,\widehat{Y}) = \sqrt{\frac{1}{n\,k}\left(\|Z-\widehat{Z}P_Z\|_F^2 + \|Y-\widehat{Y}P_Y\|_F^2\right)}.$$

To perform the simulation, we evaluate the subspace loss and the factor loss 200 times for every estimator, every $k \in \{3, 6, 9\}$, and every $n \in \{100, 182, 331, 603, 1099, 2000\}$. In Figure 3, we report the average subspace loss and the average factor loss for these combinations. Estimation error for CitationImpute decreases at approximately \sqrt{n} -rates, suggesting that CitationImpute is a consistent estimator of the singular subspaces of \mathcal{A} and also of the latent factors Z and Y. The rate for CitationImpute parallels that of the oracle estimator with access to all of A, although it unsurprisingly advantageous to observe the full data.

In contrast, the symmetric imputation strategy and the zero-imputation strategies are not reliable ways to estimate singular subspaces or latent factors. Estimation error for both imputation strategies is constant as a function of n, suggesting that estimators based on naive imputation approaches are inconsistent. The symmetric imputation strategy is always better than treating the unobserved entries as zeroes, which makes sense as the model has some underlying symmetry. Some additional simulation results investigating the imputation estimators are available in Appendix B.

5 Analysis of the statistics literature

We next leveraged CitationImpute to analyze of the academic statistics literature.

5.1 Data

We used proprietary Web of Science data that we obtained through an institutional agreement with Clarivate Analytics. The complete Web of Science corpus contains hundreds of millions of documents, which amount to nearly a terabyte of data. We considered only papers published in a subset of 125 journals focused on probability and statistics (see Appendix D for a list of the journals). The node-induced subgraph formed by considering only these papers and the citations between them had 281,883 nodes, 2,224,775 edges, and 24,051 weakly connected components (a weakly connected component in a subgraph where there is a path between every pair of nodes, ignoring the direction of edges). Most of the 24,051 weakly connected

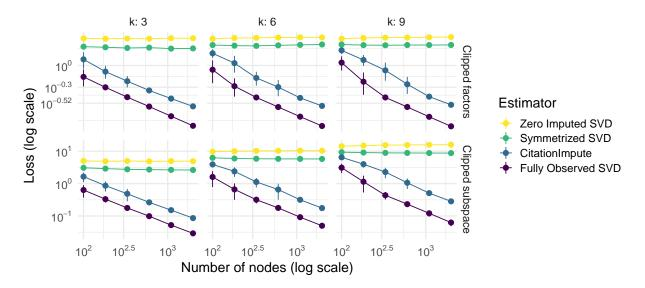


Figure 3: Average estimation error as a function of sample size, on $\log - \log$ scale. The top row of panels visualizes estimation error of the factors Z and Y, excluding clipped factors. The bottom row of panels visualizes estimation error of the singular subspaces, again excluding clipped rows of U and V. Each column of panels represents a simulation model with a different number of latent communities. Within each panel, each line corresponds to the loss of a single estimator. Average loss plus and minus one standard deviation are shown as a dotplot; in most cases the standard deviations are too small to see.

components were singletons. The largest weakly connected component contained 255,780 nodes and 2,222,363 edges. From this point onward, when we refer to the "citation network" or "citation graph" we are referring exclusively to this largest connected component. For each document we additionally knew the authors, publication date, and the abstract text, although some of this information was missing.

Papers in the citation network were published between 1898 and 2024. The number of citations received from other papers in the largest connected component (i.e. in-degree) ranged from 0 to 4,759 and the number of citations sent to other papers in the largest connected component (i.e. out-degree) ranged from 0 to 603. There are several articles in the sample that cite hundreds of other papers; these articles are typically bibliographies or reviews. A small number of papers mutually cited each other.

5.2 Methods

First we constructed the partially observed adjacency matrix of the citation graph. We ordered nodes chronologically, and then clipped data using $\ell_z = 100,000$ and $\ell_y = 50,000$. This amounted to discarding outgoing citations for papers published before 2004, and incoming citations for papers published after 2018. These clipping parameters were primarily selected on the basis of domain knowledge – we supposed that the topics in the modern statistics literature were present by 2004. We did not estimate incoming co-factors for papers published after 2018, because it can take several years to publish an academic paper, and we believed

papers in 2018 are the latest papers that reasonably had the chance to be discovered, cited, and included in the Web of Science dataset.

We then ran AdaptiveImpute to obtain a low-rank decomposition $A \approx \widehat{U}\widehat{D}\widehat{V}^T$. Here we report the results for a rank k = 30 decomposition. After computing a low-rank decomposition $A \approx \widehat{U}\widehat{D}\widehat{V}^T$, we performed varimax rotation of \widehat{U} and \widehat{V} to obtain a final low-rank decomposition $A \approx \widehat{Z}\widehat{B}\widehat{Y}^T$, as described in Section 3. The rows of \widehat{Z} and the rows of \widehat{Y} thus correspond to document-level latent co-factors (Rohe and Zeng, 2023; Rohe et al., 2016). The rows of \widehat{Z} contained outgoing-citation factors, and the rows of \widehat{Y} contained incoming-citation factors. Both \widehat{Z} and \widehat{Y} were relatively sparse. To interpret the co-factors \widehat{Y} and \widehat{Z} , we took several approaches.

First, we found keywords most associated with each factor by examining the words in paper titles following the "best features" approach of Zhang et al. (2021) and Chen (2021). We constructed a document-term matrix from the manuscript title. Letting $X \in \mathbb{Z}^{255,780 \times 11298}$, $X_{i\ell}$ indicates the number of times word ℓ appears in manuscript title *i*. We restricted our analysis to words that appeared in at least five manuscript titles. Then, for each factor *j*, define the sets $in(j) = \{i : \hat{Y}_{ij} \geq 0\}$ and $out(j) = \{i : \hat{Y}_{ij} < 0\}$. Then the importance of word ℓ to factor *j* is

$$\mathtt{bff}(j,\ell) = \sqrt{\frac{\sum_{i \in in(j)} \widehat{Y}_{ij} X_{i\ell}}{\sum_{j \in in(i)} \widehat{Y}_{ij}}} - \sqrt{\frac{\sum_{i \in out(j)} X_{i\ell}}{|out(j)|}},$$

and in Tables 1 and 2 we report the six words most important to each factor. To complement this keyword analysis, we found the papers with the largest loadings for each dimension of \hat{Y} and \hat{Z} , which we refer to as hub papers (see Table 6 and 7 in the Appendix).

5.3 Results

The incoming and outgoing co-factors were interpretable and associated with meaningful statistical sub-fields. We found co-factors corresponding to statistical sub-field such as GLMM(s), GEE, multiple testing, feature selection, post-selection inference, survival analysis, MCMC, causal inference, clinical trial design, experimental design, functional data, multivariate analysis, graphical models, semiparametrics, kriging, model selection (both Bayesian and frequentist).

One particularly interesting feature of the \hat{Y} co-factors was the presence of numerous incoming dimensions related to penalized regression. These factors covered the LASSO proper (y13), optimization methods for L_1 penalization (y14), non-convex penalties (y01), post-selection inference (y04), feature screening (y02), graphical models (y09) and RIDGE regression (y29). Several other incoming \hat{Y} co-factors were interesting because they corresponded to more niche statistical subfields. For example, we found incoming factors corresponding to empirical likelihood (y15), supervised dimension reduction (y11), and skew normals (y18). We suspect these co-factors emerged due to strong assortative structure in the sub-field: that is, a tendency to cite heavily within the factor while citing limited papers outside the factor. The tendency for spectral methods to find assortative clusters is widely known within spectral clustering literature, and it makes sense that they would pick up smaller but self-contained topics.

Factor Name	Top words	II
non-convex penalties	selection, variable, dimensional, high, penalized, lasso	z(
experimental design	screening, dimensional, high, ultrahigh, feature, supersaturated	z(
bayesian spatial stats	bayesian, models, spatial, model, longitudinal, hierarchical	z(
post-selection inference	high, dimensional, lasso, recurrent, selection, regression	z(
survival analysis	survival, hazards, censored, cox, data, proportional	z(
mixture models	selection, clustering, model, mixture, models, mixtures	z(
causal inference	propensity, causal, score, treatment, missing, observational	z(
multiple testing	false, discovery, testing, multiple, rate, microarray	z(
graphical models	graphical, high, dimensional, models, sparse, estimation	z(
bayesian non-parametrics	bayesian, dirichlet, nonparametric, mixture, clustering, process	z
supervised dimension reduction	dimension, reduction, sufficient, index, inverse, sliced	z
times series	garch, volatility, series, models, time, change	Z
sparse multivariate analysis	selection, lasso, high, sparse, variable, dimensional	Z
kriging	spatial, spatio, temporal, gaussian, fields, bayesian	z
empirical likelihood	empirical, likelihood, inference, missing, partially, jackknife	z
GEE	longitudinal, data, generalized, binary, estimating, clustered	z
functional data	functional, data, regression, longitudinal, principal, linear	Z
skew normals	skew, normal, distributions, multivariate, distribution, t	Z
quantile regression	quantile, regression, quantiles, censored, composite, expectile	Z
bayesian model selection	bayesian, selection, variable, priors, prior, model	z
missing data	missing, imputation, data, longitudinal, with, nonignorable	z
adaptive clinical trials	adaptive, trials, clinical, sequential, designs, group	Z
splines + random effects	models, mixed, splines, penalized, regression, additive	z
multivariate analysis	high, dimensional, covariance, matrices, matrix, factor	Z
MCMC	bayesian, carlo, monte, mcmc, metropolis, chain	z
single index models	varying, coefficient, models, index, single, partially	z
joint longitudinal/survival models	longitudinal, mixed, models, data, joint, effects	Z
causal inference reviews	causal, treatment, effects, propensity, instrumental, effect	$\mathbf{z}_{\mathbf{z}}$
RIDGE	ridge, regression, estimator, liu, linear, estimators	\mathbf{z}
cure models	cure, censored, survival, model, rate, data	Z

Table 2: Keywords for Z (outgoing citation) factors

Most of the incoming co-factors \widehat{Y} correspond closely with an outgoing co-factor \widehat{Z} on the same topic. For instance, there is an incoming survival analysis co-factor (y05) and also an outgoing survival analysis co-factor (z05). The hubs for the incoming co-factor are highly cited methods papers such as Cox (1972) and Andersen and Gill (1982). The hubs for the outgoing co-factor are review papers that cite many of these works while reviewing few citations themselves, such as Guo and Zeng (2014) and Kalbfleisch and Schaubel (2023). To investigate correspondences between \widehat{Y} and \widehat{Z} factors, we plotted the mixing matrix \widehat{B} in the left panel of Figure 4.

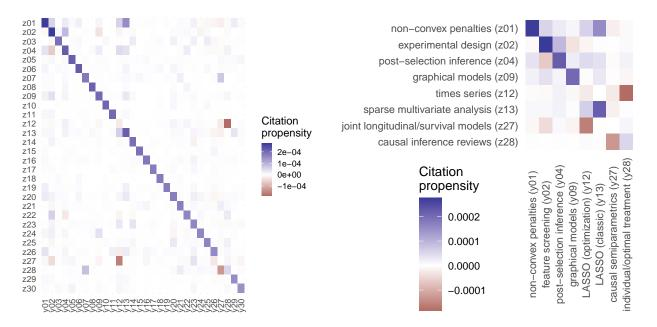


Figure 4: Left: The varimax estimate \widehat{B} . Each entry \widehat{B}_{ij} denotes the estimated citation propensity from papers loading on i^{th} outgoing co-factor $Z_{\cdot i}$ to the j^{th} incoming co-factor $Y_{\cdot j}$. Right: A labelled sub-matrix of \widehat{B} considering the co-factors exhibiting off-diagonal structure.

We found several \widehat{Z} factors that did not correspond closely with any incoming \widehat{Y} factor. For instance, z12 is a co-factor describing propensity to cite papers on times series analysis, while y12 is a co-factor related to the LASSO and optimization. Similarly, z27, a co-factor about joint longitudinal models, and z28, a causal inference co-factor, did not exhibit topical correspondence with y27, on causal semiparametrics, and y28, on individualized treatment rules. We visualized the relationships between the unmatched factors in the right panel of Figure 4, where it is clear that some co-factors are not in one-to-one correspondence with one another.

One question was how to interpret co-factors exhibiting one-to-one incoming-to-outgoing correspondence. For example, what was the difference between the outgoing survival analysis factor (z10) and the incoming survival analysis factor (y10)? To answer this question, we looked at the hub papers for each co-factor. For the survival analysis factor, for example, the top incoming hub was Cox (1972), which introduced the proportional hazards model, and the top outgoing hub was Guo and Zeng (2014), a survey of semiparametric models in survival analysis. Incoming \hat{Y} hub papers were typically highly cited, important papers in each sub-field. In contrast, the outgoing \widehat{Z} hub papers were typically review articles, retrospectives, tutorials, and papers with good literature reviews that summarized the past literature. Put differently, statistical papers tended to either: (1) perform important synthesis of past work but be cited very little, (2) cite a limited number of papers while receiving many citations, or (3) cite and be cited very little.

This distinct behavior from the \widehat{Y} paper hubs and \widehat{Z} paper hubs is evidence of co-factor structure in the statistics literature, and more broadly, evidence that papers do indeed cite and get cited in fundamentally different ways.

5.4 Sensitivity to choice of rank and clipping parameters

We repeated our analysis for $k \in \{5, 10, 20, 30, 40\}$, holding $\ell_z = 100,000$ and $\ell_y = 50,000$ fixed. Factor keywords, hubs, and mixing matrices for these analyses can be found in the supplemental material. We obtained qualitatively consistent results across values of k, and found that the co-factors can be coherently interpreted at all values of k that we explored. In practice, increasing k revealed additional, finer-grain factor structure. We chose to analyze k = 30 co-factors because those co-factors revealed rich structure in the statistics literature while remaining interpretable and digestible.

We additionally explored $\ell_z = \ell_y \in \{1, 25000, 50000, 70000\}$, holding k = 30. Factors keywords, hubs, and mixing matrices for these analyses can also be found in the supplemental material. We found that the Y keywords, the Y factor hubs, and the Z factor hubs remained fairly stable across choices of ℓ_z and ℓ_y . However, Z keywords and factor identities were more varied, and mixing matrices \hat{B} also exhibited substantial variation. At low clipping parameters, \hat{B} exhibited substantial off-diagonal structure. As the clipping parameters increased, \hat{B} became more and more diagonal. The results for $\ell_z = 100,000$ and $\ell_y = 50,000$ had the least off-diagonal structure in \hat{B} .

Altogether, the sensitivity analysis for the clipping parameters indicated that \widehat{B} , and to a lesser extent, the outgoing co-factors Z, were somewhat unstable across hyperparameter values. Ultimately, our choice of $\ell_z = 100,000$ and $\ell_y = 50,000$ was based on domain knowledge: we assumed that it would take until 2004 for all outgoing co-topics to appear in the statistical literature, and that papers published after 2018 would not have the chance to be cited by papers from each incoming co-topic, due to the lengthy academic publication process. Regardless, since we do not definitely know how to select ℓ_z and ℓ_y , results should be treated as somewhat tentative.

5.5 How the past would cite the future

One of the interesting features of our missing data framework is that it allows us to impute latent similarities from older documents to newer documents, or, with conceptual abuse, citations forward in time. In particular, if a paper *i* was published before paper *j*, we can estimate the latent similarity from paper *i* to paper *j* via the real-valued imputation $\widehat{A}_{ij} \approx \widehat{Z}_{i} \cdot \widehat{B} \cdot \widehat{Y}_{j}^{T}$. We suggest interpreting these imputed similarities as you would interpret probability estimates from a linear probability model; as in the linear probability model, we have no guarantee that $\widehat{A}_{ij} \in [0, 1]$, such that \widehat{A}_{ij} represents a valid probability of "citation". However, we can still think of \hat{A}_{ij} as indicative of probability of citation, had citation been possible.

In particular, for each paper, we calculated all of these imputed similarities from prior papers. Summing over these imputations, we obtained an estimate of the number of times papers from the past would have cited papers from the future on the basis of topical similarity, were they so able. We computed these estimates for each of the papers in our citation network and report the 15 papers with the highest imputed in-degree in Table 3 and the 15 papers with highest imputed out-degree in Table 4. Most of the papers with high imputed in-degree are related to feature screening, the graphical LASSO, or some form of high dimensional regression. Most of the papers with high imputed out-degree are review articles published in Biometrika.

Table 3: Imputed incoming citations (identified edges only)

Title	Imputed	Cited by
On asymptotically optimal confidence regions and tests for high-dimensional models (2014)	1632	360
Confidence intervals for low dimensional parameters in high dimensional linear models (2014)	1564	350
Sure independence screening for ultrahigh dimensional feature space (2008)	1387	905
Estimating individualized treatment rules using outcome weighted learning (2012)	1215	280
Regularization paths for generalized linear models via coordinate descent (2010)	1135	1124
Feature screening via distance correlation learning (2012)	1094	327
A robust method for estimating optimal treatment regimes (2012)	1014	210
Model-free feature screening for ultrahigh-dimensional data (2011)	871	246
Sure independence screening in generalized linear models with np-dimensionality (2010)	847	305
Double/debiased machine learning for treatment and structural parameters (2018)	831	222
Nonparametric independence screening in sparse ultra-high-dimensional additive models (2011)	812	262
Exact post-selection inference, with application to the lasso (2016)	757	188
Performance guarantees for individualized treatment rules (2011)	753	219
Simultaneous analysis of lasso and dantzig selector (2009)	728	617
Sparse inverse covariance estimation with the graphical lasso (2008)	717	754

Table 4: Imputed outgoing citations (identified edges only)

Title	Imputed	Cites
Bayesian statistics in medicine: a 25 year review (2006)	754	511
Joint modeling of longitudinal and time-to-event data: an overview (2004)	172	36
Joint longitudinal-survival-cure models and their application to prostate cancer (2004)	165	34
Methodological issues with adaptation of clinical trial design (2006)	155	41
Adaptive statistical analysis following sample size modification based on interim review of effect size (2005)	143	26
Semiparametric regression during 2003-2007 (2009)	137	219
A 25-year review of sequential methodology in clinical studies (2007)	135	85
Group sequential and adaptive designs - a review of basic concepts and points of discussion (2008)	134	76
Maximum likelihood estimation in semiparametric regression models with censored data (2007)	131	53
Adaptive seamless designs: selection and prospective testing of hypotheses (2007)	128	61
A regulatory view on adaptive/flexible clinical trial design (2006)	128	30
An overview of statistical approaches for adaptive designs and design modifications (2006)	124	35
An investigation of two-stage tests (2006)	122	30
Efficient group sequential designs when there are several effect sizes under consideration (2006)	122	28
Joint modeling of longitudinal and survival data via a common frailty (2004)	118	21

6 Discussion

We proposed a new method to co-factor documents in citation networks. The method is motivated by the observation that factors should be based on similarity measurements, and citations are only partially observed similarity measurements. Factoring a partially observed network complicated standard spectral clustering procedures and required use of matrix completion methods to estimate singular subspaces of the graph adjacency matrix. Here we found computational difficulties due to the precise observation pattern of citation data, which we resolved via a careful new implementation of the AdaptiveImpute algorithm. Because of dependence in the observation mechanism in the citation setting, existing theoretical results for AdaptiveImpute, and nuclear norm minimization more generally, were not applicable, and we validated our approach to matrix completion via a simulation study.

Our work suggests several avenues for methodological and theoretical exploration. Methodologically, it may be interesting to propose computationally efficient estimation procedures for other matrix completion methods in the upper triangular observation setting, or more generally in settings where sparse data is densely observed. Methods designed for independent but general sampling distributions, such as weighted nuclear norm minimization, may perform particularly well in the citation setting. Alternatively, further computational improvements would allow for larger scale bibliometric exploration of scientific citation networks. Current bibliometric databases contain hundreds of millions of papers and billions of references, more data than our method can handle. While our analysis of the statistics literature is one of the most extensive to date, incorporating additional papers could illuminate the relationships between statistical methodology and scientific practice at large. Another open question is how to extend our approach to the tensor, or multi-layer, citation network case, which would be appropriate for data like U.S. Court Opinions, where there are several distinct and explicitly labelled types of citation that documents may use when referencing each other. Finally, it may be of significant practical use to develop a better theoretical understanding of how matrix completion methods perform in settings with dependent observation mechanisms.

Acknowledgements

We thank Steve Meyer at UW-Madison Libraries for assistance with the Web of Science dataset; Keith Levin, Vivak Patel and several anonymous reviewers for feedback on this manuscript; Yunyi Shen for a code contribution; and Alexander Tahk, Ben Bolker, Mark Padgham, Noam Ross, Max Kuhn, Dan Simpson, Sam Power, Patrick Girardet, and Cannon Lewis for generative discussions throughout the course of the project.

7 Replication package

We implemented a proof-of-concept implementation of the AdaptiveImpute estimator specialized to the citation setting in the fastadi R package, which is available on CRAN and at https://github.com/RoheLab/fastadi.

Code to reproduce the simulations and performance comparison is available at https://github.com/alexpghayes/citation-cofactoring-replication/. Due to licensing agree-

ments, we cannot publish the Web of Science data. Nonetheless, the replication package contains the code we used to analyze the Web of Science data.

References

- Airoldi, E. M., D. M. Blei, S. E. Fienberg, and E. P. Xing (2008). Mixed Membership Stochastic Blockmodels. *Journal of Machine Learning Research* 9, 1981–2014.
- Andersen, P. K. and R. D. Gill (1982). Cox's Regression Model for Counting Processes: A Large Sample Study. *The Annals of Statistics* 10(4), 1100–1120.
- Athreya, A., D. E. Fishkind, M. Tang, C. E. Priebe, Y. Park, J. T. Vogelstein, K. Levin, V. Lyzinski, Y. Qin, and D. L. Sussman (2018). Statistical Inference on Random Dot Product Graphs: A Survey. *Journal of Machine Learning Research* 18, 1–92.
- Athreya, A., C. E. Priebe, M. Tang, V. Lyzinski, D. J. Marchette, and D. L. Sussman (2015). A Limit Theorem for Scaled Eigenvectors of Random Dot Product Graphs. Sankhya A: The Indian Journal of Statistics 78(1), 1–18.
- Baglama, J. and L. Reichel (2005). Augmented Implicitly Restarted Lanczos Bidiagonalization Methods. SIAM Journal on Scientific Computing 27(1), 19–42.
- Bhatia, R. (1997). Matrix Analysis. Springer.
- Bhojanapalli, S. and P. Jain (2014). Universal Matrix Completion. In Proceedings of the 31st International Conference on Machine Learning.
- Blei, D. M., A. Y. Ng, and M. I. Jordan (2003). Latent Dirichlet Allocation. Journal of Machine Learning Research 3, 993–1022.
- Chanpuriya, S., C. E. Tsourakakis, C. Musco, and K. Sotiropoulos (2020). Node Embeddings and Exact Low-Rank Representations of Complex Networks. In 34th Conference on Neural Information Processing Systems, Vancouver, Canada.
- Chen, F. (2021). Spectral Methods for Social Media Data Analysis. Ph. D. thesis, University of Wisconsin-Madison.
- Chen, Y., A. Jalali, S. Sanghavi, and H. Xu (2014). Clustering Partially Observed Graphs via Convex Optimization. *Journal of Machine Learning Research* 15, 2213–2238.
- Cho, J., D. Kim, and K. Rohe (2019). Intelligent Initialization and Adaptive Thresholding for Iterative Matrix Completion: Some Statistical and Algorithmic Theory for Adaptive-Impute. Journal of Computational and Graphical Statistics 28(2), 323–333.
- Choi, D. (2017). Co-clustering of nonsmooth graphons. *The Annals of Statistics* 45(No. 4), 1488–1515.
- Choi, D. and P. J. Wolfe (2014). Co-clustering separately exchangeable network data. *The* Annals of Statistics 42(1), 29–63.

- Cox, D. R. (1972). Regression Models and Life-Tables. Journal of the Royal Statistical Society: Series B (Methodological) 34(2), 187–202.
- Cui, Z., D. Zhang, K. Wang, H. Zhang, N. Li, and W. Zuo (2015). Weighted Nuclear Norm Minimization Based Tongue Specular Reflection Removal. *Mathematical Problems in Engineering 2015*, 1–15.
- Drineas, P. and M. W. Mahoney (2005). On the Nystrom Method for Approximating a Gram Matrix for Improved Kernel-Based Learning. *Journal of Machine Learning Research* 6, 2153–2175.
- Foucart, S., D. Needell, R. Pathak, Y. Plan, and M. Wootters (2021). Weighted Matrix Completion From Non-Random, Non-Uniform Sampling Patterns. *IEEE Transactions on Information Theory* 67(2), 1264–1290.
- Gerlach, M., T. P. Peixoto, and E. G. Altmann (2018). A network approach to topic models. Science Advances 4(7), 1–11.
- Gittens, A. and M. W. Mahoney (2016). Revisiting the Nystrom Method for Improved Large-scale Machine Learning. *Journal of Machine Learning Research* 17, 1–65.
- Gu, S., Q. Xie, D. Meng, W. Zuo, X. Feng, and L. Zhang (2017). Weighted Nuclear Norm Minimization and Its Applications to Low Level Vision. International Journal of Computer Vision 121(2), 183–208.
- Gu, S., L. Zhang, W. Zuo, and X. Feng (2014). Weighted Nuclear Norm Minimization with Application to Image Denoising. In 2014 IEEE Conference on Computer Vision and Pattern Recognition, Columbus, OH, USA, pp. 2862–2869. IEEE.
- Guo, S. and D. Zeng (2014). An overview of semiparametric models in survival analysis. Journal of Statistical Planning and Inference 151–152, 1–16.
- Hajek, B. and S. Sankagiri (2019). Community Recovery in a Preferential Attachment Graph. *IEEE Transactions on Information Theory* 65(11), 6853–6874.
- Hastie, T., R. Mazumder, J. D. Lee, and R. Zadeh (2015). Matrix Completion and Low-Rank SVD via Fast Alternating Least Squares. *Journal of Machine Learning Research* 16, 3367–3402.
- Hoerl, A. E. and R. W. Kennard (1970). Ridge Regression: Biased Estimation for Nonorthogonal Problems. *Technometrics* 12(1), 55–67.
- Holland, P. W., K. B. Laskey, and S. Leinhardt (1983). Stochastic blockmodels: First steps. Social Networks 5(2), 109–137.
- Hosono, K., S. Ono, and T. Miyata (2016). Weighted tensor nuclear norm minimization for color image denoising. In 2016 IEEE International Conference on Image Processing (ICIP), Phoenix, AZ, USA, pp. 3081–3085. IEEE.

- Ji, P. and J. Jin (2016). Coauthorship and citation networks for statisticians. The Annals of Applied Statistics 10(4), 1779–1812.
- Ji, P., J. Jin, Z. T. Ke, and W. Li (2022). Co-citation and Co-authorship Networks of Statisticians. *Journal of Business & Economic Statistics* 40(2), 469–485.
- Jin, J. (2015). Fast community detection by SCORE. The Annals of Statistics 43(1), 57–89.
- Jin, J., Z. T. Ke, and S. Luo (2024). Mixed membership estimation for social networks. Journal of Econometrics 239(2), 105369.
- Kalbfleisch, J. D. and D. E. Schaubel (2023). Fifty Years of the Cox Model. Annual Review of Statistics and Its Application 10 (Volume 10, 2023), 1–23.
- Karrer, B. and M. E. J. Newman (2011). Stochastic blockmodels and community structure in networks. *Physical Review E* 83(1), 016107.
- Kim, Y.-D. and S. Choi (2013). Variational Bayesian View of Weighted Trace Norm Regularization for Matrix Factorization. *IEEE Signal Processing Letters* 20(3), 261–264.
- Klopp, O. (2014). Noisy low-rank matrix completion with general sampling distribution. *Bernoulli* 20(1), 282–303.
- Larremore, D. B., A. Clauset, and A. Z. Jacobs (2014). Efficiently inferring community structure in bipartite networks. *Physical Review E* 90(1), 012805.
- Lei, J. and A. Rinaldo (2015). Consistency of spectral clustering in stochastic block models. The Annals of Statistics 43(1), 215–237.
- Li, T., E. Levina, and J. Zhu (2020). Network cross-validation by edge sampling. Biometrika 107(2), 257–276.
- Lyzinski, V., D. L. Sussman, M. Tang, A. Athreya, and C. E. Priebe (2014). Perfect clustering for stochastic blockmodel graphs via adjacency spectral embedding. *Electronic Journal of Statistics* 8(2), 2905–2922.
- Lyzinski, V., M. Tang, A. Athreya, Y. Park, and C. E. Priebe (2017). Community Detection and Classification in Hierarchical Stochastic Blockmodels. *IEEE Transactions on Network Science and Engineering* 4(1), 13–26.
- Mazumder, R., T. Hastie, and R. Tibshirani (2010). Spectral Regularization Algorithms for Learning Large Incomplete Matrices. *Journal of Machine Learning Research* 11, 2287–2322.
- Mitzenmacher, M. and E. Upfal (2017). *Probability and Computing* (Second edition ed.). Cambridge, United Kingdom; New York, NY, USA: Cambridge University Press.
- Peixoto, T. P. (2018). Reconstructing Networks with Unknown and Heterogeneous Errors. *Physical Review X* 8(4), 041011.

- Pollner, P., G. Palla, and T. Vicsek (2006). Preferential attachment of communities: The same principle, but a higher level. *Europhysics Letters (EPL)* 73(3), 478–484.
- Price, D. D. S. (1976). A general theory of bibliometric and other cumulative advantage processes. Journal of the American Society for Information Science 27(5), 292–306.
- Priebe, C. E., Y. Park, J. T. Vogelstein, J. M. Conroy, V. Lyzinski, M. Tang, A. Athreya, J. Cape, and E. Bridgeford (2019). On a two-truths phenomenon in spectral graph clustering. *Proceedings of the National Academy of Sciences* 116(13), 5995–6000.
- Qing, H. and J. Wang (2022). Directed mixed membership stochastic blockmodel. arXiv:2101.02307.
- Razaee, Z. S., A. A. Amini, and J. J. Li (2019). Matched Bipartite Block Model with Covariates. *Journal of Machine Learning Research* 20, 1–44.
- Rohe, K., T. Qin, and B. Yu (2016). Co-clustering directed graphs to discover asymmetries and directional communities. *Proceedings of the National Academy of Sciences* 113(45), 12679–12684.
- Rohe, K. and M. Zeng (2023). Vintage factor analysis with Varimax performs statistical inference. Journal of the Royal Statistical Society Series B: Statistical Methodology 85(4), 1037–1060.
- Selby, D. A. (2020). Statistical Modelling of Citation Networks, Research Influence and Journal Prestige. Ph. D. thesis, University of Warwick.
- Shamir, O. and S. Shalev-Shwartz (2014). Matrix Completion with the Trace Norm: Learning, Bounding, and Transducing. Journal of Machine Learning Research 15, 3401–3423.
- Stigler, S. M. (1994). Citation Patterns in the Journals of Statistics and Probability. *Statistical Science* 9(1).
- Tian, Y. (2004). More on maximal and minimal ranks of Schur complements with applications. Applied Mathematics and Computation 152(3), 675–692.
- Tibshirani, R. (1996). Regression Shrinkage and Selection Via the Lasso. Journal of the Royal Statistical Society: Series B (Methodological) 58(1), 267–288.
- Vinayak, R. K., S. Oymak, and B. Hassibi (2014). Graph Clustering With Missing Data : Convex Algorithms and Analysis. In *Advances in Neural Information Processing Systems*.
- von Luxburg, U. (2007). A tutorial on spectral clustering. *Statistics and Computing* 17(4), 395–416.
- Vu, V. Q. and J. Lei (2013). Minimax sparse principal subspace estimation in high dimensions. The Annals of Statistics 41(6), 2905–2947.
- Yang, M., Y. Li, and J. Wang (2022). Feature and Nuclear Norm Minimization for Matrix Completion. IEEE Transactions on Knowledge and Data Engineering 34(5), 2190–2199.

- Yen, T.-C. and D. B. Larremore (2020). Community detection in bipartite networks with stochastic block models. *Physical Review E* 102(3), 032309.
- Zhang, X. and M. K. Ng (2019). A Corrected Tensor Nuclear Norm Minimization Method for Noisy Low-Rank Tensor Completion. SIAM Journal on Imaging Sciences 12(2), 1231–1273.
- Zhang, Y., F. Chen, and K. Rohe (2021). Social Media Public Opinion as Flocks in a Murmuration: Conceptualizing and Measuring Opinion Expression on Social Media. *Journal of Computer-Mediated Communication* 27(1), zmab021.
- Zhao, J., M. Sun, F. Chen, and P. Chiu (2022). Understanding Missing Links in Bipartite Networks With MissBiN. *IEEE Transactions on Visualization and Computer Graphics* 28(6), 2457–2469.
- Zhu, Z., T. Wang, and R. J. Samworth (2022). High-Dimensional Principal Component Analysis with Heterogeneous Missingness. *Journal of the Royal Statistical Society Series* B: Statistical Methodology 84(5), 2000–2031.

A AdaptiveInitialize and Lanczos Bidiagonalization

For convenience, we report the algorithmic details of the Lanczos Bidiagonalization and AdaptiveInitialize sub-routines.

Algorithm 2: Lanczos Bidiagonalization
Input: matrix $A \in \mathbb{R}^{\ell \times n}$ or functions for evaluating matrix-vector products with the
matrices A and A^T , initial vector of unit length $p_1 \in \mathbb{R}^n$, number of
bidiagonalization steps m
$1 \ P_1 \leftarrow p_1; \ q_1 \leftarrow Ap_1$
$2 \ \alpha_1 \leftarrow \ q_1\ , q_1 \leftarrow q_1/\alpha_1, Q_1 \leftarrow q_1$
3 for $j = 1$ to m do
$4 r_j \leftarrow A^T q_1 - \alpha_j p_j$
5 if $j < m$ then
$6 \qquad \qquad \beta_j \leftarrow \ r_j\ , p_{j+1} \leftarrow r_j/\beta_j, P_{j+1} \leftarrow [P_j, p_{j+1}]$
$7 q_{j+1} \leftarrow Ap_{j+1} - \beta_j q_j$
8 $\alpha_{j+1} \leftarrow q_{j+1} , q_{j+1} \leftarrow q_{j+1}/\alpha_{j+1}, Q_{j+1} \leftarrow [Q_j, q_{j+1}]$
9 $\left[\begin{array}{c} B_{j,j+1} \leftarrow \beta_j \end{array} \right]$
10 $\begin{bmatrix} B_{jj} \leftarrow \alpha_j \end{bmatrix}$
11 return P_m, Q_m, B_m, r_m

AdaptiveInitialize is computes an initial estimate for a low-rank decomposition, and was originally reported in Cho et al. (2019). We have made minor notational changes for greater clarity.

Note that the left and right singular vectors estimates are initialized separately in AdaptiveInitialize, and $\hat{s}_i \in \{-1, 1\}$ can be used to ensure sign consistency between the singular vector pairs.

B Additional simulation results

Here, we investigate what happens if one of the naive imputation approaches is correct. We consider two symmetric variants of the simulation model. In the first variant, we symmetrize $\mathbb{E}[\mathcal{A} \mid Z, B, Y]$ by using the asymmetric model from Section 4 and setting $B = (B + B^T)/2$ and $\theta^{\text{in}} = \theta^{\text{out}}$. This yields a directed stochastic blockmodel that is symmetric *in expectation*. We then repeat the simulation study of Section 4 and report the results in Figure 5. In this case, the symmetric imputation strategy is insufficient to estimate Z and Y, despite the symmetry in the conditional expectation of \mathcal{A} .

Then, we consider a genuinely symmetric generative model, by sampling the upper half of a directed stochastic co-blockmodel, and then setting $A_{ij} = A_{ji}$ for all $i, j \in [n]$. Results Algorithm 3: ADAPTIVEINITIALIZE

Input: partially observed matrix $A \in \mathbb{R}^{n \times n}$, desired rank $k \in \{2, ..., n\}$ $\hat{p} \leftarrow |\Omega_A| / n^2$ $\Sigma_V \leftarrow A^T A - (1 - \hat{p}) \operatorname{diag} (A^T A)$ $\Sigma_U \leftarrow A A^T - (1 - \hat{p}) \operatorname{diag} (A A^T)$ $\hat{V}_i \leftarrow \mathbf{v}_i (\Sigma_V)$ for i = 1, ..., k $\hat{U}_i \leftarrow \mathbf{u}_i (\Sigma_U)$ for i = 1, ..., k $\tilde{\alpha} \leftarrow \frac{1}{n-k} \sum_{i=k+1}^n \lambda_i (\Sigma_V)$ $\hat{\lambda}_i \leftarrow \frac{1}{\hat{p}} \sqrt{\lambda_i (\Sigma_V) - \tilde{\alpha}}$ for i = 1, ..., k $\hat{s}_i \leftarrow \operatorname{sign} \left(\langle \hat{V}_i, \mathbf{v}_i(A) \rangle \right) \cdot \operatorname{sign} \left(\langle \hat{U}_i, \mathbf{u}_i(A) \rangle \right)$ for i = 1, ..., k9 return $\hat{s}_i, \hat{\lambda}_i, \hat{U}_i, \hat{V}_i$ for i = 1, ..., k

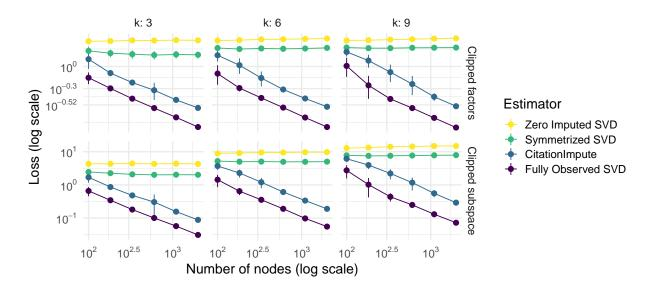


Figure 5: Average estimation error as a function of sample size, on $\log - \log$ scale. The top row of panels visualizes estimation error of the factors Z and Y, excluding clipped factors. The bottom row of panels visualizes estimation error of the singular subspaces, again excluding clipped rows of U and V. Each column of panels represents a simulation model with a different number of latent communities. Within each panel, each line corresponds to the loss of a single estimator. Average loss plus and minus one standard deviation are shown as a dotplot; in most cases the standard deviations are too small to see.

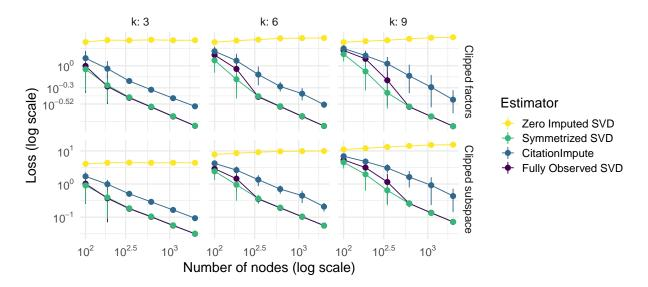


Figure 6: Average estimation error as a function of sample size, on $\log - \log$ scale. The top row of panels visualizes estimation error of the factors Z and Y, excluding clipped factors. The bottom row of panels visualizes estimation error of the singular subspaces, again excluding clipped rows of U and V. Each column of panels represents a simulation model with a different number of latent communities. Within each panel, each line corresponds to the loss of a single estimator. Average loss plus and minus one standard deviation are shown as a dotplot; in most cases the standard deviations are too small to see.

for this model are visualized in Figure 6. For truly symmetric A, the symmetrized SVD estimator achieves the same performance as the oracle estimator with access to all of A. CitationImpute continues to achieve the same rate as the oracle and symmetrized estimators in this setting, although with some performance penalty.

C Proofs

C.1 Proof of Proposition 2.1

Proof. Let $P_U^{-1}(\mathcal{A})$ be the pre-image of \mathcal{A} under P_U , which must contain at least one element, and let \mathcal{C} be an arbitrary element of $P_U^{-1}(\mathcal{A})$. Consider a decomposition of \mathcal{C} as in Figure 1. let $i, j \in \mathbb{Z}$ satisfying $1 < i \leq (n - \ell_z)$ and $\ell_y < j \leq n$. That is, i and j index an element of \mathcal{C} that is sent to zero by P_U but that we wish to recover. Put $x \equiv \mathcal{C}_{ij}$. By hypothesis $M = \mathcal{C}_{[1:\ell_z,(n-\ell_y):n]}$. Let M^- be an arbitrary generalized inverse of M. From equation (1.5) of Tian (2004) it follows that

$$\operatorname{rank}(x - vM^{-}u) \le \operatorname{rank}\begin{pmatrix} \begin{bmatrix} u & M \\ x & v \end{bmatrix} - \operatorname{rank}(M) = k - k = 0,$$

and thus that $x = vM^{-}u$. That is, any pre-image of \mathcal{A} is uniquely specified at indexes $i, j \in \mathbb{Z}$ satisfying $1 < i \leq (n - \ell_z)$ and $\ell_y < j \leq n$, as desired.

C.2 Proof of Proposition 2.2

Proof. In order to show that M has rank k, it is sufficient to show that the first ℓ_z nodes are collectively members of all k outgoing blocks, and the last ℓ_y nodes are collectively members of all k incoming blocks.

The problem thus reduces to the well-known coupon collector's problem. The probability of sampling k out of k distinct and equiprobable items given a sample of size $2k \log k$ is $1 - n^{-1}$ (Mitzenmacher and Upfal, 2017, p125-126). We first use this bound for the incoming Y blocks and then again for the outgoing Z blocks, and combine them with a union bound to complete the proof.

C.3 Proof of Proposition 3.1

Proof.

$$(P_U(Z_t) x)_i = \sum_{j=1}^n Z_{ij} \cdot \mathbf{1}(i < j) \cdot x_j$$

$$= \sum_{j=1}^n \left(\sum_{r=1}^k U_{ir} (DV^T)_{rj} \right) \cdot x_j \cdot \mathbf{1}(i < j)$$

$$= \sum_{r=1}^k U_{ir} \sum_{j=1}^n (DV^T)_{rj} \cdot x_j \cdot \mathbf{1}(i < j)$$

$$= \sum_{r=1}^k U_{ir} \sum_{j=1}^n W_{rj} \cdot \mathbf{1}(i < j)$$

$$= \sum_{r=1}^k U_{ir} \sum_{j=i+1}^n W_{rj}$$

$$= \sum_{r=1}^k U_{ir} \tilde{W}_{ri}$$

$$= \langle U_{i\cdot}, \tilde{W}_i \rangle$$

C.4 Proof of Proposition 3.2

Proof. First observe that

$$\begin{aligned} \alpha^{(t)} &= \frac{1}{n-k} \sum_{i=k+1}^{n} \boldsymbol{\lambda}_{i}^{2} \left(\tilde{A}^{(t)} \right) \\ &= \frac{1}{n-k} \left[\sum_{i=1}^{n} \boldsymbol{\lambda}_{i}^{2} \left(\tilde{A}^{(t)} \right) - \sum_{i=1}^{k} \boldsymbol{\lambda}_{i}^{2} \left(\tilde{A}^{(t)} \right) \right] \\ &= \frac{1}{n-k} \left[\left\| \tilde{A}^{(t)} \right\|_{F}^{2} - \sum_{i=1}^{k} \boldsymbol{\lambda}_{i}^{2} \left(\tilde{A}^{(t)} \right) \right]. \end{aligned}$$

Further

$$\begin{split} \left\| \tilde{A}^{(t)} \right\|_{F}^{2} &= \left\| P_{\Omega}(A) + P_{\Omega}^{\perp} \left(Z^{(t)} \right) \right\|_{F}^{2} \\ &= \left\| P_{\tilde{\Omega}}(A) \right\|_{F}^{2} + \left\| P_{\Omega}^{\perp} \left(Z^{(t)} \right) \right\|_{F}^{2} \\ &= \left\| P_{\tilde{\Omega}}(A) \right\|_{F}^{2} + \left\| Z^{(t)} \right\|_{F}^{2} - \left\| P_{\Omega} \left(Z^{(t)} \right) \right\|_{F}^{2} \\ &= \left\| P_{\tilde{\Omega}}(A) \right\|_{F}^{2} + \left\| Z^{(t)} \right\|_{F}^{2} - \left\| P_{L} \left(Z^{(t)} \right) \right\|_{F}^{2} - \left\| P_{U} \left(Z^{(t)} \right) \right\|_{F}^{2}. \end{split}$$

Finally,

$$\begin{split} \left\| P_{U} \left(Z^{(t)} \right) \right\|_{F}^{2} &= \sum_{i=1}^{n} \sum_{j=1}^{n} \left\langle U_{i}, DV_{j}^{T} \right\rangle^{2} \mathbf{1} (i < j) \\ &= \sum_{i=1}^{n} \sum_{j=1}^{n} \left(\sum_{r=1}^{k} U_{ir} (DV)_{rj}^{T} \right)^{2} \mathbf{1} (i < j) \\ &= \sum_{i=1}^{n} \sum_{j=1}^{n} \left(\sum_{r=1}^{k} \sum_{q=1}^{k} U_{ir} (DV)_{rj}^{T} U_{iq} (DV)_{qj}^{T} \right) \mathbf{1} (i < j) \\ &= \sum_{r=1}^{k} \sum_{q=1}^{k} \left(\sum_{i=1}^{n} \sum_{j=1}^{n} U_{ir} (DV)_{rj}^{T} U_{iq} (DV)_{qj}^{T} \right) \mathbf{1} (i < j) \\ &= \sum_{r=1}^{k} \sum_{q=1}^{k} \left(\sum_{i=1}^{n} U_{ir} U_{iq} \sum_{j=1}^{n} (DV)_{rj}^{T} (DV)_{qj}^{T} \right) \mathbf{1} (i < j) \\ &= \sum_{r=1}^{k} \sum_{q=1}^{k} \left(\sum_{i=1}^{n} U_{ir} U_{iq} \sum_{j=i+1}^{n} (DV)_{rj}^{T} (DV)_{qj}^{T} \right) \\ &= \sum_{r=1}^{k} \sum_{q=1}^{k} \left(\sum_{i=1}^{n} U_{ir} U_{iq} \sum_{j=i+1}^{n} (DV)_{rj}^{T} (DV)_{qj}^{T} \right) \\ &= \sum_{r=1}^{k} \sum_{q=1}^{k} \left(\sum_{i=1}^{n} U_{ir}^{rq} V_{i}^{rq\Delta} \right) \\ &= \sum_{r=1}^{k} \sum_{q=1}^{k} \left\langle U^{rq}, V^{rq\Delta} \right\rangle, \end{split}$$

and putting all three of these pieces together completes the proof.

D Supplement to data analysis

This section reports the journals included in the data analysis and the factor hubs referenced in the main body of the paper.

Table 5: Journals considered in data analysis

#	Journal Title
1	Journal Of Statistical Software
2	Annual Review Of Statistics And Its Application
3	Econometrica
4	Journal Of The American Statistical Association
5	Journal Of The Royal Statistical Society Series B-Statistical Methodology
6	Statistical Science
7	R Journal

Table 5:	Journals	considered	in	data	analysis (continued)

#	Journal Title
9	Biostatistics
10	Statistics And Computing
11	Ieee-Acm Transactions On Computational Biology And Bioinformatics
12	Journal Of Business & Economic Statistics
13	Chemometrics And Intelligent Laboratory Systems
14	Multivariate Behavioral Research
15	International Statistical Review
16	Bayesian Analysis
17	Annals Of Statistics
18	Probabilistic Engineering Mechanics
19	British Journal Of Mathematical & Statistical Psychology
20	Annals Of Probability
21	Stochastic Environmental Research And Risk Assessment
22	Journal Of Computational And Graphical Statistics
23	Statistical Methods In Medical Research
24	Quality Technology And Quantitative Management
25	Journal Of The Royal Statistical Society Series A-Statistics In Society
26	Econometrics Journal
27	Probability Theory And Related Fields
28	Technometrics
29	Finance And Stochastics
30	Journal Of Quality Technology
31	Stata Journal
32	Open Systems & Information Dynamics
33	American Statistician
$\frac{34}{35}$	Statistics In Medicine Biometrics
36	Scandinavian Actuarial Journal
37	Annals Of Applied Statistics
38	Spatial Statistics
39 40	Journal Of Agricultural Biological And Environmental Statistics Journal Of Chemometrics
40	
41	Biometrika
42	Advances In Data Analysis And Classification
43	Journal Of The Royal Statistical Society Series C-Applied Statistics
44	Annals Of Applied Probability Bernoulli
45	
46	Statistical Papers
47	Statistical Modelling
48	Biometrical Journal
$\frac{49}{50}$	Stochastic Processes And Their Applications Statistical Analysis And Data Mining
	· ·
51	Stochastics And Partial Differential Equations-Analysis And Computations
52	Pharmaceutical Statistics
53 E 4	Insurance Mathematics & Economics
$\frac{54}{55}$	Quality Engineering Annales De L Institut Henri Poincare-Probabilites Et Statistiques
	Astin Bulletin
$\frac{56}{57}$	Random Matrices-Theory And Applications
$57 \\ 58$	Test
59	Computational Statistics & Data Analysis
60	Applied Stochastic Models In Business And Industry
61	Econometric Theory

62 Extremes

Table 5:	Journals	considered	in	data	analysis	(continued)

#	Journal Title
63	Journal Of Multivariate Analysis
64	Electronic Journal Of Probability
65	Journal Of Computational Biology
66	Environmetrics
67	Stochastic Analysis And Applications
68	Journal Of Applied Statistics
69	Statistica Neerlandica
70	Environmental And Ecological Statistics
71	Asta-Advances In Statistical Analysis
72	Statistica Sinica
73	Econometric Reviews
74	Scandinavian Journal Of Statistics
75	Journal Of Statistical Computation And Simulation
76	Oxford Bulletin Of Economics And Statistics
77	Combinatorics Probability & Computing
78	Electronic Journal Of Statistics
79	Journal Of Official Statistics
80	Journal Of Time Series Analysis
81	Methodology And Computing In Applied Probability
82	Lifetime Data Analysis
83	Probability In The Engineering And Informational Sciences
84 or	Sort-Statistics And Operations Research Transactions Statistical Applications In Genetics And Molecular Biology
85	Statistical Applications in Genetics And Molecular Biology
86	Stat
87	Stochastics-An International Journal Of Probability And Stochastic Processes
88	Annals Of The Institute Of Statistical Mathematics
89	Computational Statistics
90	Stochastics And Dynamics
91	Advances In Applied Probability
92	Statistics In Biopharmaceutical Research
93	Journal Of Theoretical Probability
94	Statistics & Probability Letters
95	Hacettepe Journal Of Mathematics And Statistics
96	Journal Of Statistical Planning And Inference
97	Metrika
98	Survey Methodology
99	International Journal Of Biostatistics
00	Law Probability & Risk
01	Revstat-Statistical Journal
.01	Canadian Journal Of Statistics-Revue Canadienne De Statistique
.03	Communications In Statistics-Simulation And Computation
.04	Statistics
05	Brazilian Journal Of Probability And Statistics
06	Alea-Latin American Journal Of Probability And Mathematical Statistics
06 07	Probability And Mathematical Statistics-Poland
07 08	Statistical Methods And Applications
08	Communications In Statistics-Theory And Methods
10	Journal Of Nonparametric Statistics
	•
11	Electronic Communications In Probability
12 12	Journal Of Biopharmaceutical Statistics Stochastia Modela
$13 \\ 14$	Stochastic Models Mathematical Population Studies
$14 \\ 15$	Journal Of Applied Probability
10	Journal Of Applied 1 (Obability
16	Sequential Analysis-Design Methods And Applications

116 Sequential Analysis-Design Methods And Applications

Table 5: Journals considered in data analysis (continued)

#	Journal Title
117	International Journal Of Game Theory
118	Infinite Dimensional Analysis Quantum Probability And Related Topics
119	Journal Of The Korean Statistical Society
120	Australian & New Zealand Journal Of Statistics
121	Esaim-Probability And Statistics
122	Theory Of Probability And Its Applications
123	Markov Processes And Related Fields
124	Utilitas Mathematica
125	Annals Of Mathematical Statistics

Table 6: Y (incoming citation) factor hubs

ID	Title	Cited by	Cites
y01	Variable Selection Via Nonconcave Penalized Likelihood And Its Oracle Properties	2804	14
y01	The Adaptive Lasso And Its Oracle Properties	2052	14
y01	Nearly Unbiased Variable Selection Under Minimax Concave Penalty	987	36
y01	One-Step Sparse Estimates In Nonconcave Penalized Likelihood Models	481	27
y01	Tuning Parameter Selectors For The Smoothly Clipped Absolute Deviation Method	407	17
y02	Sure Independence Screening For Ultrahigh Dimensional Feature Space	905	33
y02	Feature Screening Via Distance Correlation Learning	327	22
y02	Sure Independence Screening In Generalized Linear Models With Np-Dimensionality	305	24
y02	Model-Free Feature Screening For Ultrahigh-Dimensional Data	246	17
y02	Nonparametric Independence Screening In Sparse Ultra-High-Dimensional Additive Models	262	27
v03	Bayesian Measures Of Model Complexity And Fit	2107	38
y03	Prior Distributions For Variance Parameters In Hierarchical Models(Comment On An Article By Browne And Draper)	906	28
y03	Bayesian Image-Restoration, With 2 Applications In Spatial Statistics	797	3
y03	Winbugs - A Bayesian Modelling Framework: Concepts, Structure, And Extensibility	645	6
y03	Deviance Information Criteria For Missing Data Models	311	8
y04	On Asymptotically Optimal Confidence Regions And Tests For High-Dimensional Models	360	36
y04	Confidence Intervals For Low Dimensional Parameters In High Dimensional Linear Models	350	33
y04	Simultaneous Analysis Of Lasso And Dantzig Selector	617	16
y04	The Dantzig Selector:: Statistical Estimation When ${\cal P}$ Is Much Larger Than N	697	11
y04	Exact Post-Selection Inference, With Application To The Lasso	188	22
y05	Regression Models And Life-Tables	4087	21
y05	Cox Regression-Model For Counting-Processes - A Large Sample Study	1218	13
y05	Nonparametric-Estimation From Incomplete Observations	1853	11
y05	Partial Likelihood	933	6
y05	The Lasso Method For Variable Selection In The Cox Model	398	4
y06	Estimating Dimension Of A Model	3727	3
y06	Model-Based Clustering, Discriminant Analysis, And Density Estimation	594	43
y06	Some Comments On Cp	770	18
y06	Model-Based Gaussian And Non-Gaussian Clustering	429	16
y06	Regression And Time-Series Model Selection In Small Samples	457	12
y07	The Central Role Of The Propensity Score In Observational Studies For Causal Effects	1497	11

ID	Title	Cited by	Cites
y07	Stratification And Weighting Via The Propensity Score In Estimation Of Causal Treatment Effects: A Comparative Study	334	8
y07	Demystifying Double Robustness: A Comparison Of Alternative Strategies For Estimating A Population Mean From Incomplete Data	416	28
y07	Estimation Of Regression-Coefficients When Some Regressors Are Not Always Observed	1034	21
y07	Matching Methods For Causal Inference: A Review And A Look Forward	272	66
y08	Controlling The False Discovery Rate - A Practical And Powerful Approach To Multiple Testing	2025	(
y08	The Control Of The False Discovery Rate In Multiple Testing Under Dependency	644	2
y08	A Direct Approach To False Discovery Rates	555	Į
y08	Empirical Bayes Analysis Of A Microarray Experiment	445	-
y08	Strong Control, Conservative Point Estimation And Simultaneous Conservative Consistency Of False Discovery Rates: A Unified Approach	327	1(
v09	Sparse Inverse Covariance Estimation With The Graphical Lasso	754	
/09	High-Dimensional Graphs And Variable Selection With The Lasso	885	1:
/09	Model Selection And Estimation In The Gaussian Graphical Model	477	
709	A Constrained L_{1} Minimization Approach To Sparse Precision Matrix Estimation	320	1
709	Sparse Permutation Invariant Covariance Estimation	265	2
/10	Bayesian Analysis Of Some Nonparametric Problems	1373	
/10	A Constructive Definition Of Dirichlet Priors	711	
/10	Bayesian Density-Estimation And Inference Using Mixtures	724	1
/10	Gibbs Sampling Methods For Stick-Breaking Priors	496	3
/10	Mixtures Of Dirichlet Processes With Applications To Bayesian Nonparametric Problems	505	
/11	Sliced Inverse Regression For Dimension Reduction	930	2
/11	Sliced Inverse Regression For Dimension Reduction - Comment	488	
y11	An Adaptive Estimation Of Dimension Reduction Space	472	2
/11	On Directional Regression For Dimension Reduction	263	2
/11	On Principal Hessian Directions For Data Visualization And Dimension Reduction - Another Application Of Steins Lemma	317	2
y12	Regularization Paths For Generalized Linear Models Via Coordinate Descent	1124	1
/12	Regularization And Variable Selection Via The Elastic Net	1584	1
/12	Least Angle Regression	1259	1
$\sqrt{12}$	Flexible Smoothing With B-Splines And Penalties	1074	
$\sqrt{12}$	Pathwise Coordinate Optimization	410	
/13	Regression Shrinkage And Selection Via The Lasso	4759	
/13	Regularization And Variable Selection Via The Elastic Net	1584	1
/13	Least Angle Regression	1259	1
/13	Random-Effects Models For Longitudinal Data	1540	1
/13	The Bayesian Lasso	568	1
/14	An Explicit Link Between Gaussian Fields And Gaussian Markov Random Fields: The Stochastic Partial Differential Equation Approach	512	5
/14	Approximate Bayesian Inference For Latent Gaussian Models By Using Integrated Nested Laplace Approximations	812	10
$\sqrt{14}$	Stationary Process Approximation For The Analysis Of Large Spatial Datasets	380	1
$\sqrt{14}$	Fixed Rank Kriging For Very Large Spatial Data Sets	347	1
y14	Hierarchical Nearest-Neighbor Gaussian Process Models For Large Geostatistical Datasets	190	2
y15	Empirical Likelihood Ratio Confidence-Intervals For A Single Functional	1115	
y15	Empirical Likelihood Ratio Confidence-Regions	913	1
y15	Empirical Likelihood And General Estimating Equations	877	1
y15	Empirical Likelihood For Linear-Models	371	2
y15	Methodology And Algorithms Of Empirical Likelihood	241	1

Table 6: Y (incoming citation) factor hubs (continued)

ID	Title	Cited by	Cites
y16 y16	Longitudinal Data-Analysis Using Generalized Linear-Models Improving Generalised Estimating Equations Using Quadratic Inference Functions	$2624 \\ 235$	$\begin{array}{c} 11 \\ 13 \end{array}$
y16	Longitudinal Data-Analysis For Discrete And Continuous Outcomes	516	16
y16	Approximate Inference In Generalized Linear Mixed Models	1345	41
y16	Quasi-Likelihood Functions, Generalized Linear-Models, And Gauss-Newton Method	618	3
y17	Functional Data Analysis For Sparse Longitudinal Data	640	24
y17	Functional Linear Regression Analysis For Longitudinal Data	342	19
y17	Methodology And Convergence Rates For Functional Linear Regression	295	12
y17	Prediction In Functional Linear Regression	263	20
y17	Generalized Functional Linear Models	280	20
y18	A Class Of Distributions Which Includes The Normal Ones	886	5
y18	The Multivariate Skew-Normal Distribution	632	8
y18	Statistical Applications Of The Multivariate Skew Normal Distribution	490	6
y18	Distributions Generated By Perturbation Of Symmetry With Emphasis On A Multivariate Skew <i>T</i> -Distribution	480	17
y18	A General Class Of Multivariate Skew-Elliptical Distributions	297	3
y19	Regression Quantiles	1603	21
y19	Bayesian Quantile Regression	286	7
y19	Composite Quantile Regression And The Oracle Model Selection Theory	291	6
y19	Gibbs Sampling Methods For Bayesian Quantile Regression	154	19
y19	Goodness Of Fit And Related Inference Processes For Quantile Regression	210	12
y20	Bayes Factors	1553	56
y20	Variable Selection Via Gibbs Sampling	781	8
y20	The Bayesian Lasso	568	11
y20	Reversible Jump Markov Chain Monte Carlo Computation And Bayesian Model Determination	1193	12
y20	The Horseshoe Estimator For Sparse Signals	354	14
y21	Inference And Missing Data	1905	9
y21	Estimation Of Regression-Coefficients When Some Regressors Are Not Always Observed	1034	21
y21	Adjusting For Nonignorable Drop-Out Using Semiparametric Nonresponse Models	480	35
y21	Pattern-Mixture Models For Multivariate Incomplete Data	352	14
y21	A Generalization Of Sampling Without Replacement From A Finite Universe	1160	5
y22	Closed Testing Procedures With Special Reference To Ordered Analysis Of Variance	557	6
y22	Evaluation Of Experiments With Adaptive Interim Analyses	277	7
y22	Adaptive Sample Size Calculations In Group Sequential Trials	241	16
y22	A Simple Sequentially Rejective Multiple Test Procedure	748	3
y22	Multiple Testing Procedure For Clinical-Trials	621	1
y23	Flexible Smoothing With B-Splines And Penalties	1074	7
y23	Approximate Inference In Generalized Linear Mixed Models	1345	41
y23	Random-Effects Models For Longitudinal Data	1540	11
y23	Approximate Bayesian Inference For Latent Gaussian Models By Using Integrated Nested Laplace Approximations	812	109
y23	Selecting The Number Of Knots For Penalized Splines	314	10
y24	On The Distribution Of The Largest Eigenvalue In Principal Components Analysis	486	7
y24	Covariance Regularization By Thresholding	399	20
y24	Regularized Estimation Of Large Covariance Matrices	392	14
y24	Large Covariance Estimation By Thresholding Principal Orthogonal	214	63
y24	Complements Determining The Number Of Factors In Approximate Factor Models	434	5

Table 6: Y (incoming citation) factor hubs (continued)

ID	Title	Cited by	Cites
y25	Monte-Carlo Sampling Methods Using Markov Chains And Their Applications	1431	4
y25	Sampling-Based Approaches To Calculating Marginal Densities	1695	9
y25	Reversible Jump Markov Chain Monte Carlo Computation And Bayesian Model Determination	1193	12
y25	Markov-Chains For Exploring Posterior Distributions	924	11
y25	The Calculation Of Posterior Distributions By Data Augmentation	1035	5
y26	Generalized Partially Linear Single-Index Models	522	12
y26	Profile Likelihood Inferences On Semiparametric Varying-Coefficient Partially Linear Models	360	24
y26	Penalized Spline Estimation For Partially Linear Single-Index Models	329	17
y26	Optimal Smoothing In Single-Index Models	386	4
y26	Statistical Estimation In Varying Coefficient Models	329	14
y27	Estimation Of Regression-Coefficients When Some Regressors Are Not Always Observed	1034	21
y27	A Generalization Of Sampling Without Replacement From A Finite Universe	1160	Ę
y27	Demystifying Double Robustness: A Comparison Of Alternative Strategies For Estimating A Population Mean From Incomplete Data	416	28
y27	Doubly Robust Estimation In Missing Data And Causal Inference Models	422	16
y27	Cox Regression-Model For Counting-Processes - A Large Sample Study	1218	13
y28	Estimating Individualized Treatment Rules Using Outcome Weighted Learning	280	20
y28	A Robust Method For Estimating Optimal Treatment Regimes	210	10
y28	Performance Guarantees For Individualized Treatment Rules	219	22
y28	Estimating Optimal Treatment Regimes From A Classification Perspective	117	1
y28	New Statistical Learning Methods For Estimating Optimal Dynamic Treatment Regimes	96	20
y29	Ridge Regression - Biased Estimation For Nonorthogonal Problems	1402	-
y29	Regularization And Variable Selection Via The Elastic Net	1584	1
y29	Performance Of Some New Ridge Regression Estimators	233	1
y29	A New Class Of Biased Estimate In Linear-Regression	257	į
y29	Monte-Carlo Evaluation Of Some Ridge-Type Estimators	263	8
y30	Estimation In A Cox Proportional Hazards Cure Model	279	10
y30	Survival Curve For Cancer Patients Following Treatment	319	;
y30	A Mixture Model Combining Logistic-Regression With Proportional Hazards Regression	258	į
y30	The Use Of Mixture-Models For The Analysis Of Survival-Data With Long-Term Survivors	343	(
y30	A Nonparametric Mixture Model For Cure Rate Estimation	211	1:

Table 6: Y (incoming citation) factor hubs (continued)

Table 7: Z (outgoing citation) factor hubs

ID	Title	Cited by	Cites
z01	Scad-Penalized Regression In Additive Partially Linear Proportional Hazards	3	37
	Models With An Ultra-High-Dimensional Linear Part		
z01	Scad-Penalized Least Absolute Deviation Regression In High-Dimensional Models	5	29
z01	Regularization Parameter Selections Via Generalized Information Criterion	102	27
z01	Partially Linear Structure Selection In Cox Models With Varying Coefficients	11	43
z01	Variable Selection And Estimation Using A Continuous Approximation To The L	1	28
	₀ Penalty		
z02	Bayesian Statistics In Medicine: A 25 Year Review	23	511
z02	Construction Of Optimal Multi-Level Supersaturated Designs	47	32
z02	Methodological Issues With Adaptation Of Clinical Trial Design	12	41
z02	$E(\chi^2)$ -Optimal Mixed-Level Supersaturated Designs	18	32
z02	Optimal Multi-Level Supersaturated Designs Constructed From Linear And	7	23
	Quadratic Functions		

ID	Title	Cited by	Cites
z03	Are Nonprofit Antipoverty Organizations Located Where They Are Needed? A Spatial Analysis Of The Greater Hartford Region	1	21
z03	Space-Time Interactions In Bayesian Disease Mapping With Recent Tools: Making Things Easier For Practitioners	0	25
z03	Bayesian Shared Spatial-Component Models To Combine And Borrow Strength Across Sparse Disease Surveillance Sources	2	25
z03 z03	Some Recent Work On Multivariate Gaussian Markov Random Fields Bayesian Disease Mapping: Past, Present, And Future	$ 19 \\ 5 $	63 98
z04	Maximum Likelihood Estimation In Semiparametric Regression Models With	204	53
z04	Censored Data Estimation For High-Dimensional Linear Mixed-Effects Models Using L_1 -Penalization	47	24
z04	Shared Frailty Models For Recurrent Events And A Terminal Event	173	22
z04	The Adaptive And The Thresholded Lasso For Potentially Misspecified Models (And A Lower Bound For The Lasso)	42	2
z04	A General Theory Of Concave Regularization For High-Dimensional Sparse Estimation Problems	83	3
z05	An Overview Of Semiparametric Models In Survival Analysis	5	7
z05	Fifty Years Of The Cox Model	1	4
z05	Marginal Screening For High-Dimensional Predictors Of Survival Outcomes	2	5
z05	Biometrika Highlights From Volume 28 Onwards	2	60
205	Nonparametric Inference For Right-Censored Data Using Smoothing Splines	0	3
z06	Asymmetric Clusters And Outliers: Mixtures Of Multivariate Contaminated Shifted Asymmetric Laplace Distributions	11	6
206	The Multivariate Leptokurtic-Normal Distribution And Its Application In Model-Based Clustering	25	5
z06	A Mixture Of Generalized Hyperbolic Distributions	60	3
206	Clustering, Classification, Discriminant Analysis, And Dimension Reduction Via Generalized Hyperbolic Mixtures	6	3
z06	Mixtures Of Multivariate Contaminated Normal Regression Models	18	6
z07	Matching Methods For Causal Inference: A Review And A Look Forward	272	6
207	Covariate Balancing Propensity Score	148	3
z07	Balancing Vs Modeling Approaches To Weighting In Practice	13	3
207	Globally Efficient Non-Parametric Inference Of Average Treatment Effects By Empirical Balancing Calibration Weighting	50	3
z07	Calibration Techniques Encompassing Survey Sampling, Missing Data Analysis And Causal Inference	0	7
z08	A Review Of Modern Multiple Hypothesis Testing, With Particular Attention To The False Discovery Proportion	40	7
208	Multiple Hypothesis Testing In Genomics	21	6
z08	Adaptive False Discovery Rate Control For Heterogeneous Data	7	3
208	Power-Enhanced Multiple Decision Functions Controlling Family-Wise Error And False Discovery Rates	20	3
208	Covariate-Assisted Ranking And Screening For Large-Scale Two-Sample Inference	29	6
209	Experiments In Stochastic Computation For High-Dimensional Graphical Models	95	1
z09	Covariance Matrix Selection And Estimation Via Penalised Normal Likelihood	159	1
209	Evaluation Of Community-Intervent Ion Trials Via Generalized Linear Mixed Models	6	1
z09	Monte Carlo Method For Computing The Marginal Likelihood In Nondecomposable Gaussian Graphical Models	67	
z09	The Analysis Of Ordered Categorical Data: An Overview And A Survey Of Recent Developments - Discussion	0	17
z10	Mixture Models With A Prior On The Number Of Components	70	6
z10 z10	The Nested Dirichlet Process	70 69	3
z10 z10	A Comparative Review Of Variable Selection Techniques For Covariate	9	4
	Dependent Dirichlet Process Mixture Models	- -	

D	Title	Cited by	Cites
:10	Bayesian Dynamic Density Estimation	33	28
10	Some Issues In Nonparametric Bayesian Modelling Using Species Sampling Models	23	57
11	A Review On Dimension Reduction	59	74
11	Sufficient Dimension Reduction Via Inverse Regression: A Minimum Discrepancy Approach	179	35
11	Feature Filter For Estimating Central Mean Subspace And Its Sparse Solution	1	53
11	Covariate Information Matrix For Sufficient Dimension Reduction A Structured Covariance Ensemble For Sufficient Dimension Reduction	4	46
$11 \\ 12$	Modeling Multiple Regimes In Financial Volatility With A Flexible Coefficient	0 9	47 30
12	Garch(1,1) Model Automated Inference And Learning In Modeling Financial Volatility	34	24
12	Pseudo-Maximum Likelihood Estimation Of $Arch(\infty)$ Models	27	22
12	A Double Ar(P) Model:: Structure And Estimation	43	30
12	Break Detection In The Covariance Structure Of Multivariate Time Series Models	139	27
13	A Tutorial On The Lasso Approach To Sparse Modeling	24	16
13	Regularized Partial Least Squares With An Application To Nmr Spectroscopy	6	22
13	Sparse Partial Least Squares Regression For Simultaneous Dimension Reduction And Variable Selection	145	24
13	Penalized Classification Using Fisher's Linear Discriminant	96	24
13	Alternative Penalty Functions For Penalized Likelihood Principal Components	0	9
14	Approximate Bayesian Inference For Latent Gaussian Models By Using Integrated Nested Laplace Approximations	812	109
14	High-Dimensional Bayesian Geostatistics	23	51
14	Space-Time Covariance Functions	164	17
14	A Case Study Competition Among Methods For Analyzing Large Spatial Data	111	52
14	An Explicit Link Between Gaussian Fields And Gaussian Markov Random Fields: The Stochastic Partial Differential Equation Approach	512	55
15	A Review Of Empirical Likelihood Methods For Time Series	18	76
15	A Review On Empirical Likelihood Methods For Regression	81	63
15	Empirical Likelihood For A Varying Coefficient Model With Longitudinal Data	133	34
15	Empirical Likelihood For Single-Index Models	65	29
15	Smoothed Empirical Likelihood Methods For Quantile Regression Models	47	30
16	Improving The Correlation Structure Selection Approach For Generalized Estimating Equations And Balanced Longitudinal Data	19	29
16	Finite Sample Adjustments In Estimating Equations And Covariance Estimators For Intracluster Correlations	21	32
16	Criterion For The Simultaneous Selection Of A Working Correlation Structure And Either Generalized Estimating Equations Or The Quadratic Inference Function Approach	10	34
16	A Modified Pseudolikelihood Approach For Analysis Of Longitudinal Data	9	31
16	Effect Partitioning In Cross-Sectionally Clustered Data Without Multilevel Models	0	46
17	Methods For Scalar-On-Function Regression	58	124
17	A Survey Of Functional Principal Component Analysis	24	88
17	Functional Response Models	70	21
17	Dynamic Relations For Sparsely Sampled Gaussian Processes	4	59
17	Functional Modelling And Classification Of Longitudinal Data	97	45
18	An Overview On The Progeny Of The Skew-Normal Family-A Personal Perspective	4	104
18	A Unified View On Skewed Distributions Arising From Selections	106	37
18	The Skew-Normal Distribution And Related Multivariate Families	255	36
18	On Mixtures Of Skew Normal And Skew T-Distributions	76	28
	Model-Based Clustering And Classification With Non-Normal Mixture	38	32

ID	Title	Cited by	Cites
z19	Posterior Inference In Bayesian Quantile Regression With Asymmetric Laplace Likelihood	33	49
z19	Multiple Quantile Modeling Via Reduced-Rank Regression	1	37
z19	Bayesian Model Selection In Ordinal Quantile Regression	6	49
z19	Model Selection In Binary And Tobit Quantile Regression Using The Gibbs Sampler	23	37
z19	Linear Quantile Mixed Models	51	45
z20	Bayesian Approaches To Variable Selection: A Comparative Study From Practical Perspectives	4	78
z20	Prior Distributions For Objective Bayesian Analysis	27	141
z20	Mixtures Of G Priors For Bayesian Variable Selection	279	22
z20	Transdimensional Markov Chains: A Decade Of Progress And Future Perspectives	30	57
z20	Hierarchical Bayesian Formulations For Selecting Variables In Regression Models	9	49
z21	A Brief Review Of Approaches To Non-Ignorable Non-Response	4	68
z21	Missing-Data Methods For Generalized Linear Models: A Comparative Review	148	64
z21	Analysis Of Longitudinal Data With Drop-Out: Objectives, Assumptions And A Proposal	40	53
z21	Formal And Informal Model Selection With Incomplete Data	5	55
z21	Missing Data Methods In Longitudinal Studies: A Review	76	79
z22	Group Sequential And Adaptive Designs - A Review Of Basic Concepts And Points Of Discussion	12	76
z22	Twenty-Five Years Of Confirmatory Adaptive Designs: Opportunities And Pitfalls	53	113
z22	Adaptive Seamless Designs: Selection And Prospective Testing Of Hypotheses	31	61
z22	Adaptive Designs For Confirmatory Clinical Trials	90	56
z22	An Adaptive Confirmatory Trial With Interim Treatment Selection: Practical Experiences And Unbalanced Randomization	6	49
z23	Semiparametric Regression During 2003-2007	58	219
z23	Twenty Years Of P-Splines	42	103
z23	Fast Stable Restricted Maximum Likelihood And Marginal Likelihood Estimation Of Semiparametric Generalized Linear Models	224	35
z23	Generalized Structured Additive Regression Based On Bayesian P-Splines	116	34
z23	Tutorial In Biostatistics: Spline Smoothing With Linear Mixed Models	11	27
z24	Random Matrix Theory In Statistics: A Review	53	148
z24	Estimating Structured High-Dimensional Covariance And Precision Matrices: Optimal Rates And Adaptive Estimation	63	96
z24	Recent Developments In High Dimensional Covariance Estimation And Its Related Issues, A Review	2	54
z24	Large Covariance Estimation By Thresholding Principal Orthogonal Complements	214	63
z24	An Overview Of The Estimation Of Large Covariance And Precision Matrices	58	58
z25	Bayesian Computation: A Summary Of The Current State, And Samples Backwards And Forwards	20	101
z25	The Hastings Algorithm At Fifty	7	78
z25	A Short History Of Markov Chain Monte Carlo: Subjective Recollections From Incomplete Data	17	68
z25	Riemann Manifold Langevin And Hamiltonian Monte Carlo Methods	208	70
z25	Unbiased Markov Chain Monte Carlo Methods With Couplings	24	77
z26	Nonparametric Inference With Generalized Likelihood Ratio Tests	46	67
z26	Statistical Inference In Partially-Varying-Coefficient Single-Index Model	26	27
z26	Varying Coefficient Regression Models: A Review And New Developments	40	64
z26	Profile Likelihood Inferences On Semiparametric Varying-Coefficient Partially Linear Models	360	24
z26	Efficient Estimation Of A Semiparametric Partially Linear Varying Coefficient Model	96	26

ID	Title	Cited by	Cites
z27	Joint Modeling Of Longitudinal And Time-To-Event Data: An Overview	341	36
z27	Missing Data Methods In Longitudinal Studies: A Review	76	79
z27	Joint Modeling Of Longitudinal And Survival Data Via A Common Frailty	22	21
z27	Joint Longitudinal-Survival-Cure Models And Their Application To Prostate Cancer	64	34
z27	Latent Variable Modelling: A Survey	20	67
z28	Causal Inference Using Potential Outcomes: Design, Modeling, Decisions	175	32
z28	Instrumental Variables: An Econometrician's Perspective	25	88
z28	Causal Inference: A Missing Data Perspective	21	104
z28	Defining And Estimating Intervention Effects For Groups That Will Develop An Auxiliary Outcome	39	29
z28	A Refreshing Account Of Principal Stratification	18	34
z29	Modified Liu-Type Estimator Based On (Rk) Class Estimator	17	18
z29	A Simulation Study On Some Restricted Ridge Regression Estimators	12	17
z29	Performance Of Kibria's Method For The Heteroscedastic Ridge Regression Model: Some Monte Carlo Evidence	20	24
z29	Combining The Unrestricted Estimators Into A Single Estimator And A Simulation Study On The Unrestricted Estimators	3	19
z29	Consistent Estimation Approach To Tackling Collinearity And Berkson-Type Measurement Error In Linear Regression Using Adjusted Wald-Type Estimator	2	21
z30	Piecewise Linear Approximations For Cure Rate Models And Associated Inferential Issues	20	44
z30	Proportional Hazards Under Conway-Maxwell-Poisson Cure Rate Model And Associated Inference	8	31
z30	A Support Vector Machine-Based Cure Rate Model For Interval Censored Data	0	50
z30	A Flexible Family Of Transformation Cure Rate Models	13	39
z30	A New Approach To Modeling The Cure Rate In The Presence Of Interval Censored Data	2	45

E Sensitivity to rank

This section contains supplementary results for estimates using varying rank k.

E.1 Y keywords as rank varies

Table 8: Keywords for Y (incoming citation) factors - k = 5, ℓ_z = 1e+05, ℓ_y = 50000

Factor Name	Top words	ID
y1	selection, lasso, variable, regression, via, dimensional	y1
y2	dimension, models, skew, mixture, model, selection	y2
y3	survival, data, regression, censored, semiparametric, models	y3
y4	false, discovery, multiple, testing, rate, high	y4
y5	bayesian, dirichlet, models, spatial, priors, mixture	y5

Table 9: Keywords for Y (incoming citation) factors - k = 10, ℓ_z = 1e+05, ℓ_y = 50000

Factor Name	Top words	ID
y01	selection, lasso, variable, regression, via, penalized	y01
y02	bayesian, models, spatial, mixed, longitudinal, monte	y02
y03	covariance, graphical, sparse, high, dimensional, lasso	y03
y04	survival, censored, hazards, proportional, data, regression	y04
y05	mixture, model, clustering, skew, selection, mixtures	y05
y06	false, discovery, multiple, testing, rate, controlling	y06
y07	propensity, causal, score, treatment, missing, effects	y07
y08	dimension, reduction, regression, sliced, inverse, sufficient	y08
y09	bayesian, dirichlet, nonparametric, mixture, mixtures, priors	y09
y10	likelihood, empirical, models, regression, longitudinal, quantile	y10

Table 10: Keywords for Y (incoming citation) factors - k = 20, ℓ_z = 1e+05, ℓ_y = 50000

Factor Name	Top words	ID
y01	selection, variable, penalized, oracle, nonconcave, lasso	y01
y02	screening, dimensional, ultrahigh, feature, independence, high	y02
y03	bayesian, models, complexity, disease, longitudinal, model	y03
y04	high, dimensional, lasso, selection, models, sparse	y04
y05	survival, censored, hazards, proportional, cox, data	y05
y06	model, clustering, mixture, dimension, selection, mixtures	y06
y07	false, discovery, multiple, testing, rate, controlling	y07
y08	propensity, causal, treatment, score, observational, effects	y08
y09	dirichlet, bayesian, nonparametric, mixture, mixtures, priors	y09
y10	covariance, graphical, sparse, estimation, high, dimensional	y10
y11	dimension, reduction, regression, sliced, inverse, sufficient	y11
y12	longitudinal, data, models, generalized, linear, estimating	y12
y13	spatial, gaussian, models, datasets, covariance, large	y13
y14	empirical, likelihood, confidence, ratio, semiparametric, partially	y14
y15	lasso, selection, regression, via, shrinkage, regularization	y15
y16	functional, regression, longitudinal, linear, principal, data	y16
y17	skew, normal, distributions, multivariate, distribution, t	y17
y18	quantile, regression, quantiles, estimation, censored, models	y18
y19	missing, data, imputation, longitudinal, nonignorable, models	y19

Table 11: Keywords for Y (incoming citation) factors - $k = 40$, $\ell_z = 1e+05$, $\ell_y = 5$	60000
---	-------

Factor Name	Top words	ID
y01	lasso, selection, variable, oracle, elastic, net	y01
y02	screening, dimensional, ultrahigh, feature, independence, high	y02
y03	coordinate, descent, regularization, paths, selection, lasso	y03
y04	bayesian, models, complexity, disease, fit, model	y04
y05	high, dimensional, lasso, supersaturated, selection, confidence	y05
y06	survival, censored, hazards, proportional, regression, cox	y06
y07	model, clustering, mixture, selection, dimension, mixtures	y07
y08	false, discovery, multiple, rate, testing, controlling	y08
y09	missing, estimation, semiparametric, treatment, sampling, data	y09
y10	graphical, covariance, sparse, lasso, estimation, high	y10
y11	dirichlet, bayesian, nonparametric, mixture, mixtures, priors	y11
y12	dimension, reduction, regression, sliced, inverse, sufficient	y12
y13	empirical, likelihood, confidence, ratio, intervals, regions	y13
y14	propensity, score, causal, effects, observational, treatment	y14
y15	spatial, covariance, datasets, large, gaussian, temporal	y15
y16	longitudinal, data, generalized, models, estimating, binary	y16
y17	functional, regression, principal, data, linear, longitudinal	y17
y18	lasso, selection, shrinkage, regression, via, variable	y18
y19	skew, normal, distributions, multivariate, distribution, t	y19
y20	quantile, regression, quantiles, censored, bayesian, median	y20
y21	missing, imputation, data, nonignorable, multiple, longitudinal	y21
y22	bayesian, selection, variable, priors, posterior, prior	y22
y23	models, spatial, mixed, bayesian, generalized, approximate	y23
y24	extreme, extremes, tail, max, value, stable	y24
y25	change, point, detection, series, charts, control	y25
y26	trials, clinical, adaptive, multiple, sequential, group	y26
y27	coefficient, models, varying, index, single, partially	y27
y28	covariance, matrices, high, dimensional, large, matrix	y28
y29	monte, carlo, markov, metropolis, bayesian, chain	y29
y30	longitudinal, joint, mixed, models, data, effects	y30
y31	ridge, regression, biased, estimators, estimator, liu	y31
y32	garch, series, autoregressive, time, models, volatility	y32
y33	cure, survival, mixture, rate, model, censored	y33
y34	treatment, regimes, causal, trials, individualized, learning	y34
y35	splines, smoothing, additive, regression, penalized, spline	y35
y36	bayesian, bayes, factors, selection, model, priors	y36
y37	depth, functional, multivariate, robust, data, outlier	y37
y38	recurrent, events, event, data, semiparametric, failure	y38
y39	selection, variable, penalized, nonconcave, oracle, likelihood	y39
y40	bootstrap, jackknife, nonparametric, lecture, density, estimation	y40

Table 12: Keywords for Z (outgoing citation) factors - k = 5, ℓ_z = 1e+05, ℓ_y = 50000

Factor Name	Top words	ID
z1	selection, variable, high, dimensional, lasso, regression	z1
z2	models, model, selection, bayesian, clustering, data	z2
z3	data, survival, semiparametric, hazards, longitudinal, censored	z3
z4	false, discovery, high, multiple, testing, dimensional	z4
z5	bayesian, models, spatial, modeling, dirichlet, hierarchical	z5

Table 13: Keywords for Z (outgoing citation) factors - k = 10, ℓ_z = 1e+05, ℓ_y = 50000

Factor Name	Top words	ID
z01	selection, variable, high, dimensional, regression, lasso	z01
z02	bayesian, models, spatial, data, longitudinal, modeling	z02
z03	high, graphical, dimensional, sparse, covariance, matrix	z03
z04	survival, hazards, data, censored, cox, model	z 04
z05	selection, model, clustering, mixture, models, skew	z05
z06	false, discovery, testing, multiple, rate, high	z06
z07	causal, missing, propensity, treatment, score, effects	z07
z08	dimension, reduction, sufficient, index, single, regression	z08
z09	bayesian, dirichlet, nonparametric, mixture, clustering, semiparametric	z09
z10	empirical, likelihood, quantile, models, longitudinal, data	z1(

Table 14: Keywords for Z (outgoing citation) factors - k = 20, $\ell_z = 1e+05$, $\ell_y = 50000$

Factor Name	Top words	ID
z01	selection, variable, dimensional, high, penalized, regression	z0.
z02	screening, adaptive, dimensional, clinical, trials, ultrahigh	z02
z03	bayesian, models, spatial, model, data, longitudinal	z0
z04	high, dimensional, selection, lasso, models, sparse	z0
z05	survival, hazards, censored, data, cox, model	z0
z06	selection, clustering, model, mixture, models, mixtures	z0
z07	false, discovery, testing, multiple, rate, microarray	z0
z08	causal, treatment, propensity, score, effects, observational	z0
z09	bayesian, dirichlet, nonparametric, mixture, clustering, semiparametric	z0
z10	graphical, high, covariance, dimensional, sparse, matrix	z1
z11	dimension, reduction, sufficient, index, single, inverse	z1
z12	longitudinal, data, models, generalized, mixed, binary	z1
z13	spatial, models, temporal, spatio, bayesian, gaussian	z1
z14	empirical, likelihood, inference, partially, missing, models	z1
z15	selection, lasso, regression, sparse, high, variable	z1
z16	functional, regression, data, longitudinal, varying, linear	z1
z17	skew, normal, distributions, multivariate, t, distribution	z1
z18	quantile, regression, models, varying, index, quantiles	z1
z19	missing, data, longitudinal, imputation, with, nonignorable	z1
z20	bayesian, selection, variable, models, priors, model	z2

Table 15: Keywords for Z (outgoing citation) factors - k = 40, ℓ_z = 1e+05, ℓ_y = 50000

Factor Name	Top words	ID
z01	selection, lasso, variable, high, dimensional, sparse	z01
z02	screening, dimensional, high, ultrahigh, feature, variable	z02
z03	adaptive, clinical, trials, sequential, designs, group	z03
z04	bayesian, models, spatial, model, data, hierarchical	z04
z05	high, dimensional, supersaturated, designs, selection, regression	z05
z06	survival, hazards, censored, cox, data, proportional	z06
z07	selection, clustering, model, mixture, models, mixtures	z07
z08	false, discovery, testing, multiple, rate, microarray	z08
z09	missing, treatment, estimation, with, data, robust	z09
z10	graphical, high, dimensional, sparse, lasso, models	z10
z11	bayesian, dirichlet, nonparametric, mixture, clustering, semiparametric	z11
z12	dimension, reduction, sufficient, index, inverse, sliced	z12
z13	empirical, likelihood, inference, missing, partially, models	z13
z14	propensity, causal, score, treatment, effects, observational	z14
z15	spatial, temporal, spatio, gaussian, covariance, modeling	z15
z16	longitudinal, data, binary, generalized, estimating, clustered	z16
z17	functional, regression, data, linear, principal, longitudinal	z17
z18	selection, high, lasso, sparse, dimensional, variable	z18
z19	skew, normal, distributions, multivariate, t, distribution	z19
z20	quantile, regression, quantiles, composite, censored, expectile	z20
z21	missing, imputation, data, longitudinal, with, nonignorable	z21
z22	bayesian, selection, variable, priors, regression, shrinkage	z22
z23	mixed, models, spatial, effects, bayesian, data	z23
z24	extreme, extremes, tail, copula, dependence, value	z24
z25	change, detection, point, monitoring, high, series	z25
z26	multiple, trials, clinical, adaptive, testing, procedures	z26
z27	varying, coefficient, index, models, single, partially	z27
z28	high, dimensional, covariance, matrices, matrix, factor	z28
z29	bayesian, monte, carlo, mcmc, metropolis, markov	z29
z30	longitudinal, joint, mixed, data, models, effects	z30
z31	ridge, regression, estimator, liu, linear, model	z31
z32	garch, volatility, models, series, time, autoregressive	z32
z33	cure, model, survival, rate, data, mixture	z33
z34	treatment, causal, effects, instrumental, regimes, randomized	z34
z35	splines, penalized, additive, models, regression, spline	z35
z36	bayesian, model, selection, models, averaging, bayes	z36
z37	depth, functional, robust, multivariate, based, data	z37
z38	recurrent, event, data, events, semiparametric, terminal	z38
z39	selection, variable, high, dimensional, penalized, regression	z39
z40	bootstrap, censored, estimation, data, nonparametric, inference	z40

E.2 Z keywords as rank varies

E.3 Mixing matrix as rank varies

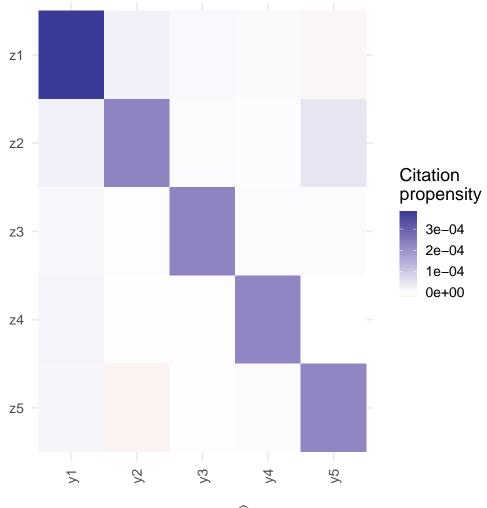


Figure 7: \widehat{B} when k = 5

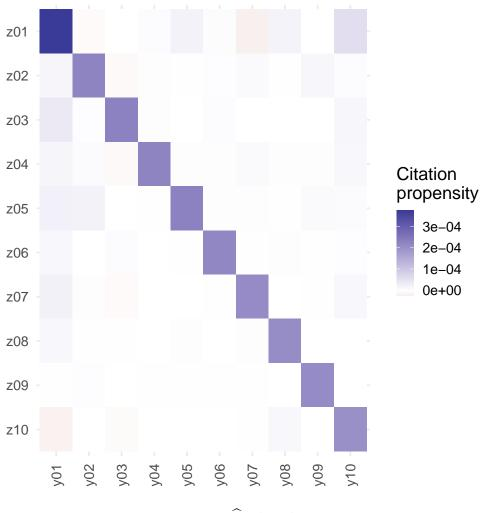


Figure 8: \widehat{B} when k=10

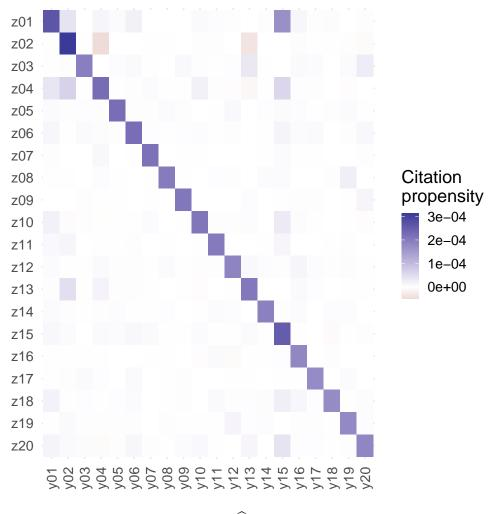


Figure 9: \widehat{B} when k = 20

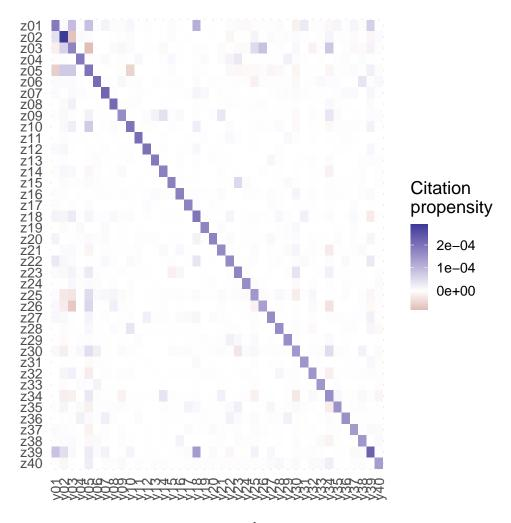


Figure 10: \widehat{B} when k = 40

E.4 Y hubs as rank varies

Table 16: Y (incoming citation) factor hubs - k = 5, ℓ_z = 1e+05, ℓ_y = 50000

ID	Title	Cited by	Cites
y1	Regression Shrinkage And Selection Via The Lasso	4759	8
y1	Variable Selection Via Nonconcave Penalized Likelihood And Its Oracle	2804	14
	Properties		
y1	The Adaptive Lasso And Its Oracle Properties	2052	14
y2	Estimating Dimension Of A Model	3727	3
y2	Bayes Factors	1553	56
y2	Bayesian Measures Of Model Complexity And Fit	2107	38
y3	Regression Models And Life-Tables	4087	21
y3	Cox Regression-Model For Counting-Processes - A Large Sample Study	1218	13
y3	Longitudinal Data-Analysis Using Generalized Linear-Models	2624	11
y4	Controlling The False Discovery Rate - A Practical And Powerful Approach To Multiple Testing	2025	9
y4	The Control Of The False Discovery Rate In Multiple Testing Under Dependency	644	21
y4	A Direct Approach To False Discovery Rates	555	5

Table 16: Y (incoming citation) factor hubs - k = 5, ℓ_z = 1e+05, ℓ_y = 50000 (continued)

ID	Title	Cited by	Cites
y5 y5 y5	Bayesian Measures Of Model Complexity And Fit Bayesian Analysis Of Some Nonparametric Problems A Constructive Definition Of Dirichlet Priors	$2107 \\ 1373 \\ 711$	38 4 6

Table 17: Y (incoming citation) factor hubs - k = 10, $\ell_{\rm z}$ = 1e+05, $\ell_{\rm y}$ = 50000

ID	Title	Cited by	Cites
y01	Regression Shrinkage And Selection Via The Lasso	4759	8
y01	Variable Selection Via Nonconcave Penalized Likelihood And Its Oracle Properties	2804	14
y01	The Adaptive Lasso And Its Oracle Properties	2052	14
y02	Bayesian Measures Of Model Complexity And Fit	2107	38
y02	Approximate Bayesian Inference For Latent Gaussian Models By Using Integrated Nested Laplace Approximations	812	109
y02	Prior Distributions For Variance Parameters In Hierarchical Models(Comment On An Article By Browne And Draper)	906	28
y03	Sparse Inverse Covariance Estimation With The Graphical Lasso	754	2
y03	High-Dimensional Graphs And Variable Selection With The Lasso	885	12
y03	Model Selection And Estimation In The Gaussian Graphical Model	477	8
y04	Regression Models And Life-Tables	4087	21
y04	Cox Regression-Model For Counting-Processes - A Large Sample Study	1218	13
y04	Nonparametric-Estimation From Incomplete Observations	1853	11
y05	Estimating Dimension Of A Model	3727	3
y05	Bayes Factors	1553	56
y05	Model-Based Clustering, Discriminant Analysis, And Density Estimation	594	43
y06	Controlling The False Discovery Rate - A Practical And Powerful Approach To Multiple Testing	2025	9
y06	The Control Of The False Discovery Rate In Multiple Testing Under Dependency	644	21
y06	A Direct Approach To False Discovery Rates	555	5
y07	The Central Role Of The Propensity Score In Observational Studies For Causal Effects	1497	11
y07	Inference And Missing Data	1905	9
y07	Estimation Of Regression-Coefficients When Some Regressors Are Not Always Observed	1034	21
y08	Sliced Inverse Regression For Dimension Reduction	930	29
y08	Sliced Inverse Regression For Dimension Reduction - Comment	488	4
y08	An Adaptive Estimation Of Dimension Reduction Space	472	25
y09	Bayesian Analysis Of Some Nonparametric Problems	1373	4
y09	A Constructive Definition Of Dirichlet Priors	711	6
y09	Bayesian Density-Estimation And Inference Using Mixtures	724	12
y10	Empirical Likelihood Ratio Confidence-Intervals For A Single Functional	1115	6
y10	Empirical Likelihood Ratio Confidence-Regions	913	14
y10	Empirical Likelihood And General Estimating Equations	877	17

Table 18: Y (incoming citation) factor hubs - k = 20, ℓ_z = 1e+05, ℓ_y = 50000

ID	Title	Cited by	Cites
y01	Variable Selection Via Nonconcave Penalized Likelihood And Its Oracle Properties	2804	14

ID	Title	Cited by	Cites
y01 y01	The Adaptive Lasso And Its Oracle Properties Nearly Unbiased Variable Selection Under Minimax Concave Penalty	$2052 \\ 987$	$\frac{14}{36}$
-	• •		
/02	Sure Independence Screening For Ultrahigh Dimensional Feature Space	905 207	33
02	Feature Screening Via Distance Correlation Learning	327	22
/02	Sure Independence Screening In Generalized Linear Models With Np-Dimensionality	305	24
/03	Bayesian Measures Of Model Complexity And Fit	2107	3
/03	Prior Distributions For Variance Parameters In Hierarchical Models(Comment On An Article By Browne And Draper)	906	2
y03	Bayesian Image-Restoration, With 2 Applications In Spatial Statistics	797	
/04	On Asymptotically Optimal Confidence Regions And Tests For High-Dimensional Models	360	3
y04	Confidence Intervals For Low Dimensional Parameters In High Dimensional Linear Models	350	3
y04	Simultaneous Analysis Of Lasso And Dantzig Selector	617	1
705	Regression Models And Life-Tables	4087	2
/05	Cox Regression-Model For Counting-Processes - A Large Sample Study	1218	1
705	Nonparametric-Estimation From Incomplete Observations	1853	1
706	Estimating Dimension Of A Model	3727	
706	Model-Based Clustering, Discriminant Analysis, And Density Estimation	594	4
/06	Some Comments On Cp	770	1
/07	Controlling The False Discovery Rate - A Practical And Powerful Approach To Multiple Testing	2025	
/07	The Control Of The False Discovery Rate In Multiple Testing Under Dependency	644	2
/07	A Direct Approach To False Discovery Rates	555	
/08	The Central Role Of The Propensity Score In Observational Studies For Causal Effects	1497	1
y08	Estimation Of Regression-Coefficients When Some Regressors Are Not Always Observed	1034	2
y08	Demystifying Double Robustness: A Comparison Of Alternative Strategies For Estimating A Population Mean From Incomplete Data	416	2
y09	Bayesian Analysis Of Some Nonparametric Problems	1373	
709	A Constructive Definition Of Dirichlet Priors	711	
/09	Bayesian Density-Estimation And Inference Using Mixtures	724	1
y10	Sparse Inverse Covariance Estimation With The Graphical Lasso	754	
y10	High-Dimensional Graphs And Variable Selection With The Lasso	885	1
/10	Model Selection And Estimation In The Gaussian Graphical Model	477	
y11	Sliced Inverse Regression For Dimension Reduction	930	2
y11	Sliced Inverse Regression For Dimension Reduction - Comment	488	
/11	An Adaptive Estimation Of Dimension Reduction Space	472	2
$\sqrt{12}$	Longitudinal Data-Analysis Using Generalized Linear-Models	2624	1
y12	Approximate Inference In Generalized Linear Mixed Models	1345	4
/12	Random-Effects Models For Longitudinal Data	1540	1
/13	Approximate Bayesian Inference For Latent Gaussian Models By Using Integrated Nested Laplace Approximations	812	10
y13	An Explicit Link Between Gaussian Fields And Gaussian Markov Random Fields: The Stochastic Partial Differential Equation Approach	512	5
y13	Stationary Process Approximation For The Analysis Of Large Spatial Datasets	380	1
y14	Empirical Likelihood Ratio Confidence-Intervals For A Single Functional	1115	
y14	Empirical Likelihood Ratio Confidence-Regions	913	1
y14	Empirical Likelihood And General Estimating Equations	877	1
y15	Regression Shrinkage And Selection Via The Lasso	4759	

Table 18: Y (incoming citation) factor hubs - k = 20, $\ell_z = 1e+05$, $\ell_y = 50000$ (continued)

ID	Title	Cited by	Cites
y15	Regularization And Variable Selection Via The Elastic Net	1584	11
y15	Regularization Paths For Generalized Linear Models Via Coordinate Descent	1124	15
y16	Functional Data Analysis For Sparse Longitudinal Data	640	24
y16	Functional Linear Regression Analysis For Longitudinal Data	342	19
y16	Flexible Smoothing With B-Splines And Penalties	1074	7
y17	A Class Of Distributions Which Includes The Normal Ones	886	5
y17	The Multivariate Skew-Normal Distribution	632	8
y17	Statistical Applications Of The Multivariate Skew Normal Distribution	490	6
y18	Regression Quantiles	1603	21
y18	Bayesian Quantile Regression	286	7
y18	Composite Quantile Regression And The Oracle Model Selection Theory	291	6
y19	Inference And Missing Data	1905	9
y19	Estimation Of Regression-Coefficients When Some Regressors Are Not Always Observed	1034	21
y19	A Generalization Of Sampling Without Replacement From A Finite Universe	1160	5
y20	Bayes Factors	1553	56
y20	Reversible Jump Markov Chain Monte Carlo Computation And Bayesian Model Determination	1193	12
y20	Variable Selection Via Gibbs Sampling	781	8

Table 18: Y (incoming citation) factor hubs - k = 20, $\ell_z = 1e+05$, $\ell_y = 50000$ (continued)

Table 19: Y (incoming citation) factor hubs - k = 40, $\ell_{\rm z}$ = 1e+05, $\ell_{\rm y}$ = 50000

ID	Title	Cited by	Cites
y01	The Adaptive Lasso And Its Oracle Properties	2052	14
y01	Regularization And Variable Selection Via The Elastic Net	1584	11
y01	Least Angle Regression	1259	10
y02	Sure Independence Screening For Ultrahigh Dimensional Feature Space	905	33
y02	Feature Screening Via Distance Correlation Learning	327	22
y02	Sure Independence Screening In Generalized Linear Models With Np-Dimensionality	305	24
y03	Regularization Paths For Generalized Linear Models Via Coordinate Descent	1124	15
y03	Nearly Unbiased Variable Selection Under Minimax Concave Penalty	987	36
y03	Regularization And Variable Selection Via The Elastic Net	1584	11
y04	Bayesian Measures Of Model Complexity And Fit	2107	38
y04	Prior Distributions For Variance Parameters In Hierarchical Models(Comment On An Article By Browne And Draper)	906	28
y04	Bayesian Image-Restoration, With 2 Applications In Spatial Statistics	797	3
y05	On Asymptotically Optimal Confidence Regions And Tests For High-Dimensional Models	360	36
y05	Confidence Intervals For Low Dimensional Parameters In High Dimensional Linear Models	350	33
y05	Simultaneous Analysis Of Lasso And Dantzig Selector	617	16
y06	Regression Models And Life-Tables	4087	21
y06	Nonparametric-Estimation From Incomplete Observations	1853	11
y06	Partial Likelihood	933	6
y07	Estimating Dimension Of A Model	3727	3
y07	Model-Based Clustering, Discriminant Analysis, And Density Estimation	594	43
y07	Some Comments On Cp	770	18
y08	Controlling The False Discovery Rate - A Practical And Powerful Approach To Multiple Testing	2025	9
y08	The Control Of The False Discovery Rate In Multiple Testing Under Dependency	644	21

Table 19: Y (incoming citation) factor hubs - k = 40, $\ell_z = 1e+05$, $\ell_y = 50000$ (continued)

ID	Title	Cited by	Cites
y08	A Direct Approach To False Discovery Rates	555	5
y09	Estimation Of Regression-Coefficients When Some Regressors Are Not Always Observed	1034	21
y09	A Generalization Of Sampling Without Replacement From A Finite Universe	1160	5
y09	Demystifying Double Robustness: A Comparison Of Alternative Strategies For Estimating A Population Mean From Incomplete Data	416	28
y10	Sparse Inverse Covariance Estimation With The Graphical Lasso	754	2
y10 y10	High-Dimensional Graphs And Variable Selection With The Lasso Model Selection And Estimation In The Gaussian Graphical Model	$885 \\ 477$	$12 \\ 8$
y11	Bayesian Analysis Of Some Nonparametric Problems	1373	4
y11	A Constructive Definition Of Dirichlet Priors	711	6
y11	Bayesian Density-Estimation And Inference Using Mixtures	724	12
y12	Sliced Inverse Regression For Dimension Reduction	930	29
y12	Sliced Inverse Regression For Dimension Reduction - Comment	488	4
y12	An Adaptive Estimation Of Dimension Reduction Space	472	25
y13	Empirical Likelihood Ratio Confidence-Intervals For A Single Functional	1115	6
y13	Empirical Likelihood Ratio Confidence-Regions	913	14
y13	Empirical Likelihood And General Estimating Equations	877	17
y14	The Central Role Of The Propensity Score In Observational Studies For Causal Effects	1497	11
y14	Matching Methods For Causal Inference: A Review And A Look Forward	272	66
y14	Reducing Bias In Observational Studies Using Subclassification On The Propensity Score	313	5
y15	Stationary Process Approximation For The Analysis Of Large Spatial Datasets	380	18
y15	Fixed Rank Kriging For Very Large Spatial Data Sets	347	15
y15	Hierarchical Nearest-Neighbor Gaussian Process Models For Large Geostatistical Datasets	190	28
y16	Longitudinal Data-Analysis Using Generalized Linear-Models	2624	11
y16	Improving Generalised Estimating Equations Using Quadratic Inference Functions	235	13
y16	Longitudinal Data-Analysis For Discrete And Continuous Outcomes	516	16
y17	Functional Data Analysis For Sparse Longitudinal Data	640	24
y17	Functional Linear Regression Analysis For Longitudinal Data	342	19
y17	Methodology And Convergence Rates For Functional Linear Regression	295	12
y18	Regression Shrinkage And Selection Via The Lasso	4759	8
y18	Variable Selection Via Nonconcave Penalized Likelihood And Its Oracle Properties	2804	14
y18	The Bayesian Lasso	568	11
y19	A Class Of Distributions Which Includes The Normal Ones	886	5
y19	The Multivariate Skew-Normal Distribution	632	8
y19	Statistical Applications Of The Multivariate Skew Normal Distribution	490	6
y20	Regression Quantiles	1603	21
y20	Bayesian Quantile Regression	286	7
y20	Composite Quantile Regression And The Oracle Model Selection Theory	291	6
y21	Inference And Missing Data	1905	9
y21	Mice: Multivariate Imputation By Chained Equations In R	292	34
y21	Pattern-Mixture Models For Multivariate Incomplete Data	352	14
y22	Variable Selection Via Gibbs Sampling	781	8
y22	The Bayesian Lasso	568	11
y22	The Horseshoe Estimator For Sparse Signals	354	14
y23	Approximate Bayesian Inference For Latent Gaussian Models By Using Integrated Nested Laplace Approximations	812	109

ID	Title	Cited by	Cites
y23	Approximate Inference In Generalized Linear Mixed Models	1345	41
y23	An Explicit Link Between Gaussian Fields And Gaussian Markov Random Fields: The Stochastic Partial Differential Equation Approach	512	55
y24	Statistical Modeling Of Spatial Extremes	188	41
y24	Simple General Approach To Inference About Tail Of A Distribution	642	4
y24	Statistical-Inference Using Extreme Order Statistics	598	1
y25	Wild Binary Segmentation For Multiple Change-Point Detection	172	34
y25	Optimal Detection Of Changepoints With A Linear Computational Cost	193	16
y25	Continuous Inspection Schemes	794	9
y26	Closed Testing Procedures With Special Reference To Ordered Analysis Of Variance	557	6
y26	A Simple Sequentially Rejective Multiple Test Procedure	748	3
y26	A Sharper Bonferroni Procedure For Multiple Tests Of Significance	440	4
y27	Generalized Partially Linear Single-Index Models	522	12
y27	Profile Likelihood Inferences On Semiparametric Varying-Coefficient Partially Linear Models	360	24
y27	Optimal Smoothing In Single-Index Models	386	4
y28	On The Distribution Of The Largest Eigenvalue In Principal Components Analysis	486	7
y28	Covariance Regularization By Thresholding	399	20
y28	Determining The Number Of Factors In Approximate Factor Models	434	5
y29	Monte-Carlo Sampling Methods Using Markov Chains And Their Applications	1431	4
y29	Sampling-Based Approaches To Calculating Marginal Densities	1695	9
y29	Reversible Jump Markov Chain Monte Carlo Computation And Bayesian Model Determination	1193	12
y30	Random-Effects Models For Longitudinal Data	1540	11
y30	A Joint Model For Survival And Longitudinal Data Measured With Error	409	6
y30	Joint Modeling Of Longitudinal And Time-To-Event Data: An Overview	341	36
y31	Ridge Regression - Biased Estimation For Nonorthogonal Problems	1402	7
y31	Performance Of Some New Ridge Regression Estimators	233	11
y31	A New Class Of Biased Estimate In Linear-Regression	257	5
y32	Autoregressive Conditional Heteroscedasticity With Estimates Of The Variance Of United-Kingdom Inflation	1299	4
y32	Conditional Heteroskedasticity In Asset Returns - A New Approach	391	9
y32	Maximum Likelihood Estimation Of Pure Garch And Arma-Garch Processes	191	17
y33	Estimation In A Cox Proportional Hazards Cure Model	279	10
y33	Survival Curve For Cancer Patients Following Treatment	319	3
y33	A Mixture Model Combining Logistic-Regression With Proportional Hazards Regression	258	5
y34	Estimating Individualized Treatment Rules Using Outcome Weighted Learning	280	20
y34	A Robust Method For Estimating Optimal Treatment Regimes	210	16
y34	Identification Of Causal Effects Using Instrumental Variables	659	15
y35	Flexible Smoothing With B-Splines And Penalties	1074	7
y35	Bayesian P-Splines	303	27
y35	Selecting The Number Of Knots For Penalized Splines	314	10
y36	Bayes Factors	1553	56
y36	Reversible Jump Markov Chain Monte Carlo Computation And Bayesian Model Determination	1193	12
y36	Bayesian Model Averaging: A Tutorial	566	35
y37	General Notions Of Statistical Depth Function	340	26
y37	On A Notion Of Data Depth Based On Random Simplices	335	2
y37	Multivariate Analysis By Data Depth: Descriptive Statistics, Graphics And Inference	284	34

Table 19: Y (incoming citation) factor hubs - k = 40, $\ell_z = 1e+05$, $\ell_y = 50000$ (continued)

Table 19: Y (incoming citation) factor hubs - k = 40, $\ell_z = 1e+05$, $\ell_y = 50000$ (continued)

ID	Title	Cited by	Cites
v38	Cox Regression-Model For Counting-Processes - A Large Sample Study	1218	13
v			
y38	Semiparametric Regression For The Mean And Rate Functions Of Recurrent Events	386	12
y38	Regression-Analysis Of Multivariate Incomplete Failure Time Data By Modeling	543	16
	Marginal Distributions		
y39	Variable Selection Via Nonconcave Penalized Likelihood And Its Oracle	2804	14
	Properties		
y39	Nearly Unbiased Variable Selection Under Minimax Concave Penalty	987	36
y39	The Adaptive Lasso And Its Oracle Properties	2052	14
y40	1977 Rietz Lecture - Bootstrap Methods - Another Look At The Jackknife	1796	9
y40	Nonparametric-Estimation From Incomplete Observations	1853	11
y40	The Jackknife And The Bootstrap For General Stationary Observations	520	12

E.5 Z hubs as rank varies

Table 20: Z (outgoing citation) factor hubs - k = 5, ℓ_z = 1e+05, ℓ_y = 50000

ID	Title	Cited by	Cites
z1	A Survey Of L_1 Regression	10	63
z1	A Selective Overview Of Variable Selection In High Dimensional Feature Space	293	68
z1	A Majorization-Minimization Approach To Variable Selection Using Spike And Slab Priors	8	36
z2	Asymmetric Clusters And Outliers: Mixtures Of Multivariate Contaminated Shifted Asymmetric Laplace Distributions	11	66
z2	Robust Model-Based Clustering Via Mixtures Of Skew- T Distributions With Missing Information	7	43
z2	Flexible Mixture Modeling Via The Multivariate T Distribution With The Box-Cox Transformation: An Alternative To The Skew-T Distribution	24	36
z3	Biometrika Highlights From Volume 28 Onwards	2	603
z3	An Overview Of Semiparametric Models In Survival Analysis	5	77
z3	Maximum Likelihood Estimation In Semiparametric Regression Models With Censored Data	204	53
z4	A Review Of Modern Multiple Hypothesis Testing, With Particular Attention To The False Discovery Proportion	40	70
z4	Multiple Hypothesis Testing In Genomics	21	65
z4	Power-Enhanced Multiple Decision Functions Controlling Family-Wise Error And False Discovery Rates	20	37
z5	Some Issues In Nonparametric Bayesian Modelling Using Species Sampling Models	23	57
z5	Inference For Mixtures Of Finite Polya Tree Models	84	45
z5	Mixture Models With A Prior On The Number Of Components	70	67

Table 21: Z (outgoing citation) factor hubs - k = 10, ℓ_z = 1e+05, ℓ_y = 50000

ID	Title	Cited by	Cites
z01	A Survey Of L_1 Regression	10	63
z01	A Selective Overview Of Variable Selection In High Dimensional Feature Space	293	68
z01	A Majorization-Minimization Approach To Variable Selection Using Spike And Slab Priors	8	36

Tabl	e 21:	Z (outgoing citation) factor hubs - k = 10, $\ell_{\rm z}$ = 1e-	$+05, \ell_{y} =$	50000 ((continu	ued)
	ID	Title		Cited by	Cites	

ID	Title	Cited by	Cites
z02	Approximate Bayesian Inference For Latent Gaussian Models By Using Integrated Nested Laplace Approximations	812	109
z02	Bayesian Statistics In Medicine: A 25 Year Review	23	511
z02	Bayesian Disease Mapping: Past, Present, And Future	5	98
z03	Estimating Structured High-Dimensional Covariance And Precision Matrices: Optimal Rates And Adaptive Estimation	63	96
z03	Random Matrix Theory In Statistics: A Review	53	148
z03	Recent Developments In High Dimensional Covariance Estimation And Its Related Issues, A Review	2	54
z04	An Overview Of Semiparametric Models In Survival Analysis	5	77
z04	Biometrika Highlights From Volume 28 Onwards	2	603
z04	Maximum Likelihood Estimation In Semiparametric Regression Models With Censored Data	204	53
z05	Asymmetric Clusters And Outliers: Mixtures Of Multivariate Contaminated Shifted Asymmetric Laplace Distributions	11	66
z05	Robust Model-Based Clustering Via Mixtures Of Skew- T Distributions With Missing Information	7	43
z05	Flexible Mixture Modeling Via The Multivariate T Distribution With The Box-Cox Transformation: An Alternative To The Skew-T Distribution	24	36
z06	A Review Of Modern Multiple Hypothesis Testing, With Particular Attention To The False Discovery Proportion	40	70
z06	Multiple Hypothesis Testing In Genomics	21	65
z06	Power-Enhanced Multiple Decision Functions Controlling Family-Wise Error And False Discovery Rates	20	37
z07	Causal Inference: A Missing Data Perspective	21	104
z07	Matching Methods For Causal Inference: A Review And A Look Forward	272	66
z07	Demystifying Double Robustness: A Comparison Of Alternative Strategies For Estimating A Population Mean From Incomplete Data	416	28
z08	A Review On Dimension Reduction	59	74
z08	Sufficient Dimension Reduction Via Inverse Regression: A Minimum Discrepancy Approach	179	35
z08	Feature Filter For Estimating Central Mean Subspace And Its Sparse Solution	1	53
z09	Mixture Models With A Prior On The Number Of Components	70	67
z09	The Nested Dirichlet Process	69	36
z09	A Comparative Review Of Variable Selection Techniques For Covariate Dependent Dirichlet Process Mixture Models	9	43
z10	A Review On Empirical Likelihood Methods For Regression	81	63
z10	Smoothed Empirical Likelihood Methods For Quantile Regression Models	47	30
z10	Empirical Likelihood For A Varying Coefficient Model With Longitudinal Data	133	34

Table 22: Z (outgoing citation) factor hubs - k = 20, ℓ_z = 1e+05, ℓ_y = 50000

_

ID	Title	Cited by	Cites
z01	Sparsistent And Constansistent Estimation Of The Varying-Coefficient Model	3	42
	With A Diverging Number Of Predictors		
z01	Scad-Penalized Regression In Additive Partially Linear Proportional Hazards	3	37
	Models With An Ultra-High-Dimensional Linear Part		
z01	Partially Linear Structure Selection In Cox Models With Varying Coefficients	11	43
z02	Adaptive Seamless Designs: Selection And Prospective Testing Of Hypotheses	31	61
z02	Group Sequential And Adaptive Designs - A Review Of Basic Concepts And	12	76
	Points Of Discussion		
z02	Methodological Issues With Adaptation Of Clinical Trial Design	12	41

Table 22: Z (outgoing citation) factor hubs - k = 20, ℓ_z = 1e+05, ℓ_y = 50000 (continued)

ID	Title	Cited by	Cites
z03	Bayesian Statistics In Medicine: A 25 Year Review	23	511
z03	Bayesian Disease Mapping: Past, Present, And Future	5	98
203	Space-Time Interactions In Bayesian Disease Mapping With Recent Tools: Making Things Easier For Practitioners	0	25
z04	On Asymptotically Optimal Confidence Regions And Tests For High-Dimensional Models	360	36
204	Statistical Significance In High-Dimensional Linear Models	88	33
:04	Estimation For High-Dimensional Linear Mixed-Effects Models Using L_1 -Penalization	47	24
205	An Overview Of Semiparametric Models In Survival Analysis	5	77
205	Biometrika Highlights From Volume 28 Onwards	2	603
205	Maximum Likelihood Estimation In Semiparametric Regression Models With Censored Data	204	53
206	Asymmetric Clusters And Outliers: Mixtures Of Multivariate Contaminated Shifted Asymmetric Laplace Distributions	11	66
:06	The Multivariate Leptokurtic-Normal Distribution And Its Application In Model-Based Clustering	25	56
206	A Mixture Of Generalized Hyperbolic Distributions	60	39
z07	A Review Of Modern Multiple Hypothesis Testing, With Particular Attention To The False Discovery Proportion	40	70
z07	Multiple Hypothesis Testing In Genomics	21	65
:07	Power-Enhanced Multiple Decision Functions Controlling Family-Wise Error And False Discovery Rates	20	37
208	Matching Methods For Causal Inference: A Review And A Look Forward	272	66
:08	Causal Inference: A Missing Data Perspective	21	104
208	Covariate Balancing Propensity Score	148	34
:09	Mixture Models With A Prior On The Number Of Components	70	67
:09	The Nested Dirichlet Process	69	36
:09	A Comparative Review Of Variable Selection Techniques For Covariate Dependent Dirichlet Process Mixture Models	9	43
210	Estimating Structured High-Dimensional Covariance And Precision Matrices: Optimal Rates And Adaptive Estimation	63	96
z10	Random Matrix Theory In Statistics: A Review	53	148
10	Covariance Estimation: The Glm And Regularization Perspectives	57	89
:11	A Review On Dimension Reduction	59	74
211	Sufficient Dimension Reduction Via Inverse Regression: A Minimum Discrepancy Approach	179	35
211	Feature Filter For Estimating Central Mean Subspace And Its Sparse Solution	1	53
12	Biometrika Highlights From Volume 28 Onwards	2	603
212	Modelling Strategies For Repeated Multiple Response Data	1	41
:12	Finite Sample Adjustments In Estimating Equations And Covariance Estimators For Intracluster Correlations	21	32
213	Approximate Bayesian Inference For Latent Gaussian Models By Using Integrated Nested Laplace Approximations	812	109
z13	General Design Bayesian Generalized Linear Mixed Models	61	33
z13	High-Dimensional Bayesian Geostatistics	23	51
$\mathbf{z}14$	A Review On Empirical Likelihood Methods For Regression	81	63
z14	A Review Of Empirical Likelihood Methods For Time Series	18	76
214	Empirical Likelihood For A Varying Coefficient Model With Longitudinal Data	133	34
z15	Boosting Ridge Regression	23	11
215	Regularization Approaches In Clinical Biostatistics: A Review Of Methods And Their Applications	0	46
z15	Usage Of The Go Estimator In High Dimensional Linear Models	4	11

ID	Title	Cited by	Cites
z16	Methods For Scalar-On-Function Regression	58	124
z16	A Survey Of Functional Principal Component Analysis	24	88
z16	Dynamic Relations For Sparsely Sampled Gaussian Processes	4	59
z17	An Overview On The Progeny Of The Skew-Normal Family-A Personal Perspective	4	104
z17	A Unified View On Skewed Distributions Arising From Selections	106	37
z17	The Skew-Normal Distribution And Related Multivariate Families	255	36
z18	Posterior Inference In Bayesian Quantile Regression With Asymmetric Laplace Likelihood	33	49
z18	Adaptive Varying-Coefficient Linear Quantile Model: A Profiled Estimating Equations Approach	1	43
z18	Quantile Regression Methods With Varying-Coefficient Models For Censored Data	9	39
z19	Missing Data Methods In Longitudinal Studies: A Review	76	79
z19	Analysis Of Longitudinal Data With Drop-Out: Objectives, Assumptions And A Proposal	40	53
z19	Missing-Data Methods For Generalized Linear Models: A Comparative Review	148	64
z20	Bayesian Approaches To Variable Selection: A Comparative Study From Practical Perspectives	4	78
z20	Prior Distributions For Objective Bayesian Analysis	27	141
z20	Transdimensional Markov Chains: A Decade Of Progress And Future Perspectives	30	57

Table 22: Z (outgoing citation) factor hubs - k = 20, $\ell_z = 1e+05$, $\ell_y = 50000$ (continued)

Table 23: Z (outgoing citation) factor hubs - k = 40, $\ell_{\rm z}$ = 1e+05, $\ell_{\rm y}$ = 50000

ID	Title	Cited by	Cites
z01	A Survey Of L_1 Regression	10	63
z01	A Selective Overview Of Variable Selection In High Dimensional Feature Space	293	68
z01	Sparse Regression With Exact Clustering	36	18
z02	Bayesian Statistics In Medicine: A 25 Year Review	23	511
z02	$E(\chi^2)$ -Optimal Mixed-Level Supersaturated Designs	18	32
z02	Optimal Mixed-Level Supersaturated Designs And A New Class Of Combinatorial Designs	11	27
z03	Group Sequential And Adaptive Designs - A Review Of Basic Concepts And Points Of Discussion	12	76
z03	Methodological Issues With Adaptation Of Clinical Trial Design	12	41
z03	A 25-Year Review Of Sequential Methodology In Clinical Studies	11	85
z04	Are Nonprofit Antipoverty Organizations Located Where They Are Needed? A Spatial Analysis Of The Greater Hartford Region	1	21
z04	Some Recent Work On Multivariate Gaussian Markov Random Fields	19	63
z04	Bayesian Shared Spatial-Component Models To Combine And Borrow Strength Across Sparse Disease Surveillance Sources	2	25
z05	Construction Of Optimal Multi-Level Supersaturated Designs	47	32
z05	Optimal Multi-Level Supersaturated Designs Constructed From Linear And Quadratic Functions	7	23
z05	Construction Of Some $E \ (\ F \ _{Nod})$ Optimal Mixed-Level Supersaturated Designs	15	22
z06	Biometrika Highlights From Volume 28 Onwards	2	603
z06	Marginal Screening For High-Dimensional Predictors Of Survival Outcomes	2	56
z06	Nonparametric Inference For Right-Censored Data Using Smoothing Splines	0	37
z07	Asymmetric Clusters And Outliers: Mixtures Of Multivariate Contaminated Shifted Asymmetric Laplace Distributions	11	66

Table 23: Z (outgoing citation) factor hubs - k = 40, $\ell_z = 1e+05$, $\ell_y = 50000$ (continued)

ID	Title	Cited by	Cites
z07	The Multivariate Leptokurtic-Normal Distribution And Its Application In Model-Based Clustering	25	56
z07	Mixtures Of Multivariate Contaminated Normal Regression Models	18	63
z08	A Review Of Modern Multiple Hypothesis Testing, With Particular Attention To The False Discovery Proportion	40	70
z08	Adaptive False Discovery Rate Control For Heterogeneous Data	7	37
z08	Power-Enhanced Multiple Decision Functions Controlling Family-Wise Error And False Discovery Rates	20	37
z09	Calibration Techniques Encompassing Survey Sampling, Missing Data Analysis And Causal Inference	0	74
z09	Multiply Robust Estimation In Regression Analysis With Missing Data	75	4
z09	A General Framework For Quantile Estimation With Incomplete Data	18	4
z10	Experiments In Stochastic Computation For High-Dimensional Graphical Models	95	1
z10	Monte Carlo Method For Computing The Marginal Likelihood In Nondecomposable Gaussian Graphical Models	67	
z10	Covariance Matrix Selection And Estimation Via Penalised Normal Likelihood	159	1
z11	Mixture Models With A Prior On The Number Of Components	70	6
z11	The Nested Dirichlet Process	69	3
z11	A Comparative Review Of Variable Selection Techniques For Covariate Dependent Dirichlet Process Mixture Models	9	4
z12	A Review On Dimension Reduction	59	7
z12	Sufficient Dimension Reduction Via Inverse Regression: A Minimum Discrepancy Approach	179	3
z12	Feature Filter For Estimating Central Mean Subspace And Its Sparse Solution	1	5
z13	A Review Of Empirical Likelihood Methods For Time Series	18	7
z13 z13	A Review On Empirical Likelihood Methods For Regression Empirical Likelihood For A Varying Coefficient Model With Longitudinal Data	81 133	6 3
z14 z14	Matching Methods For Causal Inference: A Review And A Look Forward An Introduction To Propensity Score Methods For Reducing The Effects Of Confounding In Observational Studies	272 36	6 3
z14	Causal Inference: A Missing Data Perspective	21	10
z15 z15	Space-Time Covariance Functions High-Dimensional Bayesian Geostatistics	$\begin{array}{c} 164 \\ 23 \end{array}$	1
z15 z15	A Case Study Competition Among Methods For Analyzing Large Spatial Data	23 111	5 5
z16	Improving The Correlation Structure Selection Approach For Generalized	19	2
z16	Estimating Equations And Balanced Longitudinal Data Criterion For The Simultaneous Selection Of A Working Correlation Structure And Either Generalized Estimating Equations Or The Quadratic Inference Function Approach	10	3
z16	Finite Sample Adjustments In Estimating Equations And Covariance Estimators For Intracluster Correlations	21	3
z17	Methods For Scalar-On-Function Regression	58	12
z17	Functional Response Models	70	2
z17	A Survey Of Functional Principal Component Analysis	24	8
z18	Practical Comparison Of Sparse Methods For Classification Of Arabica And Robusta Coffee Species Using Near Infrared Hyperspectral Imaging	8	2
z18	[Hdda] Sparse Subspace Constrained Partial Least Squares	0	1
z18	Regularized Partial Least Squares With An Application To Nmr Spectroscopy	6	2
z19	An Overview On The Progeny Of The Skew-Normal Family-A Personal Perspective	4	10
z19	A Unified View On Skewed Distributions Arising From Selections	106	3
z19	The Skew-Normal Distribution And Related Multivariate Families	255	3

Table 23: Z (outgoing citation) factor hubs - k = 40, $\ell_z = 1e+05$, $\ell_y = 50000$ (continued)

ID	Title	Cited by	Cites
z20	Posterior Inference In Bayesian Quantile Regression With Asymmetric Laplace Likelihood	33	49
z20	Multiple Quantile Modeling Via Reduced-Rank Regression	1	37
z20	Bayesian Model Selection In Ordinal Quantile Regression	6	49
z21	A Brief Review Of Approaches To Non-Ignorable Non-Response	4	68
z21	Bayesian Approaches For Missing Not At Random Outcome Data: The Role Of Identifying Restrictions	17	51
z21	Formal And Informal Model Selection With Incomplete Data	5	55
z22	Bayesian Approaches To Variable Selection: A Comparative Study From Practical Perspectives	4	78
z22 z22	Hierarchical Bayesian Formulations For Selecting Variables In Regression Models Prior Distributions For Objective Bayesian Analysis	$9\\27$	49 141
z23	Approximate Bayesian Inference For Latent Gaussian Models By Using Integrated Nexted Laplace Approximations	812	109
z23	Integrated Nested Laplace Approximations Mixed Model Prediction And Small Area Estimation	127	88
z23	General Design Bayesian Generalized Linear Mixed Models	61	33
z24	Statistics Of Extremes For Iid Data And Breakthroughs In The Estimation Of	16	48
z24	The Extreme Value Index: Laurens De Haan Leading Contributions An Overview And Open Research Topics In Statistics Of Univariate Extremes	34	10
z24 z24	A Modeler's Guide To Extreme Value Software	0	10
z25	Inference For Single And Multiple Change-Points In Time Series	47	10
z25	Multiscale Change Point Inference	118	9
z25	Structural Breaks In Time Series	137	7
z26	An Adaptive Confirmatory Trial With Interim Treatment Selection: Practical Experiences And Unbalanced Randomization	6	4
z26	Twenty-Five Years Of Confirmatory Adaptive Designs: Opportunities And Pitfalls	53	113
z26	The Fallback Procedure For Evaluating A Single Family Of Hypotheses	64	10
z27	Nonparametric Inference With Generalized Likelihood Ratio Tests	46	6
z27	Statistical Inference In Partially-Varying-Coefficient Single-Index Model	26	2
z27	Profile Likelihood Inferences On Semiparametric Varying-Coefficient Partially Linear Models	360	2^{4}
z28	Random Matrix Theory In Statistics: A Review	53	143
z28	Estimating Structured High-Dimensional Covariance And Precision Matrices: Optimal Rates And Adaptive Estimation	63	9
z28	Large Covariance Estimation By Thresholding Principal Orthogonal Complements	214	6
z29	Bayesian Computation: A Summary Of The Current State, And Samples Backwards And Forwards	20	10
z29	The Hastings Algorithm At Fifty	7	7
z29	A Short History Of Markov Chain Monte Carlo: Subjective Recollections From Incomplete Data	17	6
z30	Joint Modeling Of Longitudinal And Time-To-Event Data: An Overview	341	3
z30	An Approach To Joint Analysis Of Longitudinal Measurements And Competing	51	3
z30	Risks Failure Time Data Missing Data Methods In Longitudinal Studies: A Review	76	79
	· ·		
z31 z31	Modified Liu-Type Estimator Based On (Rk) Class Estimator A Simulation Study On Some Restricted Ridge Regression Estimators	$\begin{array}{c} 17\\12\end{array}$	18 1'
z31 z31	Performance Of Kibria's Method For The Heteroscedastic Ridge Regression	12 20	1
-01	Model: Some Monte Carlo Evidence	20	2
z32	Automated Inference And Learning In Modeling Financial Volatility	34	2
z32	Modeling Multiple Regimes In Financial Volatility With A Flexible Coefficient	9	3
	Garch(1,1) Model		

ID	Title	Cited by	Cites
z32	Pseudo-Maximum Likelihood Estimation Of $\operatorname{Arch}(\infty)$ Models	27	22
z33	Piecewise Linear Approximations For Cure Rate Models And Associated Inferential Issues	20	44
z33	Proportional Hazards Under Conway-Maxwell-Poisson Cure Rate Model And Associated Inference	8	31
z33	A Support Vector Machine-Based Cure Rate Model For Interval Censored Data	0	50
z34	Defining And Estimating Intervention Effects For Groups That Will Develop An Auxiliary Outcome	39	29
z34	A Refreshing Account Of Principal Stratification	18	34
z34	Instrumental Variables: An Econometrician's Perspective	25	8
z35	Semiparametric Regression During 2003-2007	58	219
z35	Twenty Years Of P-Splines	42	10
z35	A General Framework For Functional Regression Modelling	42	7
z36	Prior Distributions For Objective Bayesian Analysis	27	14
z36	Transdimensional Markov Chains: A Decade Of Progress And Future Perspectives	30	5
z36	Marginal Likelihood Estimation Via Power Posteriors	88	2
z37	High-Breakdown Robust Multivariate Methods	85	11
z37	On General Notions Of Depth For Regression	5	6
z37	A Decomposition Of Total Variation Depth For Understanding Functional Outliers	5	3
z38	An Overview Of Semiparametric Models In Survival Analysis	5	7
z38	Semiparametric Transformation Models With Time-Varying Coefficients For Recurrent And Terminal Events	21	2
z38	Additive-Multiplicative Rates Model For Recurrent Events	22	3
z39	Scad-Penalized Regression In Additive Partially Linear Proportional Hazards Models With An Ultra-High-Dimensional Linear Part	3	3
z39	Partially Linear Structure Selection In Cox Models With Varying Coefficients	11	4
z39	Variable Selection In A Partially Linear Proportional Hazards Model With A Diverging Dimensionality	10	3
z40	Bootstrap Methods For Dependent Data: A Review	32	7
z40	Stability	26	3
z40	Peter Hall's Contributions To The Bootstrap	6	4

Table 23: Z (outgoing citation) factor hubs - k = 40, $\ell_z = 1e+05$, $\ell_y = 50000$ (continued)

F Sensitivity to clipping parameters

This section contains supplementary results for estimates using varying clipping factors ℓ_z and ℓ_y , while holding k = 30 constant.

F.1 Y keywords as clipping parameters vary

Table 24: Keywords for Y (incoming citation) factors - k = 30, ℓ_z = 1, ℓ_y = 1

Factor Name	Top words	ID
y01	series, garch, autoregressive, time, change, extreme	y01
y02	lasso, regularization, coordinate, longitudinal, descent, selection	y02
y03	lasso, selection, regression, shrinkage, via, variable	y03
y04	selection, variable, penalized, oracle, nonconcave, lasso	y04
y05	graphical, covariance, estimation, sparse, lasso, high	y05

y06	functional, regression, data, principal, linear, longitudinal	y06
y07	recurrent, event, events, longitudinal, semiparametric, joint	y07
y08	screening, dimensional, ultrahigh, feature, high, independence	y08
y09	bayesian, bayes, selection, cure, priors, variable	y09
y10	false, discovery, multiple, testing, rate, controlling	y10
y11	regression, coefficient, models, varying, estimation, nonparametric	y11
y12	spatial, gaussian, large, datasets, covariance, spatio	y12
y13	missing, imputation, data, nonignorable, longitudinal, nonresponse	y13
y14	quantile, regression, quantiles, censored, estimation, expectile	y14
y15	covariance, matrices, high, dimensional, matrix, large	y15
y16	monte, carlo, bayesian, markov, chain, metropolis	y16
y17	skew, normal, distributions, distribution, multivariate, t	y17
y18	longitudinal, data, generalized, cluster, binary, estimating	y18
y19	dimension, reduction, sliced, regression, inverse, sufficient	y19
y20	longitudinal, depth, joint, data, models, mixed	y20
y21	bayesian, models, disease, complexity, longitudinal, spatial	y21
y22	high, dimensional, regression, lasso, depth, dantzig	y22
y23	empirical, likelihood, confidence, ratio, intervals, jackknife	y23
y24	models, mixed, generalized, splines, linear, smoothing	y24
y25	propensity, causal, score, treatment, observational, effects	y25
y26	model, clustering, selection, mixture, mixtures, dimension	y26
y27	bayesian, dirichlet, nonparametric, mixture, mixtures, priors	y27
y28	treatment, regimes, individualized, learning, rules, dynamic	y28
y29	survival, censored, hazards, proportional, cox, data	y29
y30	ridge, regression, liu, estimator, biased, nonorthogonal	y30

Table 25: Keywords for Y (incoming citation) factors - k = 30, ℓ_z = 25000, ℓ_y = 25000

Factor Name	Top words	ID
y01	selection, variable, penalized, oracle, nonconcave, lasso	y01
y02	screening, dimensional, ultrahigh, feature, independence, high	y02
y03	graphical, covariance, lasso, sparse, estimation, selection	y03
y04	high, dimensional, lasso, regression, density, dantzig	y04
y05	treatment, regimes, learning, individualized, optimal, dynamic	y05
y06	functional, longitudinal, data, regression, linear, principal	y06
y07	lasso, selection, regression, shrinkage, via, variable	y07
y08	bayesian, models, longitudinal, disease, complexity, mapping	y08
y09	covariance, matrices, high, dimensional, matrix, large	y09
y10	bayesian, selection, bayes, variable, priors, posterior	y10
y11	lasso, regularization, censored, coordinate, descent, selection	y11
y12	models, splines, smoothing, regression, mixed, cure	y12
y13	models, coefficient, regression, varying, partially, semiparametric	y13
y14	false, discovery, multiple, testing, rate, controlling	y14
y15	dimension, reduction, regression, sliced, inverse, sufficient	y15
y16	survival, censored, hazards, proportional, data, cox	y16
y17	longitudinal, data, generalized, models, binary, estimating	y17
y18	bootstrap, cure, nonparametric, censored, jackknife, extreme	y18
y19	model, clustering, mixture, selection, dimension, mixtures	y19
y20	trials, clinical, sequential, adaptive, group, designs	y20
y21	empirical, likelihood, confidence, ratio, missing, intervals	y21
y22	bayesian, dirichlet, nonparametric, mixture, mixtures, priors	y22
y23	propensity, causal, score, treatment, observational, effects	y23
y24	monte, carlo, bayesian, markov, chain, metropolis	y24
y25	series, change, garch, autoregressive, time, point	y25
y26	skew, normal, distributions, multivariate, distribution, t	y26
y27	missing, imputation, data, longitudinal, nonignorable, nonresponse	y27

y28	quantile, regression, quantiles, censored, estimation, longitudinal	y28
y29	spatial, gaussian, datasets, large, spatio, temporal	y29
y30	ridge, regression, liu, estimator, estimators, biased	y30

Table 26: Keywords for Y (incoming citation) factors - k = 30, ℓ_z = 50000, ℓ_y = 50000

Factor Name	Top words	ID
y01	selection, variable, penalized, oracle, nonconcave, lasso	y01
y02	models, spatial, mixed, bayesian, splines, generalized	y02
y03	graphical, covariance, sparse, estimation, lasso, high	y03
y04	lasso, selection, regression, shrinkage, via, density	y04
y05	high, dimensional, lasso, confidence, regression, selection	y05
y06	treatment, regimes, learning, individualized, optimal, estimating	y06
y07	bayesian, complexity, models, disease, mapping, fit	y07
y08	regularization, coordinate, descent, lasso, via, paths	y08
y09	spatial, large, datasets, gaussian, covariance, bootstrap	y09
y10	survival, censored, hazards, proportional, regression, cox	y10
y11	functional, regression, linear, principal, data, longitudinal	y11
y12	false, discovery, multiple, testing, rate, controlling	y12
y13	model, clustering, mixture, selection, dimension, mixtures	y13
y14	longitudinal, data, generalized, models, estimating, binary	y14
y15	dirichlet, bayesian, nonparametric, mixture, mixtures, priors	y15
y16	trials, clinical, sequential, adaptive, group, designs	y16
y17	dimension, reduction, regression, sliced, inverse, sufficient	y17
y18	screening, dimensional, ultrahigh, feature, independence, high	y18
y19	propensity, causal, score, effects, treatment, observational	y19
y20	regression, models, coefficient, varying, nonparametric, semiparametric $% \left({{{\mathbf{x}}_{i}}} \right)$	y20
y21	bayesian, selection, bayes, variable, priors, posterior	y21
y22	empirical, likelihood, confidence, ratio, intervals, regions	y22
y23	monte, carlo, markov, bayesian, chain, metropolis	y23
y24	covariance, series, high, matrices, garch, autoregressive	y24
y25	missing, imputation, data, longitudinal, nonignorable, nonresponse	y25
y26	quantile, regression, quantiles, censored, estimation, conditional	y26
y27	skew, normal, distributions, multivariate, distribution, t	y27
y28	longitudinal, joint, models, mixed, effects, data	y28
y29	cure, survival, bootstrap, censored, rate, causal	y29
y30	ridge, regression, biased, estimators, estimator, nonorthogonal	y30

Table 27: Keywords for Y (incoming citation) factors - k = 30, ℓ_z = 70000, ℓ_y = 70000

Factor Name	Top words	ID
y01	selection, variable, penalized, oracle, nonconcave, lasso	y01
y02	screening, dimensional, feature, independence, ultrahigh, high	y02
y03	lasso, high, dimensional, regression, selection, dantzig	y03
y04	treatment, regimes, censored, survival, individualized, estimating	y04
y05	spatial, gaussian, bayesian, covariance, datasets, large	y05
y06	bayesian, complexity, models, disease, fit, mapping	y06
y07	graphical, covariance, sparse, lasso, estimation, high	y07
y08	functional, regression, principal, longitudinal, linear, data	y08
y09	survival, hazards, censored, proportional, regression, cox	y09
y10	model, dimension, selection, mixture, clustering, estimating	y10
y11	longitudinal, data, generalized, models, estimating, binary	y11
y12	dirichlet, bayesian, nonparametric, mixtures, mixture, priors	y12
y13	covariance, matrices, high, matrix, large, estimation	y13

Factor Name	Top words	ID
z01	skew, density, garch, bibliography, tests, cure	z01
z02	sequential, trials, clinical, group, adaptive, interim	z02
z03	mixed, longitudinal, variance, bayesian, effects, components	z03
z04	selection, high, variable, dimensional, lasso, regression	z 04
z05	wavelet, graphical, covariance, high, bayes, regression	z05
z06	bootstrap, bootstrapping, confidence, jackknife, functional, resampling	z06
z07	survival, hazards, censored, proportional, cox, data	z07
z08	censored, survival, data, kaplan, meier, nonparametric	z08
z09	bayesian, transformations, transformation, regression, bayes, box	z09
z10	multiple, false, procedures, discovery, testing, sequential	z10
z11	density, kernel, estimation, nonparametric, bandwidth, regression	z11
z12	bayesian, spatial, models, model, survival, disease	z12
z13	longitudinal, data, missing, covariance, multivariate, growth	z13
z14	quantile, bootstrap, garch, regression, bayesian, recurrent	z14
z15	robust, regression, quantile, location, depth, estimators	z15
z16	bayesian, carlo, monte, sequential, mcmc, quantile	z16
z17	skew, quantile, regression, propensity, bibliography, normal	z1
z18	longitudinal, data, causal, contingency, binary, propensity	z18
z19	reduction, dimension, regression, sufficient, index, single	z19
z20	designs, longitudinal, models, experiments, experimental, propensity	z20
z21	unit, root, cointegration, series, autoregressive, roots	z2
z22	regression, quantile, longitudinal, data, models, nonparametric	z22
z23	empirical, likelihood, tests, regression, nonparametric, rank	z2
z24	longitudinal, missing, likelihood, models, data, mixed	$z2^{2}$
z25	missing, causal, propensity, sampling, imputation, score	z2s
z26	selection, clustering, model, mixture, skew, regression	z20
z27	bayesian, dirichlet, nonparametric, process, mixture, mixtures	z2'
z28	monte, carlo, bayesian, ridge, metropolis, mcmc	z28
z29	survival, data, models, hazards, model, censored	z29
z30	ridge, cure, skew, regression, normal, liu	z3(
/14	false, discovery, multiple, rate, testing, controlling	y14
v15	dimension, reduction, regression, sliced, inverse, sufficient	y15
/16	propensity, causal, score, effects, observational, treatment	y16
/17	empirical, likelihood, confidence, ratio, intervals, regions	y17
v18	lasso, selection, regression, shrinkage, via, variable	y18
/19	coordinate, regularization, descent, lasso, garch, models	y19
y20	bayesian, selection, variable, bayes, factors, priors	y20
/21	trials, clinical, sequential, adaptive, group, interim	y21
v22	quantile, regression, quantiles, censored, median, depth	y22
/23	missing, data, imputation, longitudinal, nonignorable, drop	y23
/24	skew, normal, distributions, multivariate, distribution, t	y24
v25	models, smoothing, regression, longitudinal, mixed, linear	y25
/26	monte, carlo, markov, chain, metropolis, bayesian	y26
y27	bootstrap, series, jackknife, cure, autoregressive, models	y27
/28	models, semiparametric, estimation, coefficient, regression, varying	y28
/29	cure, survival, mixture, censored, data, proportional	y29
y30	ridge, regression, biased, estimators, nonorthogonal, estimator	y3(

Table 28: Keywords for Z (outgoing citation) factors - k = 30, ℓ_z = 1, ℓ_y = 1

Factor Name	Top words	ID
z01	selection, variable, high, dimensional, lasso, regression	z01
z02	mixed, models, effects, linear, generalized, data	z02
z03	graphical, covariance, wavelet, high, skew, dimensional	z03
z04	density, kernel, bandwidth, estimation, nonparametric, estimators	z04
z05	unit, root, cointegration, models, roots, tests	z05
z06	longitudinal, functional, bayesian, data, growth, repeated	z06
z07	regression, transformation, skew, transformations, selection, data	z07
z08	bayesian, spatial, models, disease, spatio, hierarchical	z08
z09	robust, regression, high, breakdown, bayesian, depth	z09
z10	bayesian, selection, bayes, models, priors, variable	z10
z11	censored, survival, data, meier, kaplan, censoring	z11
z12	frailty, bivariate, cure, survival, data, copula	z12
z13	regression, nonparametric, models, varying, coefficient, estimation	z13
z14	multiple, false, testing, discovery, procedures, rate	z14
z15	dimension, reduction, sufficient, index, sliced, single	z15
z16	survival, hazards, censored, proportional, data, cox	z16
z17	longitudinal, data, binary, models, estimating, clustered	z17
z18	bootstrap, bootstrapping, confidence, resampling, intervals, screening	z18
z19	selection, model, clustering, mixture, models, mixtures	z19
z20	trials, clinical, sequential, group, adaptive, designs	z20
z21	empirical, likelihood, inference, semiparametric, models, partially	z21
z22	bayesian, dirichlet, nonparametric, mixture, process, clustering	z22
z23	causal, propensity, treatment, score, effects, observational	z23
z24	bayesian, monte, carlo, markov, chain, gibbs	z24
z25	garch, series, volatility, time, change, arch	z25
z26	skew, normal, distributions, multivariate, t, mixtures	z26
z27	missing, data, longitudinal, imputation, with, incomplete	z27
z28	quantile, regression, quantiles, estimation, censored, conditional	z28
z29	recurrent, event, survival, hazards, cox, data	z29
z30	ridge, regression, estimator, liu, linear, estimators	z30

Table 29: Keywords for Z (outgoing citation) factors - k = 30, ℓ_z = 25000, ℓ_y = 25000

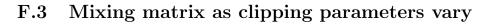
Factor Name	Top words	ID
z01	selection, variable, lasso, high, dimensional, sparse	z01
z02	mixed, models, effects, generalized, linear, data	z02
z03	wavelet, graphical, high, covariance, estimation, dimensional	z03
z04	density, kernel, bandwidth, regression, nonparametric, estimation	z04
z05	bayesian, models, gibbs, high, monte, carlo	z05
z06	unit, root, cointegration, tests, roots, series	z06
z07	bayesian, spatial, models, disease, mapping, hierarchical	z07
z08	frailty, survival, recurrent, data, bivariate, copula	z08
z09	bootstrap, bootstrapping, resampling, confidence, intervals, spatial	z09
z10	survival, hazards, cox, proportional, data, censored	z10
z11	robust, functional, regression, depth, high, breakdown	z11
z12	false, multiple, discovery, testing, rate, microarray	z12
z13	selection, model, clustering, mixture, models, mixtures	z13
z14	longitudinal, data, binary, estimating, generalized, clustered	z14
z15	bayesian, dirichlet, nonparametric, mixture, clustering, semiparametric	z15
z16	trials, clinical, sequential, group, adaptive, designs	z16
z17	dimension, reduction, sufficient, index, single, sliced	z17
z18	censored, survival, data, screening, right, estimation	z18
z19	causal, propensity, treatment, score, effects, observational	z19
z20	regression, varying, models, coefficient, nonparametric, partially	z20
z21	bayesian, selection, bayes, priors, variable, model	z21
z22	empirical, likelihood, inference, semiparametric, partially, models	z22
z23	bayesian, monte, carlo, chain, markov, mcmc	z23
z24	garch, volatility, series, arch, high, time	z24
z25	missing, data, imputation, longitudinal, with, nonignorable	z25
z26	quantile, regression, quantiles, censored, conditional, composite	z26
z27	skew, normal, distributions, multivariate, distribution, t	z27
z28	longitudinal, mixed, data, effects, models, joint	z28
z29	cure, survival, data, censored, interval, models	z29
z30	regression, ridge, estimator, liu, linear, selection	z30

Table 30: Keywords for Z (outgoing citation) factors - k = 30, ℓ_z = 50000, ℓ_y = 50000

Factor Name	Top words	ID
z01	high, wavelet, dimensional, selection, sparse, regression	z01
z02	mixed, models, screening, effects, generalized, dimensional	z02
z03	graphical, high, bayesian, biometrika, spatial, models	z03
z04	survival, frailty, censored, data, treatment, recurrent	z04
z05	bayesian, spatial, models, disease, spatio, temporal	z05
z06	functional, bayesian, regression, high, robust, depth	z06
z07	longitudinal, mixed, models, data, joint, effects	z07
z08	functional, bayesian, data, covariance, high, models	z08
z09	survival, hazards, cox, proportional, data, censored	z09
z10	selection, model, clustering, mixture, models, mixtures	z10
z11	longitudinal, data, binary, estimating, generalized, clustered	z11
z12	bayesian, dirichlet, nonparametric, mixture, clustering, process	z12
z13	censored, survival, data, estimation, high, covariance	z13
z14	false, discovery, multiple, testing, rate, microarray	z14
z15	dimension, reduction, sufficient, index, single, sliced	z15
z16	propensity, causal, score, treatment, missing, observational	z16
z17	empirical, likelihood, inference, partially, missing, semiparametric	z17
z18	selection, variable, lasso, high, dimensional, sparse	z18
z19	garch, volatility, series, unit, time, root	z19
z20	bayesian, selection, variable, priors, model, models	z20
z21	trials, clinical, adaptive, sequential, group, designs	z21
z22	quantile, regression, quantiles, censored, composite, expectile	z22
z23	missing, data, imputation, longitudinal, nonignorable, with	z23
z24	skew, normal, distributions, multivariate, distribution, t	z24
z25	models, varying, coefficient, regression, partially, functional	z25
z26	bayesian, monte, carlo, mcmc, markov, metropolis	z26
z27	bootstrap, recurrent, bootstrapping, models, varying, resampling	z27
z28	causal, treatment, effects, propensity, instrumental, effect	z28
z29	cure, survival, data, censored, model, mixture	z29
z30	regression, ridge, estimator, liu, linear, selection	z30

Table 31: Keywords for Z (outgoing citation) factors - k = 30, ℓ_z = 70000, ℓ_y = 70000

F.2 Z keywords as clipping parameters vary



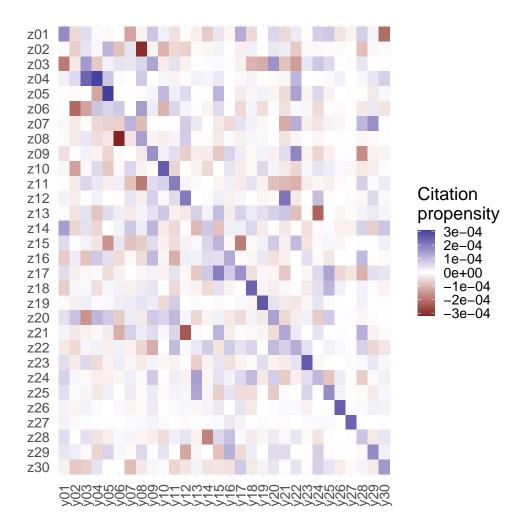


Figure 11: \hat{B} when $\ell_z = 1$ and $\ell_y = 1$

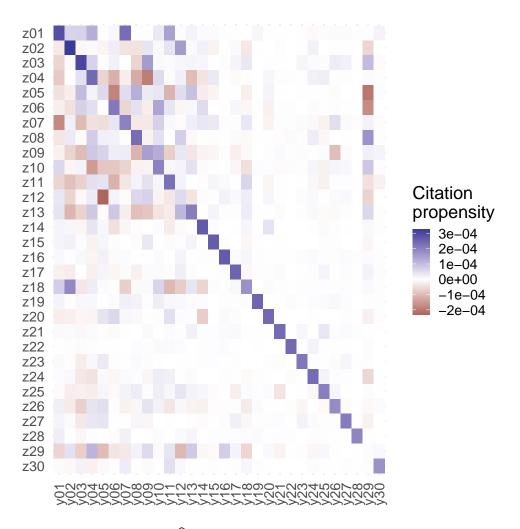


Figure 12: \widehat{B} when $\ell_{\rm z}=25,000$ and $\ell_{\rm y}=25,000$

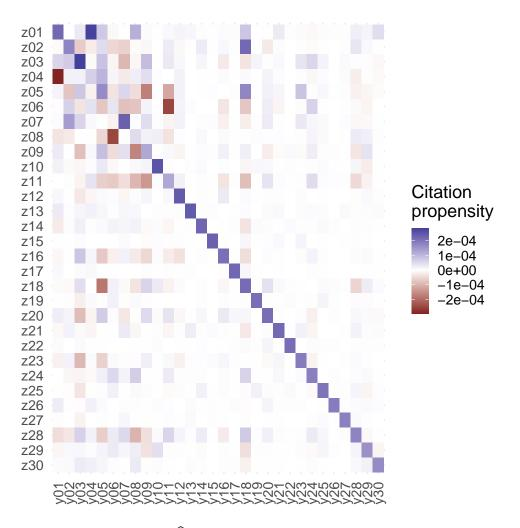


Figure 13: \widehat{B} when $\ell_{\rm z}=50,000$ and $\ell_{\rm y}=50,000$

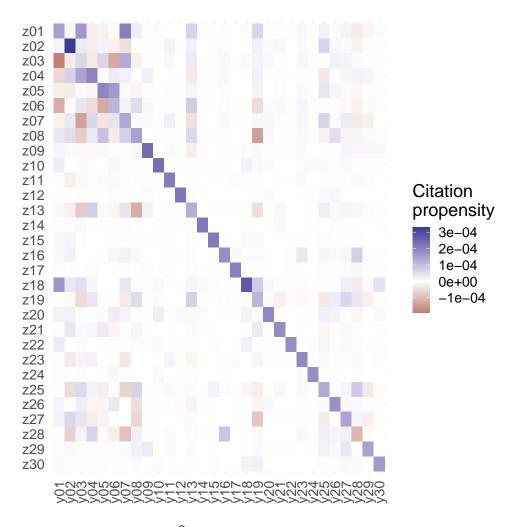


Figure 14: \widehat{B} when $\ell_{\rm z}=70,000$ and $\ell_{\rm y}=70,000$

F.4 Y hubs as clipping parameters vary

Table 32: Y (incoming citation) factor hubs - k = 30, $\ell_z = 1, \, \ell_y = 1$

ID	Title	Cited by	Cites
y01	Variable Selection Via Nonconcave Penalized Likelihood And Its Oracle Properties	2804	14
y01	The Adaptive Lasso And Its Oracle Properties	2052	14
y01	Nearly Unbiased Variable Selection Under Minimax Concave Penalty	987	36
y02	Sure Independence Screening For Ultrahigh Dimensional Feature Space	905	33
y02	Feature Screening Via Distance Correlation Learning	327	22
y02	Sure Independence Screening In Generalized Linear Models With Np-Dimensionality	305	24
y03	Bayesian Measures Of Model Complexity And Fit	2107	38
y03	Prior Distributions For Variance Parameters In Hierarchical Models(Comment On An Article By Browne And Draper)	906	28
y03	Bayesian Image-Restoration, With 2 Applications In Spatial Statistics	797	3
y04	On Asymptotically Optimal Confidence Regions And Tests For High-Dimensional Models	360	36

ID	Title	Cited by	Cites
y04	Confidence Intervals For Low Dimensional Parameters In High Dimensional Linear Models	350	33
y04	Simultaneous Analysis Of Lasso And Dantzig Selector	617	16
y05	Regression Models And Life-Tables	4087	21
y05	Cox Regression-Model For Counting-Processes - A Large Sample Study	1218	13
y05	Nonparametric-Estimation From Incomplete Observations	1853	11
y06	Estimating Dimension Of A Model	3727	3
y06	Model-Based Clustering, Discriminant Analysis, And Density Estimation	594	43
y06	Some Comments On Cp	770	18
y07	The Central Role Of The Propensity Score In Observational Studies For Causal Effects	1497	11
y07	Stratification And Weighting Via The Propensity Score In Estimation Of Causal Treatment Effects: A Comparative Study	334	8
y07	Demystifying Double Robustness: A Comparison Of Alternative Strategies For Estimating A Population Mean From Incomplete Data	416	28
y08	Controlling The False Discovery Rate - A Practical And Powerful Approach To Multiple Testing	2025	9
y08	The Control Of The False Discovery Rate In Multiple Testing Under Dependency	644	21
y08	A Direct Approach To False Discovery Rates	555	5
y09	Sparse Inverse Covariance Estimation With The Graphical Lasso	754	2
y09	High-Dimensional Graphs And Variable Selection With The Lasso	885	12
y09	Model Selection And Estimation In The Gaussian Graphical Model	477	8
y10	Bayesian Analysis Of Some Nonparametric Problems	1373	4
y10	A Constructive Definition Of Dirichlet Priors	711	6
y10	Bayesian Density-Estimation And Inference Using Mixtures	724	12
y11	Sliced Inverse Regression For Dimension Reduction	930	29
y11	Sliced Inverse Regression For Dimension Reduction - Comment	488	4
y11	An Adaptive Estimation Of Dimension Reduction Space	472	25
y12	Regularization Paths For Generalized Linear Models Via Coordinate Descent	1124	15
y12	Regularization And Variable Selection Via The Elastic Net	1584	11
y12	Least Angle Regression	1259	10
y13	Regression Shrinkage And Selection Via The Lasso	4759	8
y13	Regularization And Variable Selection Via The Elastic Net	1584	11
y13	Least Angle Regression	1259	10
y14	An Explicit Link Between Gaussian Fields And Gaussian Markov Random Fields: The Stochastic Partial Differential Equation Approach	512	55
y14	Approximate Bayesian Inference For Latent Gaussian Models By Using Integrated Nested Laplace Approximations	812	109
y14	Stationary Process Approximation For The Analysis Of Large Spatial Datasets	380	18
y15	Empirical Likelihood Ratio Confidence-Intervals For A Single Functional	1115	6
y15	Empirical Likelihood Ratio Confidence-Regions	913	14
y15	Empirical Likelihood And General Estimating Equations	877	17
y16	Longitudinal Data-Analysis Using Generalized Linear-Models	2624	11
y16	Improving Generalised Estimating Equations Using Quadratic Inference Functions	235	13
y16	Longitudinal Data-Analysis For Discrete And Continuous Outcomes	516	16
y17	Functional Data Analysis For Sparse Longitudinal Data	640	24
y17	Functional Linear Regression Analysis For Longitudinal Data	342	19
y17	Methodology And Convergence Rates For Functional Linear Regression	295	12
y18	A Class Of Distributions Which Includes The Normal Ones	886	5
y18	The Multivariate Skew-Normal Distribution	632	8
y18	Statistical Applications Of The Multivariate Skew Normal Distribution	490	6

Table 32: Y (incoming citation) factor hubs - k = 30, $\ell_z = 1$, $\ell_y = 1$ (continued)

ID	Title	Cited by	Cites
y19	Regression Quantiles	1603	21
y19	Bayesian Quantile Regression	286	7
y19	Composite Quantile Regression And The Oracle Model Selection Theory	291	6
y20	Bayes Factors	1553	56
y20	Variable Selection Via Gibbs Sampling	781	8
y20	The Bayesian Lasso	568	11
y21	Inference And Missing Data	1905	9
y21	Estimation Of Regression-Coefficients When Some Regressors Are Not Always Observed	1034	21
y21	Adjusting For Nonignorable Drop-Out Using Semiparametric Nonresponse Models	480	35
y22	Closed Testing Procedures With Special Reference To Ordered Analysis Of Variance	557	6
y22	Evaluation Of Experiments With Adaptive Interim Analyses	277	7
y22	Adaptive Sample Size Calculations In Group Sequential Trials	241	16
y23	Flexible Smoothing With B-Splines And Penalties	1074	7
y23	Approximate Inference In Generalized Linear Mixed Models	1345	41
y23	Random-Effects Models For Longitudinal Data	1540	11
y24	On The Distribution Of The Largest Eigenvalue In Principal Components Analysis	486	7
y24	Covariance Regularization By Thresholding	399	20
y24	Regularized Estimation Of Large Covariance Matrices	392	14
y25	Monte-Carlo Sampling Methods Using Markov Chains And Their Applications	1431	4
y25	Sampling-Based Approaches To Calculating Marginal Densities	1695	9
y25	Reversible Jump Markov Chain Monte Carlo Computation And Bayesian Model Determination	1193	12
y26	Generalized Partially Linear Single-Index Models	522	12
y26	Profile Likelihood Inferences On Semiparametric Varying-Coefficient Partially Linear Models	360	24
y26	Penalized Spline Estimation For Partially Linear Single-Index Models	329	17
y27	Estimation Of Regression-Coefficients When Some Regressors Are Not Always Observed	1034	21
y27	A Generalization Of Sampling Without Replacement From A Finite Universe	1160	5
y27	Demystifying Double Robustness: A Comparison Of Alternative Strategies For Estimating A Population Mean From Incomplete Data	416	28
y28	Estimating Individualized Treatment Rules Using Outcome Weighted Learning	280	20
y28	A Robust Method For Estimating Optimal Treatment Regimes	210	16
y28	Performance Guarantees For Individualized Treatment Rules	219	22
y29	Ridge Regression - Biased Estimation For Nonorthogonal Problems	1402	7
y29	Regularization And Variable Selection Via The Elastic Net	1584	11
y29	Performance Of Some New Ridge Regression Estimators	233	11
y30	Estimation In A Cox Proportional Hazards Cure Model	279	10
y30	Survival Curve For Cancer Patients Following Treatment	319	3
y30	A Mixture Model Combining Logistic-Regression With Proportional Hazards Regression	258	5

Table 32: Y (incoming citation) factor hubs - k = 30, ℓ_z = 1, ℓ_y = 1 (continued)

y01 Variable Selection Via Nonconcave Penalized Likelihood And Its Oracle 2804 Properties Lasso And Its Oracle Properties 2052 y01 The Adaptive Lasso And Its Oracle Properties 2052 y01 Nearly Unbiased Variable Selection Under Minimax Concave Penalty 987 y02 Sure Independence Screening For Ultrahigh Dimensional Feature Space 905 y03 Bayesian Measures Of Model Complexity And Fit 2107 y03 Bayesian Measures Of Model Complexity And Fit 2107 y03 Bayesian Measures Of Model Complexity And Fit 2107 y04 On Asymptotically Optimal Confidence Regions And Tests For 360 y04 Simultaneous Analysis Of Lasso And Dantzig Selector 617 y05 Regression-Models For Counting-Processes - A Large Sample Study 1218 y05 Nonparametric-Estimation From Incomplete Observational 364 y06 Model-Based Clustering, Discriminat Analysis, And Density Estimation 594 y06 Some Comments On CP 770 y07 The Central Role Of The Propensity Score In Observational Studies For Causal 1497 Effects <td< th=""><th>ID</th><th>Title</th><th>Cited by</th><th>Cites</th></td<>	ID	Title	Cited by	Cites
901 The Adaptive Lasso And Its Oracle Properties 2052 901 Nearly Unbiased Variable Selection Under Minimax Concave Penalty 397 902 Sure Independence Screening For Ultrahigh Dimensional Feature Space 905 902 Sure Independence Screening In Generalized Linear Models With 305 903 Bayesian Measures Of Model Complexity And Fit 2107 903 Bayesian Image-Restoration, With 2 Applications In Spatial Statistics 797 904 On A Article By Browne And Draper) 306 904 Simultaneous Analysis Of Lasso And Dantzig Selector 617 904 Simultaneous Analysis Of Lasso And Dantzig Selector 617 905 Confidence Intervals For Low Dimensional Parameters In High Dimensional 350 904 Simultaneous Analysis Of Lasso And Dantzig Selector 617 905 Regression Models For Counting-Processes - A Large Sample Study 1218 905 Nonparametric-Estimation From Incomplete Observational Studies For Causal Effects 1497 906 Some Comments On Cp 770 907 The Central Role Of The Propensity Score In Osternative Strategies For 116	y01		2804	14
y02 Sure Independence Screening For Ultrahigh Dimensional Feature Space 905 y02 Feature Screening Via Distance Correlation Learning 327 y03 Sure Independence Screening In Generalized Linear Models With 305 y04 Sure Independence Screening In Generalized Linear Models With 305 y03 Bayesian Image-Restoration, With 2 Applications In Spatial Statistics 797 y04 On A Article By Browne And Draper) Bayesian Image-Restoration, With 2 Applications In Spatial Statistics 797 y04 On Asymptotically Optimal Confidence Regions And Tests For 360 360 High-Dimensional Models 407 Simultaneous Analysis Of Lasso And Dantzig Selector 617 y05 Korgression-Models For Counting-Processes - A Large Sample Study 1218 777 y05 Nonparametric-Estimation From Incomplete Observations 1853 777 y04 Some Comments On Cp 770 770 y05 Stratification And Weighting Via The Propensity Score In Diservational Studies For Causal Effects 374 y05 Stratification And Weighting Via The Propensity Score In Estimation Of Causal 374 776 y04	y01	-	2052	14
902 Feature Screening Via Distance Correlation Learning 327 902 Sure Independence Screening In Generalized Linear Models With 305 903 Bayesian Measures Of Model Complexity And Fit 2107 904 Prior Distributions For Variance Parameters In Hierarchical Models(Comment 906 903 Bayesian Image-Restoration, With 2 Applications In Spatial Statistics 797 904 On Asymptotically Optimal Confidence Regions And Tests For 360 904 Confidence Intervals For Low Dimensional Parameters In High Dimensional 350 1.inear Models 104 Simultaneous Analysis Of Lasso And Dantzig Selector 617 905 Regression-Model For Counting-Processes - A Large Sample Study 1218 905 Nonparametric-Estimation From Incomplete Observations 1853 906 Stimating Dimension Of A Model 3727 906 Model-Based Clustering, Discriminant Analysis, And Density Estimation 770 907 The Central Role Of The Propensity Score In Observational Studies For Causal 1497 Effects A Comparative Study 301 334 907 Stratification And Weighting Via The Propensity Score In Estimation Of Causal 334	y01	Nearly Unbiased Variable Selection Under Minimax Concave Penalty	987	36
902 Sure Independence Screening In Generalized Linear Models With 305 903 Bayesian Measures Of Model Complexity And Fit 2107 904 Prior Distributions For Variance Parameters In Hierarchical Models(Comment 906 903 Bayesian Image-Restoration, With 2 Applications In Spatial Statistics 797 904 On Asymptotically Optimal Confidence Regions And Tests For 360 High-Dimensional Models 906 904 Confidence Intervals For Low Dimensional Parameters In High Dimensional 350 Linear Models 1218 904 Simultaneous Analysis Of Lasso And Dantzig Selector 617 905 Cox Regression-Model For Counting-Processes - A Large Sample Study 1218 905 Nonparametric-Estimation From Incomplete Observations 1853 906 Estimating Dimension Of A Model 594 907 The Central Role Of The Propensity Score In Observational Studies For Causal 1497 Effects A Comparative Study 202 907 The Control Of The Palse Discovery Rate - A Practical And Powerful Approach To 2025 904 Toentrol The False Discovery Rates 555 907 The Control Of The False Discovery	y02	Sure Independence Screening For Ultrahigh Dimensional Feature Space	905	33
Np-Dimensionality 2107 y03 Bayesian Measures Of Model Complexity And Fit 2107 y03 Prior Distributions For Variance Parameters In Hierarchical Models(Comment On An Article By Browne And Draper) 906 y03 Bayesian Image-Restoration, With 2 Applications In Spatial Statistics 797 y04 On Asymptotically Optimal Confidence Regions And Tests For High-Dimensional Models 360 y04 Simultaneous Analysis Of Lasso And Dantzig Selector 617 y05 Regression-Model For Counting-Processes - A Large Sample Study 1218 y05 Nonparametric-Estimation From Incomplete Observations 1853 y06 Estimating Dimension Of A Model 3727 y06 Some Comments On Cp 770 y07 The Central Role Of The Propensity Score In Observational Studies For Causal 1497 Effects A Comparative Study 2025 y07 Stratification And Weighting Via The Propensity Score In Estimation Of Causal 334 Treatment Effects: A Comparative Study 2025 416 y08 Controlling The False Discovery Rate - A Practical And Powerful Approach To 2025 y041		8		22
903 Prior Distributions For Variance Parameters In Hierarchical Models(Comment On An Article By Browne And Draper) 906 903 Bayesian Image-Restoration, With 2 Applications In Spatial Statistics 797 904 On Asymptotically Optimal Confidence Regions And Tests For High-Dimensional Models 360 904 Confidence Intervals For Low Dimensional Parameters In High Dimensional Linear Models 350 904 Simultaneous Analysis Of Lasso And Dantzig Selector 617 905 Regression-Model For Counting-Processes - A Large Sample Study 1218 905 Nonparametric-Estimation From Incomplete Observations 1853 906 Some Comments On Cp 770 907 The Central Role Of The Propensity Score In Observational Studies For Causal Effects 1497 907 Stratification And Weighting Via The Propensity Score In Estimation Of Causal Treatment Effects: A Comparative Study 2025 907 Demystifying Double Robustness: A Comparison Of Alternative Strategies For Multiple Testing 2025 907 Demystifying Double Robustness: A Comparison Of Alternative Strategies For Multiple Testing 2035 908 The Control Of The False Discovery Rate - A Practical And Powerful Approach To Multiple Testing 2025	y02		305	24
On An Article By Browne And Draper) 797 y03 Bayesian Image-Restoration, With 2 Applications In Spatial Statistics 797 y04 On Asymptotically Optimal Confidence Regions And Tests For High-Dimensional Models 360 y04 Confidence Intervals For Low Dimensional Parameters In High Dimensional Linear Models 350 y04 Simultaneous Analysis Of Lasso And Dantzig Selector 617 y05 Regression-Model For Counting-Processes - A Large Sample Study 1218 y05 Nonparametric-Estimation From Incomplete Observations 1853 y06 Estimating Dimension Of A Model 3727 y06 Model-Based Clustering, Discriminant Analysis, And Density Estimation 594 y07 The Central Role Of The Propensity Score In Observational Studies For Causal 1497 y07 The Central Role Of The Propensity Score In Observational Studies For Causal 334 y08 Controlling The False Discovery Rate - A Practical And Powerful Approach To Multiple Testing 2025 y08 A Direct Approach To False Discovery Rate In Multiple Testing Under Dependency 644 y08 A Direct Approach To False Discovery Rate is A Direct Approach	y03	Bayesian Measures Of Model Complexity And Fit	2107	38
940 On Asymptotically Optimal Confidence Regions And Tests For 360 951 Confidence Intervals For Low Dimensional Parameters In High Dimensional 350 954 Confidence Intervals For Low Dimensional Parameters In High Dimensional 350 954 Simultaneous Analysis Of Lasso And Dantzig Selector 617 955 Regression-Model For Counting-Processes - A Large Sample Study 1218 955 Nonparametric-Estimation From Incomplete Observations 1853 956 Estimating Dimension Of A Model 3727 956 Model-Based Clustering, Discriminant Analysis, And Density Estimation 594 956 Some Comments On Cp 770 957 The Central Role Of The Propensity Score In Observational Studies For Causal 1497 956 Estimating A Population Mean From Incomplete Data 334 957 Treatment Effects: A Omparative Study 2025 958 Controlling The False Discovery Rate - A Practical And Powerful Approach To 2025 959 Sparse Inverse Covariance Estimation With The Graphical Lasso 754 959 Model Selection And Estimation In The Gaussian Graphical Model 477 950 High-Dimensional Graphs And Variabl	y03	On An Article By Browne And Draper)	906	28
High-Dimensional Models350V04Confidence Intervals For Low Dimensional Parameters In High Dimensional Linear Models350v05Regression-Model S And Life-Tables4087v05Regression-Model For Counting-Processes - A Large Sample Study V151218v05Nonparametric-Estimation From Incomplete Observations1853v06Estimating Dimension Of A Model Model-Based Clustering, Discriminant Analysis, And Density Estimation594v06Some Comments On Cp770v07The Central Role Of The Propensity Score In Observational Studies For Causal Effects1497v07Stratification And Weighting Via The Propensity Score In Estimation Of Causal Treatment Effects: A Comparative Study V07334v08Controlling The False Discovery Rate - A Practical And Powerful Approach To Multiple Testing2025v08Sparse Inverse Covariance Estimation With The Graphical Lasso V09855v09Sparse Inverse Covariance Estimation In The Gaussian Graphical Model477v10Bayesian Analysis Of Some Nonparametric Problems1373v10A Constructive Definition of Dirichlet Priors V11711v10Bayesian Analysis Of Some Nonparametric Problems1373v11Sliced Inverse Regression For Dimension Reduction V11930v11Sliced Inverse Regression For Dimension Reduction V11930v12Regularization And Variable Selection Via The Elastic Net V121584v13Regression Shrinkage And Selection Via The Elastic Net V121584v14	y03	Bayesian Image-Restoration, With 2 Applications In Spatial Statistics	797	;
Linear Models617904Simultaneous Analysis Of Lasso And Dantzig Selector617905Regression-Model For Counting-Processes - A Large Sample Study1218905Cox Regression-Model For Counting-Processes - A Large Sample Study1218905Nonparametric-Estimation From Incomplete Observations1853906Estimating Dimension Of A Model3727906Model-Based Clustering, Discriminant Analysis, And Density Estimation594907The Central Role Of The Propensity Score In Observational Studies For Causal1497907EffectsA Comparative Study334907The Central Role Of The Propensity Score In Estimation Of Causal334908Treatment Effects: A Comparative Study907909Demystifying Double Robustness: A Comparison Of Alternative Strategies For416908Estimating A Population Mean From Incomplete Data2025908The Control Of The False Discovery Rate - A Practical And Powerful Approach To Multiple Testing2025908Sparse Inverse Covariance Estimation With The Graphical Lasso754919High-Dimensional Graphs And Variable Selection With The Lasso885920Model Selection And Estimation AI Inference Using Mixtures724921Bayesian Analysis Of Some Nonparametric Problems1373921A Constructive Definition Of Dimension Reduction930931Sliced Inverse Regression For Dimension Reduction Space724941Sliced Inverse Regression For Dimension Reduction Space472 <td>y04</td> <td></td> <td>360</td> <td>3</td>	y04		360	3
y05Regression Models And Life-Tables4087y05Cox Regression-Model For Counting-Processes - A Large Sample Study1218y05Nonparametric-Estimation From Incomplete Observations1853y06Estimating Dimension Of A Model3727y06Model-Based Clustering, Discriminant Analysis, And Density Estimation594y07The Central Role Of The Propensity Score In Observational Studies For Causal1497effectsStratification And Weighting Via The Propensity Score In Estimation Of Causal334y07Treatment Effects: A Comparative Study2025y08Controlling The False Discovery Rate - A Practical And Powerful Approach To Multiple Testing2025y08The Control Of The False Discovery Rate In Multiple Testing Under Dependency of Multiple Testing644y08Sparse Inverse Covariance Estimation With The Graphical Lasso754y09Model Selection And Estimation In The Gaussian Graphical Model477y10Bayesian Analysis Of Some Nonparametric Problems711y10Bayesian Density-Estimation And Inference Using Mixtures724y11Sliced Inverse Regression For Dimension Reduction - Comment488y11An Adaptive Estimation Of Dimension Reduction Space472y12Regularization And Variable Selection Via The Elastic Net Regularization And Variable Selection Via The Ela	y04		350	3
V05Cox Regression-Model For Counting-Processes - A Large Sample Study1218V05Nonparametric-Estimation From Incomplete Observations1853V06Estimating Dimension Of A Model3727V07Model-Based Clustering, Discrimiant Analysis, And Density Estimation594V07The Central Role Of The Propensity Score In Observational Studies For Causal1497EffectsSome Comments On Cp770V07The Central Role Of The Propensity Score In Deservational Studies For Causal1497EffectsComparative Study2025V07Demystifying Double Robustness: A Comparison Of Alternative Strategies For416Estimating A Population Mean From Incomplete Data2025V08Controlling The False Discovery Rate - A Practical And Powerful Approach To Multiple Testing2025V09Sparse Inverse Covariance Estimation With The Graphical Lasso754V19High-Dimensional Graphs And Variable Selection With The Lasso885V10Bayesian Analysis Of Some Nonparametric Problems711V10Bayesian Density-Estimation And Inference Using Mixtures724V11Sliced Inverse Regression For Dimension Reduction - Comment488V11Sliced Inverse Regression For Dimension Reduction Space472V12Regularization And Variable Selection Via The Elastic Net1584V11Regularization And Variable Selection Via The Elastic Net1584V11Regularization And Variable Selection Via The Elastic Net1584V11Regularization And Variable Selecti	y04	Simultaneous Analysis Of Lasso And Dantzig Selector	617	1
V05Cox Regression-Model For Counting-Processes - A Large Sample Study1218V05Nonparametric-Estimation From Incomplete Observations1853V06Estimating Dimension Of A Model3727V07Model-Based Clustering, Discriminant Analysis, And Density Estimation594V07The Central Role Of The Propensity Score In Observational Studies For Causal1497EffectsEffects334V07Stratification And Weighting Via The Propensity Score In Estimation Of Causal334Treatment Effects:A Comparative Study416V07Demystifying Double Robustness: A Comparison Of Alternative Strategies For416Estimating A Population Mean From Incomplete Data2025V08Controlling The False Discovery Rate - A Practical And Powerful Approach To Multiple Testing2025V09Sparse Inverse Covariance Estimation With The Graphical Lasso754V19High-Dimensional Graphs And Variable Selection With The Lasso885V10Bayesian Analysis Of Some Nonparametric Problems711V10Bayesian Density-Estimation And Inference Using Mixtures724V11Sliced Inverse Regression For Dimension Reduction - Comment488V11Sliced Inverse Regression For Dimension Reduction Space472V12Regularization And Variable Selection Via The Elastic Net1544V11Regularization And Variable Selection Via The Elastic Net1544V12Least Angle Regression1259V13Regression Shrinkage And Selection Via The Elastic Net1544 </td <td>y05</td> <td>Regression Models And Life-Tables</td> <td>4087</td> <td>2</td>	y05	Regression Models And Life-Tables	4087	2
And A Department3727 Model-Based Clustering, Discriminant Analysis, And Density Estimation3727 594706Model-Based Clustering, Discriminant Analysis, And Density Estimation594707Some Comments On Cp770707The Central Role Of The Propensity Score In Observational Studies For Causal Effects1497707Stratification And Weighting Via The Propensity Score In Estimation Of Causal Treatment Effects: A Comparative Study (70334707Demystifying Double Robustness: A Comparison Of Alternative Strategies For Estimating A Population Mean From Incomplete Data416708Controlling The False Discovery Rate - A Practical And Powerful Approach To Multiple Testing2025708The Control Of The False Discovery Rate In Multiple Testing Under Dependency A Direct Approach To False Discovery Rates555709Sparse Inverse Covariance Estimation With The Graphical Lasso Model Selection And Estimation In The Gaussian Graphical Model477710Bayesian Analysis Of Some Nonparametric Problems A Constructive Definition Of Dirichlet Priors Sticed Inverse Regression For Dimension Reduction Sliced Inverse Regression For Dimension Reduction - Comment An Adaptive Estimation Of Dimension Reduction Space472712Regularization And Variable Selection Via The Elastic Net Least Angle Regression1259713Regularization And Variable Selection Via The Elastic Net1584714An Explicit Link Between Gaussian Fields And Gaussian Markov Random Fields: The Stochastic Partial Differential Equation Approach1584	705	Cox Regression-Model For Counting-Processes - A Large Sample Study	1218	1
Model-Based Clustering, Discriminant Analysis, And Density Estimation594700Some Comments On Cp770701The Central Role Of The Propensity Score In Observational Studies For Causal Effects1497702Stratification And Weighting Via The Propensity Score In Estimation Of Causal Treatment Effects: A Comparative Study334705Stratification And Weighting Via The Propensity Score In Estimation Of Causal Treatment Effects: A Comparative Study334707Demystifying Double Robustness: A Comparison Of Alternative Strategies For Estimating A Population Mean From Incomplete Data2025708Controlling The False Discovery Rate - A Practical And Powerful Approach To Multiple Testing2025708The Control Of The False Discovery Rate In Multiple Testing Under Dependency A Direct Approach To False Discovery Rates644709High-Dimensional Graphs And Variable Selection With The Lasso Model Selection And Estimation In The Gaussian Graphical Model477710Bayesian Analysis Of Some Nonparametric Problems Silced Inverse Regression For Dimension Reduction Silced Inverse Regression For Dimension Reduction - Comment An Adaptive Estimation Of Dirichlet Priors Silced Inverse Regression For Dimension Reduction Space1124712Regularization And Variable Selection Via The Elastic Net Least Angle Regression1259713Regularization And Variable Selection Via The Elastic Net Least Angle Regression1259714An Adaptive Estimation Of Dimension Reduction - Comment Least Angle Regression488715Regularization And Variable Selection Via The Elastic Net <t< td=""><td>v05</td><td>Nonparametric-Estimation From Incomplete Observations</td><td>1853</td><td>1</td></t<>	v05	Nonparametric-Estimation From Incomplete Observations	1853	1
606Some Comments On Cp770707The Central Role Of The Propensity Score In Observational Studies For Causal Effects1497708Stratification And Weighting Via The Propensity Score In Estimation Of Causal Treatment Effects: A Comparative Study Demystifying Double Robustness: A Comparison Of Alternative Strategies For Estimating A Population Mean From Incomplete Data314708Controlling The False Discovery Rate - A Practical And Powerful Approach To Multiple Testing2025709The Control Of The False Discovery Rate In Multiple Testing Under Dependency A Direct Approach To False Discovery Rates644709High-Dimensional Graphs And Variable Selection With The Graphical Lasso Model Selection And Estimation In The Gaussian Graphical Model754710Bayesian Analysis Of Some Nonparametric Problems A Constructive Definition Of Dirichlet Priors Silced Inverse Regression For Dimension Reduction - Comment An Adaptive Estimation Of Dimension Reduction - Comment An Adaptive Estimation Of Dimension Reduction - Comment An Adaptive Estimation Of Dimension Reduction Space1124712Regularization And Variable Selection Via The Elastic Net Least Angle Regression1125713Regrussion Shrinkage And Selection Via The Elastic Net Least Angle Regression1259714An Explicit Link Between Gaussian Fields And Gaussian Markov Random Fields: The Stochastic Partial Differential Equation Approach512	06	Estimating Dimension Of A Model	3727	
707The Central Role Of The Propensity Score In Observational Studies For Causal Effects1497707Stratification And Weighting Via The Propensity Score In Estimation Of Causal Treatment Effects: A Comparative Study334707Demystifying Double Robustness: A Comparison Of Alternative Strategies For Estimating A Population Mean From Incomplete Data416708Controlling The False Discovery Rate - A Practical And Powerful Approach To Multiple Testing2025708The Control Of The False Discovery Rate In Multiple Testing Under Dependency A Direct Approach To False Discovery Rates555709Sparse Inverse Covariance Estimation With The Graphical Lasso754709High-Dimensional Graphs And Variable Selection With The Lasso885709Model Selection And Estimation In The Gaussian Graphical Model477710Bayesian Analysis Of Some Nonparametric Problems1373711Bayesian Density-Estimation And Inference Using Mixtures724711Sliced Inverse Regression For Dimension Reduction930711Sliced Inverse Regression For Dimension Reduction Space472712Regularization And Variable Selection Via The Elastic Net1584713Regression Shrinkage And Selection Via The Elastic Net1584714Least Angle Regression1259715Regularization And Variable Selection Via The Elastic Net1584712Regularization And Variable Selection Via The Elastic Net1584713Least Angle Regression1259714An Adaptive Estimation And Selection				4
Effects07Stratification And Weighting Via The Propensity Score In Estimation Of Causal Treatment Effects: A Comparative Study33407Demystifying Double Robustness: A Comparison Of Alternative Strategies For Estimating A Population Mean From Incomplete Data41608Controlling The False Discovery Rate - A Practical And Powerful Approach To Multiple Testing202508The Control Of The False Discovery Rate In Multiple Testing Under Dependency A Direct Approach To False Discovery Rates64409A Direct Approach To False Discovery Rates55509Sparse Inverse Covariance Estimation With The Graphical Lasso75409High-Dimensional Graphs And Variable Selection With The Lasso88509Model Selection And Estimation In The Gaussian Graphical Model47710Bayesian Analysis Of Some Nonparametric Problems137310A Constructive Definition Of Dirichlet Priors71111Bayesian Density-Estimation And Inference Using Mixtures72412Sliced Inverse Regression For Dimension Reduction93013Sliced Inverse Regression For Dimension Reduction Space47214Regularization And Variable Selection Via The Elastic Net158412Least Angle Regression125913Regression Shrinkage And Selection Via The Elastic Net158414Least Angle Regression125914An Explicit Link Between Gausaan Fields And Gaussian Markov Random Fields:51215The Stochastic Partial Differential Equation Approach1259 <td>06</td> <td>Some Comments On Cp</td> <td>770</td> <td>1</td>	06	Some Comments On Cp	770	1
Treatment Effects: A Comparative Study41607Demystifying Double Robustness: A Comparison Of Alternative Strategies For Estimating A Population Mean From Incomplete Data41608Controlling The False Discovery Rate - A Practical And Powerful Approach To Multiple Testing202508The Control Of The False Discovery Rate - A Practical And Powerful Approach To Multiple Testing202508The Control Of The False Discovery Rate In Multiple Testing Under Dependency Sparse Inverse Covariance Estimation With The Graphical Lasso64409High-Dimensional Graphs And Variable Selection With The Lasso88509Model Selection And Estimation In The Gaussian Graphical Model47710Bayesian Analysis Of Some Nonparametric Problems137311Bayesian Density-Estimation And Inference Using Mixtures72411Sliced Inverse Regression For Dimension Reduction93012Regularization Paths For Generalized Linear Models Via Coordinate Descent112412Regularization And Variable Selection Via The Elastic Net158413Regression Shrinkage And Selection Via The Lasso475913Regression Shrinkage And Selection Via The Elastic Net158414Least Angle Regression125914An Explicit Link Between Gaussian Fields And Gaussian Markov Random Fields:51214An Explicit Link Between Gaussian Fields And Gaussian Markov Random Fields:512	07	- •	1497	1
Estimating A Population Mean From Incomplete Data08Controlling The False Discovery Rate - A Practical And Powerful Approach To Multiple Testing202508The Control Of The False Discovery Rate In Multiple Testing Under Dependency A Direct Approach To False Discovery Rates64408A Direct Approach To False Discovery Rates55509Sparse Inverse Covariance Estimation With The Graphical Lasso75419High-Dimensional Graphs And Variable Selection With The Lasso885109Model Selection And Estimation In The Gaussian Graphical Model47710Bayesian Analysis Of Some Nonparametric Problems137310A Constructive Definition Of Dirichlet Priors711210Bayesian Density-Estimation And Inference Using Mixtures724111Sliced Inverse Regression For Dimension Reduction930121Sliced Inverse Regression For Dimension Reduction Space472121Regularization Paths For Generalized Linear Models Via Coordinate Descent1124122Regularization And Variable Selection Via The Elastic Net1584123Least Angle Regression125913Regression Shrinkage And Selection Via The Elastic Net158414Least Angle Regression125914An Explicit Link Between Gaussian Fields And Gaussian Markov Random Fields:51214An Explicit Link Between Gaussian Fields And Gaussian Markov Random Fields:512	707	Treatment Effects: A Comparative Study	334	
Multiple Testing644708The Control Of The False Discovery Rate In Multiple Testing Under Dependency644708A Direct Approach To False Discovery Rates555709Sparse Inverse Covariance Estimation With The Graphical Lasso754709High-Dimensional Graphs And Variable Selection With The Lasso885709Model Selection And Estimation In The Gaussian Graphical Model477710Bayesian Analysis Of Some Nonparametric Problems1373710A Constructive Definition Of Dirichlet Priors711711Bayesian Density-Estimation And Inference Using Mixtures724711Sliced Inverse Regression For Dimension Reduction930711Sliced Inverse Regression For Dimension Reduction Space472712Regularization Paths For Generalized Linear Models Via Coordinate Descent1124712Regularization And Variable Selection Via The Elastic Net1584713Regression Shrinkage And Selection Via The Elastic Net1584714Least Angle Regression1259715Regularization And Variable Selection Via The Elastic Net1584713Least Angle Regression1259714An Explicit Link Between Gaussian Fields And Gaussian Markov Random Fields:512714The Stochastic Partial Differential Equation Approach512	707		416	2
708The Control Of The False Discovery Rate In Multiple Testing Under Dependency644A Direct Approach To False Discovery Rates555709Sparse Inverse Covariance Estimation With The Graphical Lasso754709High-Dimensional Graphs And Variable Selection With The Lasso885709Model Selection And Estimation In The Gaussian Graphical Model477710Bayesian Analysis Of Some Nonparametric Problems1373710A Constructive Definition Of Dirichlet Priors711710Bayesian Density-Estimation And Inference Using Mixtures724711Sliced Inverse Regression For Dimension Reduction930711Sliced Inverse Regression For Dimension Reduction - Comment488711Sliced Inverse Regression For Dimension Reduction Space472712Regularization Paths For Generalized Linear Models Via Coordinate Descent1124712Regularization And Variable Selection Via The Elastic Net1584713Regression Shrinkage And Selection Via The Lasso4759713Regularization And Variable Selection Via The Elastic Net1584713Least Angle Regression1259714An Explicit Link Between Gaussian Fields And Gaussian Markov Random Fields: The Stochastic Partial Differential Equation Approach512	/08	• • • • • • • • • • • • • • • • • • • •	2025	
709Sparse Inverse Covariance Estimation With The Graphical Lasso754709High-Dimensional Graphs And Variable Selection With The Lasso885709Model Selection And Estimation In The Gaussian Graphical Model477710Bayesian Analysis Of Some Nonparametric Problems1373710A Constructive Definition Of Dirichlet Priors711710Bayesian Density-Estimation And Inference Using Mixtures724711Sliced Inverse Regression For Dimension Reduction930711Sliced Inverse Regression For Dimension Reduction - Comment488712Regularization Paths For Generalized Linear Models Via Coordinate Descent1124712Regularization And Variable Selection Via The Elastic Net1584713Regression Shrinkage And Selection Via The Lasso4759713Regularization And Variable Selection Via The Elastic Net1584714Least Angle Regression1259715An Explicit Link Between Gaussian Fields And Gaussian Markov Random Fields: The Stochastic Partial Differential Equation Approach512		The Control Of The False Discovery Rate In Multiple Testing Under Dependency		2
High-Dimensional Graphs And Variable Selection With The Lasso885Model Selection And Estimation In The Gaussian Graphical Model477Bayesian Analysis Of Some Nonparametric Problems1373A Constructive Definition Of Dirichlet Priors711Bayesian Density-Estimation And Inference Using Mixtures724Sliced Inverse Regression For Dimension Reduction930V11Sliced Inverse Regression For Dimension Reduction - Comment488V11An Adaptive Estimation Of Dimension Reduction Space472V12Regularization Paths For Generalized Linear Models Via Coordinate Descent1124V12Regularization And Variable Selection Via The Elastic Net1584V13Regression Shrinkage And Selection Via The Elastic Net1584V13Least Angle Regression1259V14An Explicit Link Between Gaussian Fields And Gaussian Markov Random Fields:512V14An Explicit Link Between Gaussian Fields And Gaussian Markov Random Fields:512	708	A Direct Approach To False Discovery Rates	555	
Model Selection And Estimation In The Gaussian Graphical Model47710Bayesian Analysis Of Some Nonparametric Problems137311A Constructive Definition Of Dirichlet Priors71112Bayesian Density-Estimation And Inference Using Mixtures72413Sliced Inverse Regression For Dimension Reduction93014Sliced Inverse Regression For Dimension Reduction - Comment48815An Adaptive Estimation Of Dimension Reduction Space47212Regularization Paths For Generalized Linear Models Via Coordinate Descent112412Regularization And Variable Selection Via The Elastic Net158413Regression Shrinkage And Selection Via The Elastic Net158414Least Angle Regression125915Regularization And Variable Selection Via The Elastic Net158416Least Angle Regression125917An Explicit Link Between Gaussian Fields And Gaussian Markov Random Fields:51217The Stochastic Partial Differential Equation Approach512	/09	Sparse Inverse Covariance Estimation With The Graphical Lasso	754	
10Bayesian Analysis Of Some Nonparametric Problems137311A Constructive Definition Of Dirichlet Priors71112Bayesian Density-Estimation And Inference Using Mixtures72413Sliced Inverse Regression For Dimension Reduction93014Sliced Inverse Regression For Dimension Reduction - Comment48815An Adaptive Estimation Of Dimension Reduction Space47216Regularization Paths For Generalized Linear Models Via Coordinate Descent112417Regularization And Variable Selection Via The Elastic Net158417Least Angle Regression125917Regularization And Variable Selection Via The Elastic Net158417Least Angle Regression125917Regularization And Variable Selection Via The Elastic Net158417Least Angle Regression125917Regularization And Variable Selection Via The Elastic Net158417Least Angle Regression125918Regression Shrinkage And Selection Via The Elastic Net158419Least Angle Regression125911An Explicit Link Between Gaussian Fields And Gaussian Markov Random Fields:51214An Explicit Link Between Gaussian Fields And Gaussian Markov Random Fields:51214An Explicit Link Differential Equation Approach512				1
A Constructive Definition Of Dirichlet Priors71110Bayesian Density-Estimation And Inference Using Mixtures72411Sliced Inverse Regression For Dimension Reduction93011Sliced Inverse Regression For Dimension Reduction - Comment48811An Adaptive Estimation Of Dimension Reduction Space47212Regularization Paths For Generalized Linear Models Via Coordinate Descent112412Regularization And Variable Selection Via The Elastic Net158412Least Angle Regression125913Regression Shrinkage And Selection Via The Lasso475914An Explicit Link Between Gaussian Fields And Gaussian Markov Random Fields:51214An Explicit Link Between Gaussian Fields And Gaussian Markov Random Fields:512	09	Model Selection And Estimation In The Gaussian Graphical Model	477	
10Bayesian Density-Estimation And Inference Using Mixtures72411Sliced Inverse Regression For Dimension Reduction93011Sliced Inverse Regression For Dimension Reduction - Comment48811An Adaptive Estimation Of Dimension Reduction Space47212Regularization Paths For Generalized Linear Models Via Coordinate Descent112412Regularization And Variable Selection Via The Elastic Net158412Least Angle Regression125913Regression Shrinkage And Selection Via The Lasso475914Least Angle Regression125915Regularization And Variable Selection Via The Elastic Net158415Least Angle Regression125914An Explicit Link Between Gaussian Fields And Gaussian Markov Random Fields:51214The Stochastic Partial Differential Equation Approach512	10		1373	
Sliced Inverse Regression For Dimension Reduction930Sliced Inverse Regression For Dimension Reduction - Comment488An Adaptive Estimation Of Dimension Reduction Space472Regularization Paths For Generalized Linear Models Via Coordinate Descent1124Regularization And Variable Selection Via The Elastic Net1584Least Angle Regression1259Regularization And Variable Selection Via The Lasso4759Regularization And Variable Selection Via The Elastic Net1584Least Angle Regression1259An Explicit Link Between Gaussian Fields And Gaussian Markov Random Fields:512The Stochastic Partial Differential Equation Approach512				1
11Sliced Inverse Regression For Dimension Reduction - Comment488An Adaptive Estimation Of Dimension Reduction Space47212Regularization Paths For Generalized Linear Models Via Coordinate Descent112412Regularization And Variable Selection Via The Elastic Net158412Least Angle Regression125913Regression Shrinkage And Selection Via The Elastic Net158414Least Angle Regression125915Regularization And Variable Selection Via The Elastic Net158416Least Angle Regression125917Regularization And Variable Selection Via The Elastic Net158418Least Angle Regression125919An Explicit Link Between Gaussian Fields And Gaussian Markov Random Fields:51214An Explicit Link Between Gaussian Fields And Gaussian Markov Random Fields:512				
An Adaptive Estimation Of Dimension Reduction Space47211An Adaptive Estimation Of Dimension Reduction Space47212Regularization Paths For Generalized Linear Models Via Coordinate Descent112412Regularization And Variable Selection Via The Elastic Net158412Least Angle Regression125913Regression Shrinkage And Selection Via The Lasso475913Regularization And Variable Selection Via The Elastic Net158414Least Angle Regression125915Regularization And Variable Selection Via The Elastic Net158416Least Angle Regression125917An Explicit Link Between Gaussian Fields And Gaussian Markov Random Fields:51214An Explicit Link Differential Equation Approach512		0		2
12Regularization And Variable Selection Via The Elastic Net158412Least Angle Regression125913Regression Shrinkage And Selection Via The Lasso475913Regularization And Variable Selection Via The Elastic Net158414Least Angle Regression125915An Explicit Link Between Gaussian Fields And Gaussian Markov Random Fields:51216The Stochastic Partial Differential Equation Approach512				2
12Regularization And Variable Selection Via The Elastic Net158412Least Angle Regression125913Regression Shrinkage And Selection Via The Lasso475913Regularization And Variable Selection Via The Elastic Net158414Least Angle Regression125915An Explicit Link Between Gaussian Fields And Gaussian Markov Random Fields:51216Stochastic Partial Differential Equation Approach512	v12	Regularization Paths For Generalized Linear Models Via Coordinate Descent	1124	1
13 Regression Shrinkage And Selection Via The Lasso 4759 13 Regularization And Variable Selection Via The Elastic Net 1584 14 Least Angle Regression 1259 14 An Explicit Link Between Gaussian Fields And Gaussian Markov Random Fields: The Stochastic Partial Differential Equation Approach 512		-		1
13 Regularization And Variable Selection Via The Elastic Net 1584 13 Least Angle Regression 1259 14 An Explicit Link Between Gaussian Fields And Gaussian Markov Random Fields: The Stochastic Partial Differential Equation Approach 512	12	Least Angle Regression	1259	1
713 Regularization And Variable Selection Via The Elastic Net 1584 713 Least Angle Regression 1259 714 An Explicit Link Between Gaussian Fields And Gaussian Markov Random Fields: 512 The Stochastic Partial Differential Equation Approach 512	13	Regression Shrinkage And Selection Via The Lasso	4759	
 An Explicit Link Between Gaussian Fields And Gaussian Markov Random Fields: 512 The Stochastic Partial Differential Equation Approach 		0		1
The Stochastic Partial Differential Equation Approach	13	Least Angle Regression	1259	1
	/14	-	512	5
Integrated Nested Laplace Approximations	y14		812	10
v14 Stationary Process Approximation For The Analysis Of Large Spatial Datasets 380	714	Stationary Process Approximation For The Analysis Of Large Spatial Datasets	380	1

Table 33: Y (incoming citation) factor hubs - k = 30, ℓ_z = 25000, ℓ_y = 25000

P15 Empirical Likelihood Ratio Confidence-Regions 913 1 P15 Empirical Likelihood And General Estimating Equations 877 1 P16 Longitudinal Data-Analysis Using Generalized Linear-Models 2624 1 P16 Longitudinal Data-Analysis For Discrete And Continuous Outcomes 516 1 P17 Functional Linear Regression Analysis For Longitudinal Data 640 2 P17 Functional Linear Regression Analysis For Longitudinal Data 342 1 P17 Functional Linear Regression Canalysis For Longitudinal Data 342 1 P17 Methodology And Convergence Rates For Functional Linear Regression 295 1 P18 A Class Of Distributions Which Includes The Normal Ones 886 1 P18 Regression Quantile Regression 286 1 P19 Regression Quantile Regression And The Oracle Model Selection Theory 291 1 P18 Reference Notal Bising Data 1005 1 P10 Regression-Coefficients When Some Regressors Are Not Always 1034 2 P21 Edifficient Strib Adaptive Interim Analyses 277 27 P22 <th>ID</th> <th>Title</th> <th>Cited by</th> <th>Cites</th>	ID	Title	Cited by	Cites
P15 Empirical Likelihood And General Estimating Equations 877 1 P16 Longitudinal Data-Analysis Using Generalized Linear-Models 2624 1 Punctions 215 1 Punctions 235 1 Punctions 235 1 Punctional Data Analysis For Discrete And Continuous Outcomes 516 1 Punctional Linear Regression Analysis For Longitudinal Data 640 2 Punctional Linear Regression Analysis For Fourtional Linear Regression 295 1 Punctional Linear Regression Nullise 663 2 2 It A Class Of Distributions Which Includes The Normal Ones 886 1603 2 P18 Regression Quantiles 1603 2 2 P19 Regression Quantiles 1603 2 2 P19 Regression Contalitie Regression 286 1 2 P10 Regression Contalitie Regression And The Oracle Model Selection Theory 291 1 P20 Bayes Factors 1553 55 2 1 16 16 2 P21 Inference And Missing Data <td< td=""><td>v15</td><td>Empirical Likelihood Ratio Confidence-Intervals For A Single Functional</td><td>1115</td><td>6</td></td<>	v15	Empirical Likelihood Ratio Confidence-Intervals For A Single Functional	1115	6
16 Longitudinal Data-Analysis Using Generalized Linear-Models 2624 1 17 Improving Generalised Estimating Equations Using Quadratic Inference 235 1 17 Functions 516 1 17 Functional Data Analysis For Discrete And Continuous Outcomes 516 1 17 Functional Linear Regression Analysis For Longitudinal Data 640 2 17 Functional Linear Regression Analysis For Longitudinal Data 640 2 18 A Class Of Distributions Which Includes The Normal Ones 886 5 18 The Multivariate Stew-Normal Distribution 632 2 19 Bayesian Quantile Regression 286 2 19 Bayesian Quantile Regression And The Oracle Model Selection Theory 291 2 20 Bayesian Quantile Regression-Coefficients When Some Regressors Are Not Always 1034 2 21 Inference And Missing Data 1905 3 3 212 Estimation Of Regression-Coefficients When Some Regressors Are Not Always 1034 2 22 Closed Testing Procedures With Adaptive Interim Analyses 277 27 22	y15	Empirical Likelihood Ratio Confidence-Regions	913	14
16 Improving Generalised Estimating Equations Using Quadratic Inference 235 1 17 Functional Data Analysis For Discrete And Continuous Outcomes 516 10 17 Functional Data Analysis For Discrete And Continuous Outcomes 516 10 17 Functional Linear Regression Analysis For Longitudinal Data 640 2 17 Functional Linear Regression Convergence Rates For Functional Linear Regression 295 11 18 A Class Of Distributions Which Includes The Normal Ones 886 21 18 Statistical Applications Of The Multivariate Skew Normal Distribution 600 2 19 Bayesian Quantiles Regression And The Oracle Model Selection Theory 291 201 20 Bayes Factors 1553 5 21 Inference And Missing Data 1905 11 221 Inference And Missing Data 1905 1034 2 221 Inference And Missing Data 1905 1034 2 221 Inference And Missing Data 1905 1034 2 222 Closed Testing Procedures With Special Reference To Ordered Analysis Of Variance 557 1034	y15	Empirical Likelihood And General Estimating Equations	877	17
Functions 516 1 16 Longitudinal Data-Analysis For Discrete And Continuous Outcomes 516 1 17 Functional Linear Regression Analysis For Longitudinal Data 342 1 17 Methodology And Convergence Rates For Functional Linear Regression 295 1 18 A Class Of Distributions Which Includes The Normal Ones 886 18 The Multivariate Skew-Normal Distribution 632 3 19 Regression Quantiles 1603 2 19 Bayesian Quantile Regression And The Oracle Model Selection Theory 291 3 20 Bayesian Quantile Regression And The Oracle Model Selection Theory 291 3 21 Inference And Missing Data 1035 5 22 Variable Selection Via Gibbs Sampling 781 5 23 Adjusting For Nonignorable Drop-Out Using Semiparametric Nonresponse 480 3 24 Adjusting For Nonignorable Drop-Out Using Sequential Trials 211 10 25 Evaluation Of Experiments With Adaptive Interim Analyses 277 3 22 Closed Testing Procedures With Special Reference To Ordered Analysis Of Variance	16	Longitudinal Data-Analysis Using Generalized Linear-Models	2624	11
17 Functional Linear Regression Analysis For Longitudinal Data 640 2 17 Functional Linear Regression Analysis For Longitudinal Data 342 1 17 Methodology And Convergence Rates For Functional Linear Regression 295 1 18 A Class Of Distributions Which Includes The Normal Ones 886 3 18 The Multivariate Skew-Normal Distribution 490 3 19 Regression Quantiles 1603 2 19 Regression Quantile Regression And The Oracle Model Selection Theory 291 - 20 Bayes Factors 1553 5 20 Variable Selection Via Gibbs Sampling 781 - 21 Inference And Missing Data 1905 - 21 Inference And Missing Data 1905 - 21 Inference Nonignorable Drop-Out Using Semiparametric Nonresponse 480 3 Models 2 - - - 22 Closed Testing Procedures With Adaptive Interim Analyses 277 - 23 Approximate Inference In Generalized Linear Mixed Models 1345 4 24	16		235	13
17 Functional Linear Regression Analysis For Longitudinal Data 342 1 17 Methodology And Convergence Rates For Functional Linear Regression 295 1 18 A Class Of Distributions Which Includes The Normal Ones 886 1 18 Methodology And Convergence Rates For Functional Linear Regression 603 2 19 Regression Quantile Regression And The Oracle Model Selection Theory 291 2 20 Bayesian Quantile Regression And The Oracle Model Selection Theory 291 2 20 Bayes Factors 1553 5 20 Variable Selection Via Gibbs Sampling 781 2 21 Inference And Missing Data 1905 2 21 Estimation Of Regression-Coefficients When Some Regressors Are Not Always 1034 2 22 Closed Testing Procedures With Special Reference To Ordered Analysis Of Variance 557 2 22 Closed Testing Procedures With Adaptive Interim Analyses 277 2 23 Adaptive Sampling 304 1 24 Adaptive Sample Size Calculations In Group Sequential Trials 241 1 25 Ev	16	Longitudinal Data-Analysis For Discrete And Continuous Outcomes	516	16
117 Methodology And Convergence Rates For Functional Linear Regression 295 1 18 A Class Of Distributions Which Includes The Normal Ones 886 18 A Class Of Distributions Which Includes The Normal Ones 886 19 Regression Quantiles 1603 2 19 Bayesian Quantile Regression And The Oracle Model Selection Theory 291 286 20 Bayes Factors 1553 5 21 Inference And Missing Data 1905 2 21 Inference And Missing Data 1905 2 22 Clased Testing Procedures With Special Reference To Ordered Analysis Of S77 7 7 22 Closed Testing Procedures With Adaptive Interim Analyses 277 7 23 Adquive Sampel Size Calculations In Group Sequential Trials 241 1 24 Adaptive Sampel Size Calculations In Group Sequential Trials 241 1 25 Adaptive Sampel Size Calculations In Group Sequential Trials 241 1 26 Closed Testing Procedures With Adaptive Interim Analyses 277 7 272 Closed Testing Procedures In Carolog Sequential Trials 241 <	$^{\prime}17$		640	24
18 A Class Of Distributions Which Includes The Normal Ones \$86 18 The Multivariate Skew-Normal Distribution 632 18 Statistical Applications Of The Multivariate Skew Normal Distribution 490 19 Regression Quantile Regression And The Oracle Model Selection Theory 291 20 Bayes Factors 1553 5 20 Variable Selection Via Gibbs Sampling 781 - 210 Inference And Missing Data 1905 - 221 Estimation Of Regression-Coefficients When Some Regressors Are Not Always 1034 2 221 Adjusting For Nonignorable Drop-Out Using Semiparametric Nonresponse 480 3 Models 277 - - - - 222 Closed Testing Procedures With Adaptive Interim Analyses 277 - - 222 Closed Testing With B-Splines And Penalties 1074 - - 223 Approximate Inference In Generalized Linear Mixed Models 1343 4 4 233 Approximate Inference In Generalized Linear Mixed Models 1344 4 234 Approximate Inference Relaced Inference Matrices				19
18 The Multivariate Skew-Normal Distribution 632 18 Statistical Applications Of The Multivariate Skew Normal Distribution 490 19 Regression Quantile 1603 2 19 Regression Quantile Regression 286 1603 2 19 Composite Quantile Regression And The Oracle Model Selection Theory 291 17 20 Bayes Factors 1553 5 21 Variable Selection Via Gibbs Sampling 751 17 220 Variable Selection Via Gibbs Sampling 751 17 231 Inference And Missing Data 1905 190 241 Inference And Missing Data 1905 1034 2 252 Closed Testing Procedures With Special Reference To Ordered Analysis Of Variance 557 104 252 Closed Testing Procedures With Adaptive Interim Analyses 277 104 253 Apptroximate Inference In Generalized Linear Mixed Models 1345 4 254 Approximate Inference In Generalized Linear Mixed Models 1345 4 264 Covariance Regularization By Thresholding 399 2 1 <td>17</td> <td>Methodology And Convergence Rates For Functional Linear Regression</td> <td>295</td> <td>12</td>	17	Methodology And Convergence Rates For Functional Linear Regression	295	12
18 Statistical Applications Of The Multivariate Skew Normal Distribution 490 19 Regression Quantiles 1603 2 19 Bayesian Quantile Regression 286 10 Composite Quantile Regression And The Oracle Model Selection Theory 291 20 Bayes Factors 1553 5 20 Variable Selection Via Gibbs Sampling 781 - 20 The Bayesian Lasso 568 1 21 Inference And Missing Data 1905 - 21 Inference And Missing Data 1905 - 21 Inference And Missing Data 1905 - 22 Observed 0 - - 23 Adjusting For Nonignorable Drop-Out Using Semiparametric Nonresponse 480 3 24 Adjusting For Nonignorable Drop-Out Using Sequential Trials 241 11 24 Adjustive Sample Size Calculations In Group Sequential Trials 241 11 25 Evaluation Of Experiments With Adaptive Interim Analyses 277 - 24 Parioxinate Inference In Generalized Linear Mixed Models 1345 4				Ę
19 Regression Quantiles 1603 2 19 Bayesian Quantile Regression And The Oracle Model Selection Theory 291 20 Bayes Factors 1553 5 20 Variable Selection Via Gibbs Sampling 781 5 20 Variable Selection Via Gibbs Sampling 781 5 20 The Bayesian Lasso 568 1 21 Inference And Missing Data 1905 5 221 Adjusting For Nonignorable Drop-Out Using Semiparametric Nonresponse Models 304 2 222 Closed Testing Procedures With Special Reference To Ordered Analysis Of Variance 557 57 222 Closed Testing Procedures With Adaptive Interim Analyses 277 57 223 Adaptive Sample Size Calculations In Group Sequential Trials 241 11 233 Flexible Smoothing With B-Splines And Penalties 1074 54 243 Random-Effects Models For Longitudinal Data 1540 1 243 Ragularized Estimation Of The Largest Eigenvalue In Principal Components 486 244 Regularized Estimation Of Large Covariance Matrices 392 1				8
19 Bayesian Quantile Regression 286 19 Composite Quantile Regression And The Oracle Model Selection Theory 291 20 Bayes Factors 1553 5 20 Variable Selection Via Gibbs Sampling 781 - 210 Inference And Missing Data 1905 - 221 Estimation Of Regression-Coefficients When Some Regressors Are Not Always 1034 2 222 Closed Testing Procedures With Special Reference To Ordered Analysis Of 557 - 222 Closed Testing Procedures With Adaptive Interim Analyses 277 - 223 Adaptive Sample Size Calculations In Group Sequential Trials 241 1074 223 Flexible Smoothing With B-Splines And Penalties 1074 - 234 Random-Effects Models For Longitudinal Data 1540 1 243 Poroxinate Inference In Generalized Linear Mixed Models 1345 4 244 On The Distribution Of The Largest Eigenvalue In Principal Components 486 - 244 Quarized Estimation Of Large Covariance Marices 392 1 245 Monte-Carlo Sampling Methods Using Markov Chains And Their Applications </td <td>/18</td> <td>Statistical Applications Of The Multivariate Skew Normal Distribution</td> <td>490</td> <td>(</td>	/18	Statistical Applications Of The Multivariate Skew Normal Distribution	490	(
19 Composite Quantile Regression And The Oracle Model Selection Theory 291 20 Bayes Factors 1553 5 20 Variable Selection Via Gibbs Sampling 781 781 20 The Bayesian Lasso 568 1 21 Inference And Missing Data 1905 7 21 Estimation Of Regression-Coefficients When Some Regressors Are Not Always 1034 2 22 Observed 480 3 23 Adjusting For Nonignorable Drop-Out Using Semiparametric Nonresponse 480 3 241 Adjusting For Nonignorable Drop-Out Using Semiparametric Nonresponse 480 3 242 Closed Testing Procedures With Adaptive Interim Analyses 277 7 252 Closed Testing Procedures With Adaptive Interim Analyses 277 7 24 Adaptive Sample Size Calculations In Group Sequential Trials 241 1 253 Approximate Inference In Generalized Linear Mixed Models 1345 4 263 Approximate Inference In Generalized Linear Mixed Models 1345 4 264 Covariance Regularization By Thresholding 399 2	$^{\prime}19$	÷ .		2
20 Bayes Factors 1553 5 20 Variable Selection Via Gibbs Sampling 781 781 20 The Bayesian Lasso 568 1 21 Inference And Missing Data 1905 9 21 Inference And Missing Data 1905 9 21 Adjusting For Nonignorable Drop-Out Using Semiparametric Nonresponse Models 480 3 22 Closed Testing Procedures With Special Reference To Ordered Analysis Of Variance 557 9 22 Closed Testing Procedures With Adaptive Interim Analyses 277 9 23 Adaptive Sample Size Calculations In Group Sequential Trials 241 1 24 Flexible Smoothing With B-Splines And Penalties 1074 1 25 Monde-Effects Models For Longitudinal Data 1540 1 24 Covariance Regularization By Thresholding 399 2 25 Monte-Carlo Sampling Methods Using Markov Chains And Their Applications 1431 26 Generalized Paproaches To Calculating Marginal Densities 1695 27 Regularized Estimation Of Large Covariance Matrices 329 1 28 <td></td> <td></td> <td></td> <td>,</td>				,
20 Variable Selection Via Gibbs Sampling 781 20 The Bayesian Lasso 568 1 20 Inference And Missing Data 1905 21 Inference And Missing Data 1905 22 Extimation Of Regression-Coefficients When Some Regressors Are Not Always 1034 2 21 Adjusting For Nonignorable Drop-Out Using Semiparametric Nonresponse 480 3 Models 22 Closed Testing Procedures With Special Reference To Ordered Analysis Of 557 22 Closed Testing Procedures With Adaptive Interim Analyses 277 27 23 Adaptive Sample Size Calculations In Group Sequential Trials 241 10 24 Adprive Sample Size Calculations In Group Sequential Trials 1074 25 Kachom-Effects Models For Longitudinal Data 1540 1 26 Ovariance Regularization By Thresholding 399 2 27 Regularized Estimation Of Large Covariance Matrices 392 1 28 Reversible Jump Markov Chain Monte Carlo Computation And Bayesian Model 1193 1 29 Profile Likelihood Inferences On Semiparametric Varying-Coefficient Partially 360	19	Composite Quantile Regression And The Oracle Model Selection Theory	291	
220The Bayesian Lasso5681221Inference And Missing Data1905221Estimation Of Regression-Coefficients When Some Regressors Are Not Always Observed10342221Adjusting For Nonignorable Drop-Out Using Semiparametric Nonresponse Models4803222Closed Testing Procedures With Special Reference To Ordered Analysis Of Variance557557222Evaluation Of Experiments With Adaptive Interim Analyses277557223Adaptive Sample Size Calculations In Group Sequential Trials24110224Random-Effects Models For Longitudinal Data15401234Random-Effects Models For Longitudinal Data15401244Covariance Regularization By Thresholding Sampling-Based Approaches To Calculating Marginal Densities3992255Sampling-Based Approaches To Calculating Marginal Densities16955221256Generalized Partially Linear Single-Index Models32911266Generalized Partially Linear Single-Index Models32911276A Generalized Of Sampling Without Replacement From A Finite Universe11602276A Generalized Treatment Rules Using Outcome Weighted Learning2802277Estimation Of Sampling Without Replacement From A Finite Universe11602276A Generalized Treatment Rules Using Outcome Weighted Learning2802277A constrained For Incomplete Data2802278A Sta	20	*	1553	5
21 Inference And Missing Data 1905 21 Estimation Of Regression-Coefficients When Some Regressors Are Not Always 1034 2 221 Adjusting For Nonignorable Drop-Out Using Semiparametric Nonresponse 480 3 221 Adjusting For Nonignorable Drop-Out Using Semiparametric Nonresponse 480 3 222 Closed Testing Procedures With Special Reference To Ordered Analysis Of 557 7 222 Evaluation Of Experiments With Adaptive Interim Analyses 277 7 223 Flexible Smoothing With B-Splines And Penalties 1074 14 233 Flexible Smoothing With B-Splines And Penalties 1074 145 243 Random-Effects Models For Longitudinal Data 1540 1 244 On The Distribution Of The Largest Eigenvalue In Principal Components 486 Analysis 399 2 1 244 Covariance Regularization By Thresholding 399 2 245 Monte-Carlo Sampling Methods Using Markov Chains And Their Applications 1431 245 Sampling-Based Approaches To Calculating Marginal Densities 1695 256 Reversible Jump Markov Chain Monte Carlo Computatio				ł
221 Estimation Of Regression-Coefficients When Some Regressors Are Not Always Observed 1034 2 221 Adjusting For Nonignorable Drop-Out Using Semiparametric Nonresponse Models 480 3 222 Closed Testing Procedures With Special Reference To Ordered Analysis Of Variance 557 57 222 Evaluation Of Experiments With Adaptive Interim Analyses 277 57 223 Adaptive Sample Size Calculations In Group Sequential Trials 241 10 223 Flexible Smoothing With B-Splines And Penaltics 1074 57 224 Adptive Sample Size Calculations In Group Sequential Trials 241 10 225 Rendom-Effects Models For Longitudinal Data 1540 1 226 Covariance Regularization By Thresholding 399 2 227 Monte-Carlo Sampling Methods Using Markov Chains And Their Applications 1431 225 Reversible Jump Markov Chain Monte Carlo Computation And Bayesian Model 1193 226 Profile Likelihood Inferences On Semiparametric Varying-Coefficient Partially 360 2 226 Profile Likelihood Inferences On Semiparametric Varying-Coefficient Partially 360 2 1 226	/20	The Bayesian Lasso	568	1
Observed 480 3 Models 3 Wodels 557 557 Closed Testing Procedures With Special Reference To Ordered Analysis Of 557 Variance 22 Evaluation Of Experiments With Adaptive Interim Analyses 277 22 Evaluation Of Experiments With Adaptive Interim Analyses 277 57 22 Evaluation Of Experiments With Adaptive Interim Analyses 277 57 22 Adaptive Sample Size Calculations In Group Sequential Trials 241 11 23 Flexible Smoothing With B-Splines And Penalties 1074 57 24 Approximate Inference In Generalized Linear Mixed Models 1345 4 24 Random-Effects Models For Longitudinal Data 1540 1 24 On The Distribution Of The Largest Eigenvalue In Principal Components 486 Analysis 399 2 1 24 Covariance Regularization By Thresholding 399 2 25 Monte-Carlo Sampling Methods Using Markov Chains And Their Applications 1431 1431 25 Sampling-Based Approaches To Calculating Marginal Densities 1695 1695	$^{\prime}21$		1905	1
Models 22 Closed Testing Procedures With Special Reference To Ordered Analysis Of Variance 557 222 Closed Testing Procedures With Adaptive Interim Analyses 277 224 Adaptive Sample Size Calculations In Group Sequential Trials 241 225 Adaptive Sample Size Calculations In Group Sequential Trials 241 226 Plexible Smoothing With B-Splines And Penalties 1074 23 Flexible Smoothing With B-Splines And Penalties 1074 24 Approximate Inference In Generalized Linear Mixed Models 1345 25 Random-Effects Models For Longitudinal Data 1540 264 Covariance Regularization By Thresholding 399 2 272 Regularized Estimation Of Large Covariance Matrices 392 1 273 Reversible Jump Markov Chain Monte Carlo Computation And Bayesian Model 1193 1 274 Reversible Jump Markov Chain Monte Carlo Computation And Bayesian Model 1193 1 274 Profile Likelihood Inferences On Semiparametric Varying-Coefficient Partially Linear Models 522 1 275 Penalized Spline Estimation For Partially Linear Single-Index Models 329 1 276 <t< td=""><td>/21</td><td></td><td>1034</td><td>2</td></t<>	/21		1034	2
VarianceVariance22Evaluation Of Experiments With Adaptive Interim Analyses27722Adaptive Sample Size Calculations In Group Sequential Trials24123Flexible Smoothing With B-Splines And Penalties107424Approximate Inference In Generalized Linear Mixed Models134524Random-Effects Models For Longitudinal Data154024Random-Effects Models For Longitudinal Data154024Covariance Regularization By Thresholding39922Regularized Estimation Of Large Covariance Matrices39224Regularized Estimation Of Large Covariance Matrices39225Monte-Carlo Sampling Methods Using Markov Chains And Their Applications143126Sampling-Based Approaches To Calculating Marginal Densities169527Reversible Jump Markov Chain Monte Carlo Computation And Bayesian Model119326Generalized Partially Linear Single-Index Models52227Profile Likelihood Inferences On Semiparametric Varying-Coefficient Partially36028Penalized Spline Estimation For Partially Linear Single-Index Models32929Pomystifying Double Robustness: A Comparison Of Alternative Strategies For Estimating A Population Mean From Incomplete Data28029A Robust Method For Estimating Optimal Treatment Regimes21020Performance Guarantees For Individualized Treatment Rules219	/21		480	3
222Adaptive Sample Size Calculations In Group Sequential Trials2411233Flexible Smoothing With B-Splines And Penalties1074243Approximate Inference In Generalized Linear Mixed Models1345244Random-Effects Models For Longitudinal Data1540245Random-Effects Models For Longitudinal Data1540246On The Distribution Of The Largest Eigenvalue In Principal Components486247Analysis399248Covariance Regularization By Thresholding399249Regularized Estimation Of Large Covariance Matrices392250Monte-Carlo Sampling Methods Using Markov Chains And Their Applications1431251Reversible Jump Markov Chain Monte Carlo Computation And Bayesian Model1193262Generalized Partially Linear Single-Index Models52211273Profile Likelihood Inferences On Semiparametric Varying-Coefficient Partially36022274Penalized Spline Estimation For Partially Linear Single-Index Models3291275A Generalization Of Regression-Coefficients When Some Regressors Are Not Always10342276Observed1601042277A Generalization Of Sampling Without Replacement From A Finite Universe11602278Estimating A Population Mean From Incomplete Data28022278A Robust Method For Estimating Optimal Treatment Regimes2101278Performance Guarantees For Individualized Treatment Rules219219	/22	· ·	557	
923Flexible Smoothing With B-Splines And Penalties1074923Flexible Smoothing With B-Splines And Penalties1074924Approximate Inference In Generalized Linear Mixed Models1345924Random-Effects Models For Longitudinal Data1540924On The Distribution Of The Largest Eigenvalue In Principal Components486924Analysis399924Regularized Estimation Of Large Covariance Matrices392925Monte-Carlo Sampling Methods Using Markov Chains And Their Applications1431925Sampling-Based Approaches To Calculating Marginal Densities1695926Reversible Jump Markov Chain Monte Carlo Computation And Bayesian Model1193926Profile Likelihood Inferences On Semiparametric Varying-Coefficient Partially360927Penalized Spline Estimation For Partially Linear Single-Index Models329928Pemalized Spline Estimation of Sampling Without Replacement From A Finite Universe1160927A Generalization Of Sampling Without Replacement From A Finite Universe1160928Estimating A Population Mean From Incomplete Data2802928A Robust Method For Estimating Optimal Treatment Regimes2101928Performance Guarantees For Individualized Treatment Rules2192	y22	Evaluation Of Experiments With Adaptive Interim Analyses	277	
Approximate Inference In Generalized Linear Mixed Models13454Random-Effects Models For Longitudinal Data15401On The Distribution Of The Largest Eigenvalue In Principal Components486Analysis3992Covariance Regularization By Thresholding399Regularized Estimation Of Large Covariance Matrices392Monte-Carlo Sampling Methods Using Markov Chains And Their Applications1431Sampling-Based Approaches To Calculating Marginal Densities1695Reversible Jump Markov Chain Monte Carlo Computation And Bayesian Model1193Determination22Generalized Partially Linear Single-Index Models522Profile Likelihood Inferences On Semiparametric Varying-Coefficient Partially300Linear Models329Profile Likelihood Inferences On Semiparametric Varying-Coefficient Partially304Cobserved329A Generalized Spline Estimation For Partially Linear Single-Index Models329Partialty Observed1160A Generalization Of Regression-Coefficients When Some Regressors Are Not Always1034Partialty A Population Mean From Incomplete Data280Partialty Individualized Treatment Rules Using Outcome Weighted Learning280Partialty Method For Estimating Optimal Treatment Regimes210Partorial A Robust Method For Estimating Optimal Treatment Rules219Partorial A Robust Method For Estimating Optimal Treatment Rules219	/22	Adaptive Sample Size Calculations In Group Sequential Trials	241	1
723Random-Effects Models For Longitudinal Data15401724On The Distribution Of The Largest Eigenvalue In Principal Components Analysis486724Covariance Regularization By Thresholding3992724Regularized Estimation Of Large Covariance Matrices3921725Monte-Carlo Sampling Methods Using Markov Chains And Their Applications1431725Sampling-Based Approaches To Calculating Marginal Densities1695726Reversible Jump Markov Chain Monte Carlo Computation And Bayesian Model1193727Reversible Jump Markov Chain Monte Carlo Computation And Bayesian Model360728Profile Likelihood Inferences On Semiparametric Varying-Coefficient Partially360729Penalized Spline Estimation For Partially Linear Single-Index Models329720Estimation Of Regression-Coefficients When Some Regressors Are Not Always Observed1034727A Generalization Of Sampling Without Replacement From A Finite Universe Estimating A Population Mean From Incomplete Data1160728Estimating Individualized Treatment Rules Using Outcome Weighted Learning Performance Guarantees For Individualized Treatment Rules2101728Performance Guarantees For Individualized Treatment Rules2101729Performance Guarantees For Individualized Treatment Rules2101	23	Flexible Smoothing With B-Splines And Penalties	1074	
724 On The Distribution Of The Largest Eigenvalue In Principal Components 486 Analysis 399 2 724 Covariance Regularization By Thresholding 399 2 724 Regularized Estimation Of Large Covariance Matrices 392 1 725 Monte-Carlo Sampling Methods Using Markov Chains And Their Applications 1431 725 Sampling-Based Approaches To Calculating Marginal Densities 1695 725 Reversible Jump Markov Chain Monte Carlo Computation And Bayesian Model 1193 726 Generalized Partially Linear Single-Index Models 522 1 726 Profile Likelihood Inferences On Semiparametric Varying-Coefficient Partially 360 2 726 Penalized Spline Estimation For Partially Linear Single-Index Models 329 1 727 Estimation Of Regression-Coefficients When Some Regressors Are Not Always 1034 2 727 A Generalization Of Sampling Without Replacement From A Finite Universe 1160 7 728 Estimating A Population Mean From Incomplete Data 2 2 727 Reneralization Of Sampling Without Replacement From A Finite Universe 1160 7 728	23		1345	4
Analysis399724Covariance Regularization By Thresholding399724Regularized Estimation Of Large Covariance Matrices392725Monte-Carlo Sampling Methods Using Markov Chains And Their Applications1431725Sampling-Based Approaches To Calculating Marginal Densities1695725Reversible Jump Markov Chain Monte Carlo Computation And Bayesian Model1193726Generalized Partially Linear Single-Index Models522727Profile Likelihood Inferences On Semiparametric Varying-Coefficient Partially360726Penalized Spline Estimation For Partially Linear Single-Index Models329727Estimation Of Regression-Coefficients When Some Regressors Are Not Always1034728Cobserved416729Comparising A Comparison Of Alternative Strategies For Estimating A Population Mean From Incomplete Data280728Estimating Individualized Treatment Rules Using Outcome Weighted Learning 210280729Performance Guarantees For Individualized Treatment Rules219	/23	Random-Effects Models For Longitudinal Data	1540	1
724Covariance Regularization By Thresholding39922724Regularized Estimation Of Large Covariance Matrices3921725Monte-Carlo Sampling Methods Using Markov Chains And Their Applications1431725Sampling-Based Approaches To Calculating Marginal Densities1695725Reversible Jump Markov Chain Monte Carlo Computation And Bayesian Model1193726Generalized Partially Linear Single-Index Models522727Profile Likelihood Inferences On Semiparametric Varying-Coefficient Partially360726Penalized Spline Estimation For Partially Linear Single-Index Models329727Estimation Of Regression-Coefficients When Some Regressors Are Not Always1034728Demystifying Double Robustness: A Comparison Of Alternative Strategies For Estimating A Population Mean From Incomplete Data280728A Robust Method For Estimating Optimal Treatment Regimes210728Performance Guarantees For Individualized Treatment Rules219	/24		486	
725Monte-Carlo Sampling Methods Using Markov Chains And Their Applications1431725Sampling-Based Approaches To Calculating Marginal Densities1695725Reversible Jump Markov Chain Monte Carlo Computation And Bayesian Model1193726Generalized Partially Linear Single-Index Models522727Profile Likelihood Inferences On Semiparametric Varying-Coefficient Partially360726Penalized Spline Estimation For Partially Linear Single-Index Models329727Estimation Of Regression-Coefficients When Some Regressors Are Not Always1034728Comparison Of Sampling Without Replacement From A Finite Universe1160729Penalization Of Sampling Without Replacement From A Finite Universe1160729Penystifying Double Robustness: A Comparison Of Alternative Strategies For416729Estimating Individualized Treatment Rules Using Outcome Weighted Learning280729Performance Guarantees For Individualized Treatment Rules219	$\sqrt{24}$	Covariance Regularization By Thresholding	399	2
Y25 Sampling-Based Approaches To Calculating Marginal Densities 1695 Y25 Reversible Jump Markov Chain Monte Carlo Computation And Bayesian Model 1193 1 Determination 1193 1 Y26 Generalized Partially Linear Single-Index Models 522 1: Y26 Profile Likelihood Inferences On Semiparametric Varying-Coefficient Partially 360 2 Linear Models 1193 1 1 Y26 Penalized Spline Estimation For Partially Linear Single-Index Models 329 1 Y27 Estimation Of Regression-Coefficients When Some Regressors Are Not Always 1034 2 Y27 A Generalization Of Sampling Without Replacement From A Finite Universe 1160 1160 Y27 A Generalization Of Sampling Without Replacement From A Finite Universe 1160 1160 Y27 A Generalization Mean From Incomplete Data 216 217 Y28 Estimating Individualized Treatment Rules Using Outcome Weighted Learning 280 210 Y28 A Robust Method For Estimating Optimal Treatment Regimes 210 117 Y28 Performance Guarantees For Individualized Treatment Rules 219 219 <td>$\sqrt{24}$</td> <td>Regularized Estimation Of Large Covariance Matrices</td> <td>392</td> <td>1</td>	$\sqrt{24}$	Regularized Estimation Of Large Covariance Matrices	392	1
725Reversible Jump Markov Chain Monte Carlo Computation And Bayesian Model11931726Generalized Partially Linear Single-Index Models5221726Profile Likelihood Inferences On Semiparametric Varying-Coefficient Partially3602726Pendiles3291727Estimation Of Regression-Coefficients When Some Regressors Are Not Always10342727Observed011601160727A Generalization Of Sampling Without Replacement From A Finite Universe11601160727Demystifying Double Robustness: A Comparison Of Alternative Strategies For4162728Estimating Individualized Treatment Rules Using Outcome Weighted Learning28022728A Robust Method For Estimating Optimal Treatment Regimes21014729Performance Guarantees For Individualized Treatment Rules219219	/25	Monte-Carlo Sampling Methods Using Markov Chains And Their Applications	1431	
Determination726Generalized Partially Linear Single-Index Models5221726Profile Likelihood Inferences On Semiparametric Varying-Coefficient Partially3602111Linear Models3291727Penalized Spline Estimation For Partially Linear Single-Index Models3291727Estimation Of Regression-Coefficients When Some Regressors Are Not Always10342727A Generalization Of Sampling Without Replacement From A Finite Universe1160727Demystifying Double Robustness: A Comparison Of Alternative Strategies For4162728Estimating Individualized Treatment Rules Using Outcome Weighted Learning2802728Performance Guarantees For Individualized Treatment Regimes2101728Performance Guarantees For Individualized Treatment Rules2192	25	Sampling-Based Approaches To Calculating Marginal Densities	1695	
726Profile Likelihood Inferences On Semiparametric Varying-Coefficient Partially Linear Models3602726Penalized Spline Estimation For Partially Linear Single-Index Models3291727Estimation Of Regression-Coefficients When Some Regressors Are Not Always Observed10342727A Generalization Of Sampling Without Replacement From A Finite Universe Estimating A Population Mean From Incomplete Data1160728Estimating Individualized Treatment Rules Using Outcome Weighted Learning Performance Guarantees For Individualized Treatment Rules210728Performance Guarantees For Individualized Treatment Rules219	/25		1193	1
726Profile Likelihood Inferences On Semiparametric Varying-Coefficient Partially Linear Models3602726Penalized Spline Estimation For Partially Linear Single-Index Models3291727Estimation Of Regression-Coefficients When Some Regressors Are Not Always Observed10342727A Generalization Of Sampling Without Replacement From A Finite Universe Estimating Double Robustness: A Comparison Of Alternative Strategies For Estimating A Population Mean From Incomplete Data4162728Estimating Individualized Treatment Rules Using Outcome Weighted Learning Performance Guarantees For Individualized Treatment Rules2101728Performance Guarantees For Individualized Treatment Rules2192	/26	Generalized Partially Linear Single-Index Models	522	1
Linear Models329726Penalized Spline Estimation For Partially Linear Single-Index Models329727Estimation Of Regression-Coefficients When Some Regressors Are Not Always Observed1034727A Generalization Of Sampling Without Replacement From A Finite Universe1160727A Generalization Of Sampling Without Replacement From A Finite Universe1160727Demystifying Double Robustness: A Comparison Of Alternative Strategies For Estimating A Population Mean From Incomplete Data416728Estimating Individualized Treatment Rules Using Outcome Weighted Learning Performance Guarantees For Individualized Treatment Regimes210728Performance Guarantees For Individualized Treatment Rules219				
7/27 Estimation Of Regression-Coefficients When Some Regressors Are Not Always 1034 2 7/27 Estimation Of Sampling Without Replacement From A Finite Universe 1160 7/27 A Generalization Of Sampling Without Replacement From A Finite Universe 1160 7/27 Demystifying Double Robustness: A Comparison Of Alternative Strategies For 416 7/28 Estimating Individualized Treatment Rules Using Outcome Weighted Learning 280 2 7/28 A Robust Method For Estimating Optimal Treatment Regimes 210 1 7/28 Performance Guarantees For Individualized Treatment Rules 219 2		· · · · · ·		
Observed1160727A Generalization Of Sampling Without Replacement From A Finite Universe1160727Demystifying Double Robustness: A Comparison Of Alternative Strategies For416728Estimating A Population Mean From Incomplete Data280728Estimating Individualized Treatment Rules Using Outcome Weighted Learning280728A Robust Method For Estimating Optimal Treatment Regimes210728Performance Guarantees For Individualized Treatment Rules219	26	Penalized Spline Estimation For Partially Linear Single-Index Models	329	1
727Demystifying Double Robustness: A Comparison Of Alternative Strategies For Estimating A Population Mean From Incomplete Data4162728Estimating Individualized Treatment Rules Using Outcome Weighted Learning A Robust Method For Estimating Optimal Treatment Regimes28024728Performance Guarantees For Individualized Treatment Rules21014729Performance Guarantees For Individualized Treatment Rules21924	/27	5 °	1034	2
Estimating A Population Mean From Incomplete Data728Estimating Individualized Treatment Rules Using Outcome Weighted Learning28024728A Robust Method For Estimating Optimal Treatment Regimes21014728Performance Guarantees For Individualized Treatment Rules21924	27		1160	
y28A Robust Method For Estimating Optimal Treatment Regimes2101y28Performance Guarantees For Individualized Treatment Rules2192	y27		416	2
y28A Robust Method For Estimating Optimal Treatment Regimes2101y28Performance Guarantees For Individualized Treatment Rules2192	y28	Estimating Individualized Treatment Rules Using Outcome Weighted Learning	280	2
	/28	A Robust Method For Estimating Optimal Treatment Regimes	210	1
29Ridge Regression - Biased Estimation For Nonorthogonal Problems1402	$^{\prime}28$	Performance Guarantees For Individualized Treatment Rules	219	2
	$^{\prime}29$	Ridge Regression - Biased Estimation For Nonorthogonal Problems	1402	,

Table 33: Y (incoming citation) factor hubs - k = 30, ℓ_z = 25000, ℓ_y = 25000 (continued)

Table 33: Y (incoming citation) factor hubs - k = 30, ℓ_z = 25000, ℓ_y = 25000 (continued)

ID	Title	Cited by	Cites
y29	Regularization And Variable Selection Via The Elastic Net	1584	11
y29	Performance Of Some New Ridge Regression Estimators	233	11
y30	Estimation In A Cox Proportional Hazards Cure Model	279	10
y30	Survival Curve For Cancer Patients Following Treatment	319	3
y30	A Mixture Model Combining Logistic-Regression With Proportional Hazards Regression	258	5

Table 34: Y (incoming citation) factor hubs - k = 30, ℓ_z = 50000, ℓ_y = 50000

ID	Title	Cited by	Cites
y01	Variable Selection Via Nonconcave Penalized Likelihood And Its Oracle Properties	2804	14
y01	The Adaptive Lasso And Its Oracle Properties	2052	14
y01	Nearly Unbiased Variable Selection Under Minimax Concave Penalty	987	36
y02	Sure Independence Screening For Ultrahigh Dimensional Feature Space	905	33
y02	Feature Screening Via Distance Correlation Learning	327	22
y02	Sure Independence Screening In Generalized Linear Models With Np-Dimensionality	305	24
y03	Bayesian Measures Of Model Complexity And Fit	2107	38
y03	Prior Distributions For Variance Parameters In Hierarchical Models(Comment On An Article By Browne And Draper)	906	28
y03	Bayesian Image-Restoration, With 2 Applications In Spatial Statistics	797	3
y04	On Asymptotically Optimal Confidence Regions And Tests For High-Dimensional Models	360	36
y04	Confidence Intervals For Low Dimensional Parameters In High Dimensional Linear Models	350	33
y04	Simultaneous Analysis Of Lasso And Dantzig Selector	617	16
y05	Regression Models And Life-Tables	4087	21
y05	Cox Regression-Model For Counting-Processes - A Large Sample Study	1218	13
y05	Nonparametric-Estimation From Incomplete Observations	1853	11
y06	Estimating Dimension Of A Model	3727	3
y06	Model-Based Clustering, Discriminant Analysis, And Density Estimation	594	43
y06	Some Comments On Cp	770	18
y07	The Central Role Of The Propensity Score In Observational Studies For Causal Effects	1497	11
y07	Stratification And Weighting Via The Propensity Score In Estimation Of Causal Treatment Effects: A Comparative Study	334	8
y07	Demystifying Double Robustness: A Comparison Of Alternative Strategies For Estimating A Population Mean From Incomplete Data	416	28
y08	Controlling The False Discovery Rate - A Practical And Powerful Approach To Multiple Testing	2025	g
y08	The Control Of The False Discovery Rate In Multiple Testing Under Dependency	644	21
y08	A Direct Approach To False Discovery Rates	555	5
y09	Sparse Inverse Covariance Estimation With The Graphical Lasso	754	2
y09	High-Dimensional Graphs And Variable Selection With The Lasso	885	12
y09	Model Selection And Estimation In The Gaussian Graphical Model	477	8
y10	Bayesian Analysis Of Some Nonparametric Problems	1373	4
y10	A Constructive Definition Of Dirichlet Priors	711	6
y10	Bayesian Density-Estimation And Inference Using Mixtures	724	12
y11	Sliced Inverse Regression For Dimension Reduction	930	29
y11	Sliced Inverse Regression For Dimension Reduction - Comment	488	4

ID	Title	Cited by	Cites
y11	An Adaptive Estimation Of Dimension Reduction Space	472	25
y12	Regularization Paths For Generalized Linear Models Via Coordinate Descent	1124	15
y12	Regularization And Variable Selection Via The Elastic Net	1584	1
y12	Least Angle Regression	1259	10
/13	Regression Shrinkage And Selection Via The Lasso	4759	;
$^{\prime}13$	Regularization And Variable Selection Via The Elastic Net	1584	1
/13	Least Angle Regression	1259	1
/14	An Explicit Link Between Gaussian Fields And Gaussian Markov Random Fields: The Stochastic Partial Differential Equation Approach	512	5
/14	Approximate Bayesian Inference For Latent Gaussian Models By Using Integrated Nested Laplace Approximations	812	10
/14	Stationary Process Approximation For The Analysis Of Large Spatial Datasets	380	1
v15	Empirical Likelihood Ratio Confidence-Intervals For A Single Functional	1115	
$^{-15}$	Empirical Likelihood Ratio Confidence-Regions	913	1
v15	Empirical Likelihood And General Estimating Equations	877	1
16	Longitudinal Data-Analysis Using Generalized Linear-Models	2624	1
16	Improving Generalised Estimating Equations Using Quadratic Inference Functions	235	1
16	Longitudinal Data-Analysis For Discrete And Continuous Outcomes	516	1
v17	Functional Data Analysis For Sparse Longitudinal Data	640	2
17	Functional Linear Regression Analysis For Longitudinal Data	342	1
$\cdot 17$	Methodology And Convergence Rates For Functional Linear Regression	295	1
18	A Class Of Distributions Which Includes The Normal Ones	886	
18	The Multivariate Skew-Normal Distribution	632	
18	Statistical Applications Of The Multivariate Skew Normal Distribution	490	
19	Regression Quantiles	1603	2
19	Bayesian Quantile Regression	286	
19	Composite Quantile Regression And The Oracle Model Selection Theory	291	
20	Bayes Factors	1553	5
20	Variable Selection Via Gibbs Sampling	781	
20	The Bayesian Lasso	568	1
21	Inference And Missing Data	1905	
21	Estimation Of Regression-Coefficients When Some Regressors Are Not Always Observed	1034	2
21	Adjusting For Nonignorable Drop-Out Using Semiparametric Nonresponse Models	480	3
22	Closed Testing Procedures With Special Reference To Ordered Analysis Of Variance	557	
$\sqrt{22}$	Evaluation Of Experiments With Adaptive Interim Analyses	277	
22	Adaptive Sample Size Calculations In Group Sequential Trials	241	1
23	Flexible Smoothing With B-Splines And Penalties	1074	
23	Approximate Inference In Generalized Linear Mixed Models	1345	4
23	Random-Effects Models For Longitudinal Data	1540	1
24	On The Distribution Of The Largest Eigenvalue In Principal Components Analysis	486	
24	Covariance Regularization By Thresholding	399	2
$\cdot 24$	Regularized Estimation Of Large Covariance Matrices	392	1
25	Monte-Carlo Sampling Methods Using Markov Chains And Their Applications	1431	
25	Sampling-Based Approaches To Calculating Marginal Densities	1695	
25	Reversible Jump Markov Chain Monte Carlo Computation And Bayesian Model Determination	1193	1
26	Generalized Partially Linear Single-Index Models	522	1
		522	1

Table 34: Y (incoming citation) factor hubs - k = 30, ℓ_z = 50000, ℓ_y = 50000 (continued)

Table 34: Y (incoming citation) factor hubs - k = 30, ℓ_z = 50000, ℓ_y = 50000 (continued)

ID	Title	Cited by	Cites
y26	Profile Likelihood Inferences On Semiparametric Varying-Coefficient Partially Linear Models	360	24
y26	Penalized Spline Estimation For Partially Linear Single-Index Models	329	17
y27	Estimation Of Regression-Coefficients When Some Regressors Are Not Always Observed	1034	21
y27	A Generalization Of Sampling Without Replacement From A Finite Universe	1160	5
y27	Demystifying Double Robustness: A Comparison Of Alternative Strategies For Estimating A Population Mean From Incomplete Data	416	28
y28	Estimating Individualized Treatment Rules Using Outcome Weighted Learning	280	20
y28	A Robust Method For Estimating Optimal Treatment Regimes	210	16
y28	Performance Guarantees For Individualized Treatment Rules	219	22
y29	Ridge Regression - Biased Estimation For Nonorthogonal Problems	1402	7
y29	Regularization And Variable Selection Via The Elastic Net	1584	11
y29	Performance Of Some New Ridge Regression Estimators	233	11
y30	Estimation In A Cox Proportional Hazards Cure Model	279	10
y30	Survival Curve For Cancer Patients Following Treatment	319	3
y30	A Mixture Model Combining Logistic-Regression With Proportional Hazards Regression	258	5

Table 35: Y (incoming citation) factor hubs - k = 30, ℓ_z = 70000, ℓ_y = 70000

ID	Title	Cited by	Cites
y01	Variable Selection Via Nonconcave Penalized Likelihood And Its Oracle Properties	2804	14
y01	The Adaptive Lasso And Its Oracle Properties	2052	14
y01	Nearly Unbiased Variable Selection Under Minimax Concave Penalty	987	36
y02	Sure Independence Screening For Ultrahigh Dimensional Feature Space	905	33
y02	Feature Screening Via Distance Correlation Learning	327	22
y02	Sure Independence Screening In Generalized Linear Models With Np-Dimensionality	305	24
y03	Bayesian Measures Of Model Complexity And Fit	2107	38
y03	Prior Distributions For Variance Parameters In Hierarchical Models(Comment On An Article By Browne And Draper)	906	28
y03	Bayesian Image-Restoration, With 2 Applications In Spatial Statistics	797	3
y04	On Asymptotically Optimal Confidence Regions And Tests For High-Dimensional Models	360	36
y04	Confidence Intervals For Low Dimensional Parameters In High Dimensional Linear Models	350	33
y04	Simultaneous Analysis Of Lasso And Dantzig Selector	617	16
y05	Regression Models And Life-Tables	4087	21
y05	Cox Regression-Model For Counting-Processes - A Large Sample Study	1218	13
y05	Nonparametric-Estimation From Incomplete Observations	1853	11
y06	Estimating Dimension Of A Model	3727	3
y06	Model-Based Clustering, Discriminant Analysis, And Density Estimation	594	43
y06	Some Comments On Cp	770	18
y07	The Central Role Of The Propensity Score In Observational Studies For Causal Effects	1497	11
y07	Stratification And Weighting Via The Propensity Score In Estimation Of Causal Treatment Effects: A Comparative Study	334	8
y07	Demystifying Double Robustness: A Comparison Of Alternative Strategies For Estimating A Population Mean From Incomplete Data	416	28

Table 35: Y (incoming citation) factor hubs - k = 30, ℓ_z = 70000, ℓ_y = 70000 (continued)

ID	Title	Cited by	Cites
y08	Controlling The False Discovery Rate - A Practical And Powerful Approach To Multiple Testing	2025	9
y08 y08	The Control Of The False Discovery Rate In Multiple Testing Under Dependency A Direct Approach To False Discovery Rates	$644 \\ 555$	$21 \\ 5$
y09	Sparse Inverse Covariance Estimation With The Graphical Lasso	754	2
y09	High-Dimensional Graphs And Variable Selection With The Lasso	885	12
y09	Model Selection And Estimation In The Gaussian Graphical Model	477	8
y10	Bayesian Analysis Of Some Nonparametric Problems	1373	4
y10 y10	A Constructive Definition Of Dirichlet Priors Bayesian Density-Estimation And Inference Using Mixtures	$711 \\ 724$	6 12
y11 y11	Sliced Inverse Regression For Dimension Reduction Sliced Inverse Regression For Dimension Reduction - Comment	$930 \\ 488$	$\frac{29}{4}$
y11	An Adaptive Estimation Of Dimension Reduction Space	472	25
y12	Regularization Paths For Generalized Linear Models Via Coordinate Descent	1124	15
y12	Regularization And Variable Selection Via The Elastic Net	1584	11
y12	Least Angle Regression	1259	10
y13	Regression Shrinkage And Selection Via The Lasso	4759	8
y13	Regularization And Variable Selection Via The Elastic Net	1584	11
y13	Least Angle Regression	1259	10
y14	An Explicit Link Between Gaussian Fields And Gaussian Markov Random Fields: The Stochastic Partial Differential Equation Approach	512	55
y14	Approximate Bayesian Inference For Latent Gaussian Models By Using Integrated Nested Laplace Approximations	812	109
y14	Stationary Process Approximation For The Analysis Of Large Spatial Datasets	380	18
y15	Empirical Likelihood Ratio Confidence-Intervals For A Single Functional	1115	6
y15 y15	Empirical Likelihood Ratio Confidence-Regions Empirical Likelihood And General Estimating Equations	913 877	$\frac{14}{17}$
y16	Longitudinal Data-Analysis Using Generalized Linear-Models	2624	11
y16	Improving Generalised Estimating Equations Using Quadratic Inference Functions	235	13
y16	Longitudinal Data-Analysis For Discrete And Continuous Outcomes	516	16
y17	Functional Data Analysis For Sparse Longitudinal Data	640	24
y17 y17	Functional Linear Regression Analysis For Longitudinal Data Methodology And Convergence Rates For Functional Linear Regression	$342 \\ 295$	$\begin{array}{c} 19\\ 12 \end{array}$
y18	A Class Of Distributions Which Includes The Normal Ones	886	5
y18	The Multivariate Skew-Normal Distribution	632	8
y18	Statistical Applications Of The Multivariate Skew Normal Distribution	490	6
y19	Regression Quantiles	1603	21
y19 y19	Bayesian Quantile Regression Composite Quantile Regression And The Oracle Model Selection Theory	$286 \\ 291$	$7 \\ 6$
y20 y20	Bayes Factors Variable Selection Via Gibbs Sampling	$1553 \\ 781$	$\frac{56}{8}$
y20 y20	The Bayesian Lasso	568	11
y21	Inference And Missing Data	1905	9
y21	Estimation Of Regression-Coefficients When Some Regressors Are Not Always Observed	1034	21
y21	Adjusting For Nonignorable Drop-Out Using Semiparametric Nonresponse Models	480	35
y22	Closed Testing Procedures With Special Reference To Ordered Analysis Of Variance	557	6
22	Evaluation Of Experiments With Adaptive Interim Analyses	277	7
y22	Adaptive Sample Size Calculations In Group Sequential Trials		16

ID	Title	Cited by	Cites
y23	Flexible Smoothing With B-Splines And Penalties	1074	7
y23	Approximate Inference In Generalized Linear Mixed Models	1345	41
y23	Random-Effects Models For Longitudinal Data	1540	1
y24	On The Distribution Of The Largest Eigenvalue In Principal Components Analysis	486	,
y24	Covariance Regularization By Thresholding	399	2
y24	Regularized Estimation Of Large Covariance Matrices	392	1
y25	Monte-Carlo Sampling Methods Using Markov Chains And Their Applications	1431	
y25	Sampling-Based Approaches To Calculating Marginal Densities	1695	1
y25	Reversible Jump Markov Chain Monte Carlo Computation And Bayesian Model Determination	1193	1
y26	Generalized Partially Linear Single-Index Models	522	1
y26	Profile Likelihood Inferences On Semiparametric Varying-Coefficient Partially Linear Models	360	2
y26	Penalized Spline Estimation For Partially Linear Single-Index Models	329	1
y27	Estimation Of Regression-Coefficients When Some Regressors Are Not Always Observed	1034	2
y27	A Generalization Of Sampling Without Replacement From A Finite Universe	1160	
y27	Demystifying Double Robustness: A Comparison Of Alternative Strategies For Estimating A Population Mean From Incomplete Data	416	2
y28	Estimating Individualized Treatment Rules Using Outcome Weighted Learning	280	2
y28	A Robust Method For Estimating Optimal Treatment Regimes	210	1
y28	Performance Guarantees For Individualized Treatment Rules	219	2
y29	Ridge Regression - Biased Estimation For Nonorthogonal Problems	1402	
y29	Regularization And Variable Selection Via The Elastic Net	1584	1
y29	Performance Of Some New Ridge Regression Estimators	233	1
y30	Estimation In A Cox Proportional Hazards Cure Model	279	1
y30	Survival Curve For Cancer Patients Following Treatment	319	
y30	A Mixture Model Combining Logistic-Regression With Proportional Hazards Regression	258	

Table 35: Y (incoming citation) factor hubs - k = 30, ℓ_z = 70000, ℓ_y = 70000 (continued)

F.5 Z hubs as clipping parameters vary

Table 36: Z (outgoing citation) factor hubs - k = 30, ℓ_z = 1, ℓ_y = 1

ID	Title	Cited by	Cites
z01	Scad-Penalized Regression In Additive Partially Linear Proportional Hazards	3	37
	Models With An Ultra-High-Dimensional Linear Part		
z01	Scad-Penalized Least Absolute Deviation Regression In High-Dimensional Models	5	29
z01	Regularization Parameter Selections Via Generalized Information Criterion	102	27
z02	Bayesian Statistics In Medicine: A 25 Year Review	23	511
z02	Construction Of Optimal Multi-Level Supersaturated Designs	47	32
z02	Methodological Issues With Adaptation Of Clinical Trial Design	12	41
z03	Are Nonprofit Antipoverty Organizations Located Where They Are Needed? A	1	21
	Spatial Analysis Of The Greater Hartford Region		
z03	Space-Time Interactions In Bayesian Disease Mapping With Recent Tools:	0	25
	Making Things Easier For Practitioners		
z03	Bayesian Shared Spatial-Component Models To Combine And Borrow Strength	2	25
	Across Sparse Disease Surveillance Sources		

ID	Title	Cited by	Cites
z04	Maximum Likelihood Estimation In Semiparametric Regression Models With Censored Data	204	53
z04	Estimation For High-Dimensional Linear Mixed-Effects Models Using L ₁ -Penalization	47	24
z04	Shared Frailty Models For Recurrent Events And A Terminal Event		22
z05	An Overview Of Semiparametric Models In Survival Analysis Fifty Years Of The Cox Model	5	77 42
z05 z05	Marginal Screening For High-Dimensional Predictors Of Survival Outcomes	$\frac{1}{2}$	$\begin{array}{c} 43 \\ 56 \end{array}$
z06	Asymmetric Clusters And Outliers: Mixtures Of Multivariate Contaminated Shifted Asymmetric Laplace Distributions	11	66
z06	The Multivariate Leptokurtic-Normal Distribution And Its Application In Model-Based Clustering	25	56
z06	A Mixture Of Generalized Hyperbolic Distributions	60	39
z07	Matching Methods For Causal Inference: A Review And A Look Forward	272	66
z07 z07	Covariate Balancing Propensity Score Balancing Vs Modeling Approaches To Weighting In Practice	$148 \\ 13$	$\frac{34}{38}$
z08	A Review Of Modern Multiple Hypothesis Testing, With Particular Attention To	40	50 70
	The False Discovery Proportion		
z08 z08	Multiple Hypothesis Testing In Genomics Adaptive False Discovery Rate Control For Heterogeneous Data	$21 \\ 7$	$\begin{array}{c} 65\\ 37\end{array}$
z09 z09	Experiments In Stochastic Computation For High-Dimensional Graphical Models Covariance Matrix Selection And Estimation Via Penalised Normal Likelihood	$95 \\ 159$	$12 \\ 19$
z09	Evaluation Of Community-Intervent Ion Trials Via Generalized Linear Mixed Models	6	17
z10	Mixture Models With A Prior On The Number Of Components	70	67
z10	The Nested Dirichlet Process	69	36
z10	A Comparative Review Of Variable Selection Techniques For Covariate Dependent Dirichlet Process Mixture Models	9	43
z11	A Review On Dimension Reduction	59	74
z11	Sufficient Dimension Reduction Via Inverse Regression: A Minimum Discrepancy Approach	179	35
z11	Feature Filter For Estimating Central Mean Subspace And Its Sparse Solution	1	53
z12	Modeling Multiple Regimes In Financial Volatility With A Flexible Coefficient Garch(1,1) Model	9	30
z12	Automated Inference And Learning In Modeling Financial Volatility	34	24
z12	Pseudo-Maximum Likelihood Estimation Of $\operatorname{Arch}(\infty)$ Models	27	22
z13	A Tutorial On The Lasso Approach To Sparse Modeling	24	16 22
z13 z13	Regularized Partial Least Squares With An Application To Nmr Spectroscopy Sparse Partial Least Squares Regression For Simultaneous Dimension Reduction And Variable Selection		$\frac{22}{24}$
z14	Approximate Bayesian Inference For Latent Gaussian Models By Using Integrated Nested Laplace Approximations	812	109
z14	High-Dimensional Bayesian Geostatistics	23	51 17
z14	Space-Time Covariance Functions	164	17
z15	A Review Of Empirical Likelihood Methods For Time Series	18 81	76 63
z15 z15	A Review On Empirical Likelihood Methods For Regression Empirical Likelihood For A Varying Coefficient Model With Longitudinal Data	81 133	$63 \\ 34$
z16	Improving The Correlation Structure Selection Approach For Generalized	19	29
z16	Estimating Equations And Balanced Longitudinal Data Finite Sample Adjustments In Estimating Equations And Covariance Estimators For Intracluster Correlations	21	32

Table 36: Z (outgoing citation) factor hubs - k = 30, $\ell_z = 1$, $\ell_y = 1$ (continued)

ID	Title	Cited by	Cites
z16	Criterion For The Simultaneous Selection Of A Working Correlation Structure And Either Generalized Estimating Equations Or The Quadratic Inference Function Approach	10	34
z17	Methods For Scalar-On-Function Regression	58	124
z17	A Survey Of Functional Principal Component Analysis	24	88
z17	Functional Response Models	70	21
z18	An Overview On The Progeny Of The Skew-Normal Family-A Personal Perspective	4	104
z18 z18	A Unified View On Skewed Distributions Arising From Selections The Skew-Normal Distribution And Related Multivariate Families	$106 \\ 255$	$37 \\ 36$
z19	Posterior Inference In Bayesian Quantile Regression With Asymmetric Laplace Likelihood	33	49
z19	Multiple Quantile Modeling Via Reduced-Rank Regression	1	37
z19	Bayesian Model Selection In Ordinal Quantile Regression	6	49
z20	Bayesian Approaches To Variable Selection: A Comparative Study From	4	78
z20	Practical Perspectives Prior Distributions For Objective Bayesian Analysis	27	141
z20	Mixtures Of G Priors For Bayesian Variable Selection	279	22
z21	A Brief Review Of Approaches To Non-Ignorable Non-Response	4	68
z21	Missing-Data Methods For Generalized Linear Models: A Comparative Review	148	64
z21	Analysis Of Longitudinal Data With Drop-Out: Objectives, Assumptions And A Proposal	40	53
z22	Group Sequential And Adaptive Designs - A Review Of Basic Concepts And Points Of Discussion	12	70
z22	Twenty-Five Years Of Confirmatory Adaptive Designs: Opportunities And Pitfalls	53	11;
z22	Adaptive Seamless Designs: Selection And Prospective Testing Of Hypotheses		61
z23	Semiparametric Regression During 2003-2007	58	219
z23 z23	Twenty Years Of P-Splines Fast Stable Restricted Maximum Likelihood And Marginal Likelihood	$\begin{array}{c} 42\\224\end{array}$	103 35
220	Estimation Of Semiparametric Generalized Linear Models	224	00
z24	Random Matrix Theory In Statistics: A Review	53	148
z24	Estimating Structured High-Dimensional Covariance And Precision Matrices: Optimal Rates And Adaptive Estimation	63	96
z24	Recent Developments In High Dimensional Covariance Estimation And Its Related Issues, A Review	2	54
z25	Bayesian Computation: A Summary Of The Current State, And Samples Backwards And Forwards	20	101
z25	The Hastings Algorithm At Fifty	7	78
z25	A Short History Of Markov Chain Monte Carlo: Subjective Recollections From Incomplete Data	17	68
z26	Nonparametric Inference With Generalized Likelihood Ratio Tests	46	67
z26	Statistical Inference In Partially-Varying-Coefficient Single-Index Model	26	27
z26	Varying Coefficient Regression Models: A Review And New Developments	40	64
z27	Joint Modeling Of Longitudinal And Time-To-Event Data: An Overview	341	36
z27 z27	Missing Data Methods In Longitudinal Studies: A Review Joint Modeling Of Longitudinal And Survival Data Via A Common Frailty	$76 \\ 22$	$\frac{79}{21}$
z28	Causal Inference Using Potential Outcomes: Design, Modeling, Decisions	175	32
z28 z28	Instrumental Variables: An Econometrician's Perspective	175 25	34 88
z28	Causal Inference: A Missing Data Perspective	20 21	104
z29	Modified Liu-Type Estimator Based On (Rk) Class Estimator	17	18
z29	A Simulation Study On Some Restricted Ridge Regression Estimators	12	17

Table 36: Z (outgoing citation) factor hubs - k = 30, ℓ_z = 1, ℓ_y = 1 (continued)

ID	Title	Cited by	Cites
z29	Performance Of Kibria's Method For The Heteroscedastic Ridge Regression Model: Some Monte Carlo Evidence	20	24
z30	Piecewise Linear Approximations For Cure Rate Models And Associated Inferential Issues	20	44
z30	Proportional Hazards Under Conway-Maxwell-Poisson Cure Rate Model And Associated Inference	8	31
z30	A Support Vector Machine-Based Cure Rate Model For Interval Censored Data	0	50

Table 36: Z (outgoing citation) factor hubs - k = 30, ℓ_z = 1, ℓ_y = 1 (continued)

Table 37: Z (outgoing citation) factor hubs - k = 30, ℓ_z = 25000, ℓ_y = 25000

ID	Title	Cited by	Cites
z01	Scad-Penalized Regression In Additive Partially Linear Proportional Hazards Models With An Ultra-High-Dimensional Linear Part	3	37
z01 z01	Scad-Penalized Least Absolute Deviation Regression In High-Dimensional Models Regularization Parameter Selections Via Generalized Information Criterion	5 102	$\frac{29}{27}$
z02	Bayesian Statistics In Medicine: A 25 Year Review	23	 511
z02	Construction Of Optimal Multi-Level Supersaturated Designs	47	32
z02	Methodological Issues With Adaptation Of Clinical Trial Design	12	41
z03	Are Nonprofit Antipoverty Organizations Located Where They Are Needed? A Spatial Analysis Of The Greater Hartford Region	1	21
z03	Space-Time Interactions In Bayesian Disease Mapping With Recent Tools: Making Things Easier For Practitioners	0	25
z03	Bayesian Shared Spatial-Component Models To Combine And Borrow Strength Across Sparse Disease Surveillance Sources	2	25
z04	Maximum Likelihood Estimation In Semiparametric Regression Models With Censored Data	204	53
z04	Estimation For High-Dimensional Linear Mixed-Effects Models Using L ₁ -Penalization	47	24
z04	Shared Frailty Models For Recurrent Events And A Terminal Event	173	22
z05	An Overview Of Semiparametric Models In Survival Analysis	5	77
z05 z05	Fifty Years Of The Cox Model Marginal Screening For High-Dimensional Predictors Of Survival Outcomes	1 2	$43 \\ 56$
z06	Asymmetric Clusters And Outliers: Mixtures Of Multivariate Contaminated Shifted Asymmetric Laplace Distributions	11	66
z06	The Multivariate Leptokurtic-Normal Distribution And Its Application In Model-Based Clustering	25	56
z06	A Mixture Of Generalized Hyperbolic Distributions	60	39
z07	Matching Methods For Causal Inference: A Review And A Look Forward	272	66
z07 z07	Covariate Balancing Propensity Score Balancing Vs Modeling Approaches To Weighting In Practice	$\begin{array}{c} 148 \\ 13 \end{array}$	$\frac{34}{38}$
z08	A Review Of Modern Multiple Hypothesis Testing, With Particular Attention To The False Discovery Proportion	40	70
z08	Multiple Hypothesis Testing In Genomics	21	65
z08	Adaptive False Discovery Rate Control For Heterogeneous Data	7	37
z09	Experiments In Stochastic Computation For High-Dimensional Graphical Models	95	12
z09 z09	Covariance Matrix Selection And Estimation Via Penalised Normal Likelihood Evaluation Of Community-Intervent Ion Trials Via Generalized Linear Mixed	$159 \\ 6$	$19 \\ 17$
203	Models	0	11
z10	Mixture Models With A Prior On The Number Of Components	70	67
z10	The Nested Dirichlet Process	69	36
z10	A Comparative Review Of Variable Selection Techniques For Covariate Dependent Dirichlet Process Mixture Models	9	43

Table 37: Z (outgoing citation) factor hubs - k = 30, $\ell_z = 25000$, $\ell_y = 25000$ (continued)

ID	Title	Cited by	Cites
z11 z11	A Review On Dimension Reduction Sufficient Dimension Reduction Via Inverse Regression: A Minimum Discrepancy Approach	59 179	74 35
z11	Feature Filter For Estimating Central Mean Subspace And Its Sparse Solution	1	53
z12	Modeling Multiple Regimes In Financial Volatility With A Flexible Coefficient Garch(1,1) Model	9	30
z12 z12	Automated Inference And Learning In Modeling Financial Volatility Pseudo-Maximum Likelihood Estimation Of $Arch(\infty)$ Models	$\frac{34}{27}$	$24 \\ 22$
z13	A Tutorial On The Lasso Approach To Sparse Modeling	24	16
z13 z13	Regularized Partial Least Squares With An Application To Nmr Spectroscopy Sparse Partial Least Squares Regression For Simultaneous Dimension Reduction And Variable Selection	$\frac{6}{145}$	$\frac{22}{24}$
z14	Approximate Bayesian Inference For Latent Gaussian Models By Using Integrated Nested Laplace Approximations	812	109
z14	High-Dimensional Bayesian Geostatistics	23 164	5
z14	Space-Time Covariance Functions	164	1'
z15 z15	A Review Of Empirical Likelihood Methods For Time Series A Review On Empirical Likelihood Methods For Regression	18 81	70 63
z15	Empirical Likelihood For A Varying Coefficient Model With Longitudinal Data	133	3
z16	Improving The Correlation Structure Selection Approach For Generalized Estimating Equations And Balanced Longitudinal Data	19	2
z16	Finite Sample Adjustments In Estimating Equations And Covariance Estimators For Intracluster Correlations	21	3
z16	Criterion For The Simultaneous Selection Of A Working Correlation Structure And Either Generalized Estimating Equations Or The Quadratic Inference Function Approach	10	3
z17	Methods For Scalar-On-Function Regression	58	12
z17 z17	A Survey Of Functional Principal Component Analysis Functional Response Models	24 70	$\frac{8}{2}$
z18	An Overview On The Progeny Of The Skew-Normal Family-A Personal Perspective	4	10
z18 z18	A Unified View On Skewed Distributions Arising From Selections The Skew-Normal Distribution And Related Multivariate Families	$106 \\ 255$	3 3
z19	Posterior Inference In Bayesian Quantile Regression With Asymmetric Laplace Likelihood	33	4
z19 z19	Multiple Quantile Modeling Via Reduced-Rank Regression Bayesian Model Selection In Ordinal Quantile Regression	$\begin{array}{c} 1 \\ 6 \end{array}$	$\frac{3}{4}$
z20	Bayesian Approaches To Variable Selection: A Comparative Study From Practical Perspectives	4	7
z20 z20	Prior Distributions For Objective Bayesian Analysis Mixtures Of G Priors For Bayesian Variable Selection	$27 \\ 279$	14 2
z21	A Brief Review Of Approaches To Non-Ignorable Non-Response	4	6
z21 z21	Missing-Data Methods For Generalized Linear Models: A Comparative Review Analysis Of Longitudinal Data With Drop-Out: Objectives, Assumptions And A Proposal	$\begin{array}{c} 148 \\ 40 \end{array}$	6 5
z22	Group Sequential And Adaptive Designs - A Review Of Basic Concepts And	12	7
z22	Points Of Discussion Twenty-Five Years Of Confirmatory Adaptive Designs: Opportunities And Pitfalls	53	11
		91	6
z22	Adaptive Seamless Designs: Selection And Prospective Testing Of Hypotheses	31	0

ID	Title	Cited by	Cites
z23	Fast Stable Restricted Maximum Likelihood And Marginal Likelihood Estimation Of Semiparametric Generalized Linear Models	224	35
z24	Random Matrix Theory In Statistics: A Review	53	148
z24	Estimating Structured High-Dimensional Covariance And Precision Matrices: Optimal Rates And Adaptive Estimation	63	96
z24	Recent Developments In High Dimensional Covariance Estimation And Its Related Issues, A Review	2	54
z25	Bayesian Computation: A Summary Of The Current State, And Samples Backwards And Forwards	20	101
z25	The Hastings Algorithm At Fifty	7	78
z25	A Short History Of Markov Chain Monte Carlo: Subjective Recollections From Incomplete Data	17	68
z26	Nonparametric Inference With Generalized Likelihood Ratio Tests	46	67
z26	Statistical Inference In Partially-Varying-Coefficient Single-Index Model	26	27
z26	Varying Coefficient Regression Models: A Review And New Developments	40	64
z27	Joint Modeling Of Longitudinal And Time-To-Event Data: An Overview	341	36
z27	Missing Data Methods In Longitudinal Studies: A Review	76	79
z27	Joint Modeling Of Longitudinal And Survival Data Via A Common Frailty	22	21
z28	Causal Inference Using Potential Outcomes: Design, Modeling, Decisions	175	32
z28	Instrumental Variables: An Econometrician's Perspective	25	88
z28	Causal Inference: A Missing Data Perspective	21	104
z29	Modified Liu-Type Estimator Based On (Rk) Class Estimator	17	18
z29	A Simulation Study On Some Restricted Ridge Regression Estimators	12	17
z29	Performance Of Kibria's Method For The Heteroscedastic Ridge Regression Model: Some Monte Carlo Evidence	20	24
z30	Piecewise Linear Approximations For Cure Rate Models And Associated Inferential Issues	20	44
z30	Proportional Hazards Under Conway-Maxwell-Poisson Cure Rate Model And Associated Inference	8	31
z30	A Support Vector Machine-Based Cure Rate Model For Interval Censored Data	0	50

Table 37: Z (outgoing citation) factor hubs - k = 30, $\ell_z = 25000$, $\ell_y = 25000$ (continued)

Table 38: Z (outgoing citation) factor hubs - k = 30, $\ell_{\rm z}$ = 50000, $\ell_{\rm y}$ = 50000

ID	Title	Cited by	Cites
z01	Scad-Penalized Regression In Additive Partially Linear Proportional Hazards Models With An Ultra-High-Dimensional Linear Part		37
z01	Scad-Penalized Least Absolute Deviation Regression In High-Dimensional Models	5	29
z01	Regularization Parameter Selections Via Generalized Information Criterion	102	27
z02	Bayesian Statistics In Medicine: A 25 Year Review	23	511
z02	Construction Of Optimal Multi-Level Supersaturated Designs	47	32
z02	Methodological Issues With Adaptation Of Clinical Trial Design	12	41
z03	Are Nonprofit Antipoverty Organizations Located Where They Are Needed? A Spatial Analysis Of The Greater Hartford Region	1	21
z03	Space-Time Interactions In Bayesian Disease Mapping With Recent Tools: Making Things Easier For Practitioners	0	25
z03	Bayesian Shared Spatial-Component Models To Combine And Borrow Strength Across Sparse Disease Surveillance Sources	2	25
z04	Maximum Likelihood Estimation In Semiparametric Regression Models With Censored Data	204	53
z04	Estimation For High-Dimensional Linear Mixed-Effects Models Using L_1 -Penalization	47	24
z04	Shared Frailty Models For Recurrent Events And A Terminal Event	173	22

Table 38: Z (outgoing citation) factor hubs - k = 30, $\ell_z = 50000$, $\ell_y = 50000$ (continued)

ID	Title	Cited by	Cites
z05	An Overview Of Semiparametric Models In Survival Analysis	5	77
z05	Fifty Years Of The Cox Model	1	43
:05	Marginal Screening For High-Dimensional Predictors Of Survival Outcomes	2	56
06	Asymmetric Clusters And Outliers: Mixtures Of Multivariate Contaminated Shifted Asymmetric Laplace Distributions	11	66
06	The Multivariate Leptokurtic-Normal Distribution And Its Application In Model-Based Clustering	25	56
06	A Mixture Of Generalized Hyperbolic Distributions		39
07	Matching Methods For Causal Inference: A Review And A Look Forward	272	66
07	Covariate Balancing Propensity Score	148	3°
07	Balancing Vs Modeling Approaches To Weighting In Practice	13	3
:08	A Review Of Modern Multiple Hypothesis Testing, With Particular Attention To The False Discovery Proportion	40	70
08	Multiple Hypothesis Testing In Genomics	21	6
08	Adaptive False Discovery Rate Control For Heterogeneous Data	7	3
09	Experiments In Stochastic Computation For High-Dimensional Graphical Models	95	1
:09	Covariance Matrix Selection And Estimation Via Penalised Normal Likelihood	159	1
09	Evaluation Of Community-Intervent Ion Trials Via Generalized Linear Mixed Models	6	1
10	Mixture Models With A Prior On The Number Of Components	70	6
10	The Nested Dirichlet Process	69	3
10	A Comparative Review Of Variable Selection Techniques For Covariate Dependent Dirichlet Process Mixture Models	9	4
11	A Review On Dimension Reduction	59	7
11	Sufficient Dimension Reduction Via Inverse Regression: A Minimum Discrepancy Approach		3
11	Feature Filter For Estimating Central Mean Subspace And Its Sparse Solution	1	5
12	Modeling Multiple Regimes In Financial Volatility With A Flexible Coefficient Garch(1,1) Model		3
12	Automated Inference And Learning In Modeling Financial Volatility	34	2
12	Pseudo-Maximum Likelihood Estimation Of $\operatorname{Arch}(\infty)$ Models	27	2
13	A Tutorial On The Lasso Approach To Sparse Modeling	24	1
13	Regularized Partial Least Squares With An Application To Nmr Spectroscopy	6	2
13	Sparse Partial Least Squares Regression For Simultaneous Dimension Reduction And Variable Selection	145	2
:14	Approximate Bayesian Inference For Latent Gaussian Models By Using Integrated Nested Laplace Approximations	812	10
:14	High-Dimensional Bayesian Geostatistics	23	5
14	Space-Time Covariance Functions	164	1
15	A Review Of Empirical Likelihood Methods For Time Series	18	7
15	A Review On Empirical Likelihood Methods For Regression	81	6
15	Empirical Likelihood For A Varying Coefficient Model With Longitudinal Data	133	3
16	Improving The Correlation Structure Selection Approach For Generalized Estimating Equations And Balanced Longitudinal Data	19	2
16	Finite Sample Adjustments In Estimating Equations And Covariance Estimators For Intracluster Correlations	21	93
:16	Criterion For The Simultaneous Selection Of A Working Correlation Structure And Either Generalized Estimating Equations Or The Quadratic Inference Function Approach	10	3
17	Methods For Scalar-On-Function Regression	58	12
17	A Survey Of Functional Principal Component Analysis	24	8
$_{217}$	Functional Response Models	70	2

Table 38: Z (outgoing citation) factor hubs - k = 30, $\ell_z = 50000$, $\ell_y = 50000$ (continued)

ID	Title	Cited by	Cite
z18	An Overview On The Progeny Of The Skew-Normal Family-A Personal Perspective	4	104
z18 z18	A Unified View On Skewed Distributions Arising From Selections The Skew-Normal Distribution And Related Multivariate Families	$106 \\ 255$	3' 3(
z19	Posterior Inference In Bayesian Quantile Regression With Asymmetric Laplace	33	4
z19	Likelihood Multiple Quantile Modeling Via Reduced-Rank Regression	1	3'
z19	Bayesian Model Selection In Ordinal Quantile Regression	6	4
z20	Bayesian Approaches To Variable Selection: A Comparative Study From Practical Perspectives	4	7
z20	Prior Distributions For Objective Bayesian Analysis	27	14
z20	Mixtures Of G Priors For Bayesian Variable Selection	279	2
z21	A Brief Review Of Approaches To Non-Ignorable Non-Response	4	6
z21	Missing-Data Methods For Generalized Linear Models: A Comparative Review	148	6
z21	Analysis Of Longitudinal Data With Drop-Out: Objectives, Assumptions And A Proposal	40	5
z22	Group Sequential And Adaptive Designs - A Review Of Basic Concepts And Points Of Discussion	12	7
z22	Twenty-Five Years Of Confirmatory Adaptive Designs: Opportunities And Pitfalls	53	11
z22	Adaptive Seamless Designs: Selection And Prospective Testing Of Hypotheses	31	6
z23	Semiparametric Regression During 2003-2007	58	21
z23	Twenty Years Of P-Splines	42	10
z23	Fast Stable Restricted Maximum Likelihood And Marginal Likelihood Estimation Of Semiparametric Generalized Linear Models	224	3
z24	Random Matrix Theory In Statistics: A Review	53	14
z24	Estimating Structured High-Dimensional Covariance And Precision Matrices: Optimal Rates And Adaptive Estimation	63	9
z24	Recent Developments In High Dimensional Covariance Estimation And Its Related Issues, A Review	2	5
z25	Bayesian Computation: A Summary Of The Current State, And Samples Backwards And Forwards	20	10
z25	The Hastings Algorithm At Fifty	7	7
z25	A Short History Of Markov Chain Monte Carlo: Subjective Recollections From Incomplete Data	17	6
z26	Nonparametric Inference With Generalized Likelihood Ratio Tests	46	6
z26	Statistical Inference In Partially-Varying-Coefficient Single-Index Model	26	2
z26	Varying Coefficient Regression Models: A Review And New Developments	40	6
z27	Joint Modeling Of Longitudinal And Time-To-Event Data: An Overview	341	3
z27	Missing Data Methods In Longitudinal Studies: A Review	76	7
z27	Joint Modeling Of Longitudinal And Survival Data Via A Common Frailty	22	2
z28	Causal Inference Using Potential Outcomes: Design, Modeling, Decisions	175	3
z28	Instrumental Variables: An Econometrician's Perspective	25	8
z28	Causal Inference: A Missing Data Perspective	21	10
z29	Modified Liu-Type Estimator Based On (Rk) Class Estimator	17	1
z29 z29	A Simulation Study On Some Restricted Ridge Regression Estimators Performance Of Kibria's Method For The Heteroscedastic Ridge Regression Model: Some Monte Carlo Evidence	12 20	1 2
z30	Piecewise Linear Approximations For Cure Rate Models And Associated	20	4
z30	Inferential Issues Proportional Hazards Under Conway-Maxwell-Poisson Cure Rate Model And Associated Inference	8	3

0

Table 39: Z ((outgoing citation)	factor hubs - $k = 30$,	$\ell_{\rm z} = 70000, \ell_{\rm y} = 70000$
-----------------	---------------------	--------------------------	---

Scad-Penalized Regression In Additive Partially Linear Proportional Hazards		
Scad-Penalized Regression In Additive Partially Linear Proportional Hazards Models With An Ultra-High-Dimensional Linear Part		37
Scad-Penalized Least Absolute Deviation Regression In High-Dimensional Models Regularization Parameter Selections Via Generalized Information Criterion	$5 \\ 102$	29 27
Bayesian Statistics In Medicine: A 25 Year Review	23	51
Construction Of Optimal Multi-Level Supersaturated Designs	47	3
Methodological Issues With Adaptation Of Clinical Trial Design	12	4
Are Nonprofit Antipoverty Organizations Located Where They Are Needed? A Spatial Analysis Of The Greater Hartford Region	1	2
Making Things Easier For Practitioners	0	2
Bayesian Shared Spatial-Component Models To Combine And Borrow Strength Across Sparse Disease Surveillance Sources	2	2
Maximum Likelihood Estimation In Semiparametric Regression Models With Censored Data	204	5
Estimation For High-Dimensional Linear Mixed-Effects Models Using L_1 -Penalization	47	2
Shared Frailty Models For Recurrent Events And A Terminal Event	173	2
		7 4
5		4 5
Asymmetric Clusters And Outliers: Mixtures Of Multivariate Contaminated		6
Shifted Asymmetric Laplace Distributions The Multivariate Leptokurtic-Normal Distribution And Its Application In Model-Based Clustering		5
A Mixture Of Generalized Hyperbolic Distributions	60	3
Matching Methods For Causal Inference: A Review And A Look Forward	272	6
Covariate Balancing Propensity Score	148	3
Balancing Vs Modeling Approaches To Weighting In Practice	13	3
The False Discovery Proportion	40	7
1 01 0		$6 \\ 3$
· · · · ·		1 1
Evaluation Of Community-Intervent Ion Trials Via Generalized Linear Mixed Models	6	1
Mixture Models With A Prior On The Number Of Components	70	6
The Nested Dirichlet Process	69 0	3
Dependent Dirichlet Process Mixture Models	9	4
A Review On Dimension Reduction	59	7
Sufficient Dimension Reduction Via Inverse Regression: A Minimum Discrepancy Approach	179	3
Feature Filter For Estimating Central Mean Subspace And Its Sparse Solution	1	5
Modeling Multiple Regimes In Financial Volatility With A Flexible Coefficient $\operatorname{Garch}(1,1)$ Model	9	3
Automated Inference And Learning In Modeling Financial Volatility	34	$2 \\ 2$
	Construction Of Optimal Multi-Level Supersaturated Designs Methodological Issues With Adaptation Of Clinical Trial Design Are Nonprofit Antipoverty Organizations Located Where They Are Needed? A Spatial Analysis Of The Greater Hartford Region Space-Time Interactions In Bayesian Disease Mapping With Recent Tools: Making Things Easier For Practitioners Bayesian Shared Spatial-Component Models To Combine And Borrow Strength Across Sparse Disease Surveillance Sources Maximum Likelihood Estimation In Semiparametric Regression Models With Censored Data Estimation For High-Dimensional Linear Mixed-Effects Models Using L1-Penalization Shared Frailty Models For Recurrent Events And A Terminal Event An Overview Of Semiparametric Models In Survival Analysis Fifty Years Of The Cox Model Marginal Screening For High-Dimensional Predictors Of Survival Outcomes Asymmetric Clusters And Outliers: Mixtures Of Multivariate Contaminated Shifted Asymmetric Laplace Distributions The Multivariate Leptokurtic-Normal Distribution And Its Application In Model-Based Clustering A Mixture Of Generalized Hyperbolic Distributions Matching Methods For Causal Inference: A Review And A Look Forward Covariate Balancing Propensity Score Balancing Vs Modeling Approaches To Weighting In Practice A Review Of Modern Multiple Hypothesis Testing, With Particular Attention To The False Discovery Proportion Multiple Hypothesis Testing In Genomics Adaptive False Discovery Rate Control For Heterogeneous Data Experiments In Stochastic Computation For High-Dimensional Graphical Models Covariance Matrix Selection And Estimation Via Penalised Normal Likelihood Evaluation Of Community-Intervent Ion Trials Via Generalized Linear Mixed Models Mixture Models With A Prior On The Number Of Components The Nested Dirichlet Process A Comparative Review Of Variable Selection Techniques For Covariate Dependent Dirichlet Process Mixture Models A Review On Dimension Reduction Sufficient Dimension Reduction Via Inverse Regression: A Minimum Discrepancy Approach Peature Filtt	Construction Of Optimal Multi-Level Supersaturated Designs 47 Methodological Issues With Adaptation Of Clinical Trial Design 12 Are Nonprofit Antipoverty Organizations Located Where They Are Needed? A 1 Spatial Analysis Of The Greater Hartford Region 0 Making Things Easier For Practitioners 0 Bayesian Shared Spatial-Component Models To Combine And Borrow Strength 2 Across Sparse Disease Surveillance Sources 204 Censored Data 204 Estimation For High-Dimensional Linear Mixed-Effects Models Using 47 Li-Penalization 1 Shared Frailty Models For Recurrent Events And A Terminal Event 173 An Overview Of Semiparametric Models In Survival Analysis 5 Fifty Years Of The Cox Model 1 Marginal Screening For High-Dimensional Predictors Of Survival Outcomes 2 Asymmetric Luplace Distributions 60 Matching Methods For Causal Inference: A Review And A Look Forward 272 Covariate Balancing Propensity Score 148 Balancing Vs Modeling Approaches To Weighting In Practice 13 A Review Of Modern Multiple Hypothesis Testing, With Particular Attention To 40 The False Discovery Proportion

Table 39: Z (outgoing citation) factor hubs - k = 30, $\ell_z = 70000$, $\ell_y = 70000$ (continued)

ID	Title	Cited by	Cites
z13	A Tutorial On The Lasso Approach To Sparse Modeling	24	16
z13	Regularized Partial Least Squares With An Application To Nmr Spectroscopy	6	22
z13	Sparse Partial Least Squares Regression For Simultaneous Dimension Reduction And Variable Selection	145	24
z14	Approximate Bayesian Inference For Latent Gaussian Models By Using Integrated Nested Laplace Approximations	812	109
z14	High-Dimensional Bayesian Geostatistics	23	51
z14	Space-Time Covariance Functions	164	17
z15	A Review Of Empirical Likelihood Methods For Time Series	18	76
z15	A Review On Empirical Likelihood Methods For Regression	81	63
z15	Empirical Likelihood For A Varying Coefficient Model With Longitudinal Data	133	34
z16	Improving The Correlation Structure Selection Approach For Generalized Estimating Equations And Balanced Longitudinal Data	19	29
z16	Finite Sample Adjustments In Estimating Equations And Covariance Estimators For Intracluster Correlations	21	32
z16	Criterion For The Simultaneous Selection Of A Working Correlation Structure And Either Generalized Estimating Equations Or The Quadratic Inference Function Approach	10	34
z17	Methods For Scalar-On-Function Regression	58	124
z17	A Survey Of Functional Principal Component Analysis	24	88
z17	Functional Response Models	70	21
z18	An Overview On The Progeny Of The Skew-Normal Family-A Personal Perspective	4	104
z18	A Unified View On Skewed Distributions Arising From Selections	106	37
z18	The Skew-Normal Distribution And Related Multivariate Families	255	36
z19	Posterior Inference In Bayesian Quantile Regression With Asymmetric Laplace Likelihood	33	49
z19 z19	Multiple Quantile Modeling Via Reduced-Rank Regression Bayesian Model Selection In Ordinal Quantile Regression	$1 \\ 6$	$\begin{array}{c} 37\\ 49 \end{array}$
z20	Bayesian Approaches To Variable Selection: A Comparative Study From Practical Perspectives	4	78
z20	Prior Distributions For Objective Bayesian Analysis	27	141
z20	Mixtures Of G Priors For Bayesian Variable Selection	279	22
z21	A Brief Review Of Approaches To Non-Ignorable Non-Response	4	68
z21	Missing-Data Methods For Generalized Linear Models: A Comparative Review	148	64
z21	Analysis Of Longitudinal Data With Drop-Out: Objectives, Assumptions And A Proposal	40	53
z22	Group Sequential And Adaptive Designs - A Review Of Basic Concepts And Points Of Discussion	12	76
z22	Twenty-Five Years Of Confirmatory Adaptive Designs: Opportunities And Pitfalls	53	113
z22	Adaptive Seamless Designs: Selection And Prospective Testing Of Hypotheses	31	61
z23	Semiparametric Regression During 2003-2007	58	219
z23	Twenty Years Of P-Splines	42	103
z23	Fast Stable Restricted Maximum Likelihood And Marginal Likelihood Estimation Of Semiparametric Generalized Linear Models	224	35
z24	Random Matrix Theory In Statistics: A Review	53	148
z24	Estimating Structured High-Dimensional Covariance And Precision Matrices: Optimal Rates And Adaptive Estimation	63	96
z24	Recent Developments In High Dimensional Covariance Estimation And Its Related Issues, A Review	2	54
z25	Bayesian Computation: A Summary Of The Current State, And Samples Backwards And Forwards	20	101

Table 39: Z (outgoing citation) factor hubs - k = 30, $\ell_z = 70000$, $\ell_y = 70000$ (continued)

ID	Title	Cited by	Cites
z25	The Hastings Algorithm At Fifty	7	78
z25	A Short History Of Markov Chain Monte Carlo: Subjective Recollections From Incomplete Data	17	68
z26	Nonparametric Inference With Generalized Likelihood Ratio Tests	46	67
z26	Statistical Inference In Partially-Varying-Coefficient Single-Index Model	26	27
z26	Varying Coefficient Regression Models: A Review And New Developments	40	64
z27	Joint Modeling Of Longitudinal And Time-To-Event Data: An Overview	341	36
z27	Missing Data Methods In Longitudinal Studies: A Review	76	79
z27	Joint Modeling Of Longitudinal And Survival Data Via A Common Frailty	22	21
z28	Causal Inference Using Potential Outcomes: Design, Modeling, Decisions	175	32
z28	Instrumental Variables: An Econometrician's Perspective	25	88
z28	Causal Inference: A Missing Data Perspective	21	104
z29	Modified Liu-Type Estimator Based On (Rk) Class Estimator	17	18
z29	A Simulation Study On Some Restricted Ridge Regression Estimators	12	17
z29	Performance Of Kibria's Method For The Heteroscedastic Ridge Regression Model: Some Monte Carlo Evidence	20	24
z30	Piecewise Linear Approximations For Cure Rate Models And Associated	20	44
	Inferential Issues		
z30	Proportional Hazards Under Conway-Maxwell-Poisson Cure Rate Model And Associated Inference	8	31
z30	A Support Vector Machine-Based Cure Rate Model For Interval Censored Data	0	50